Providing High and Controllable Performance in Multicore Systems Through Shared Resource Management

Submitted in partial fulfillment of the requirements for the degree of Doctor of Philosophy in Electrical and Computer Engineering

Lavanya Subramanian
B.E., Electronics and Communication, Madras Institute of Technology
M.S., Electrical and Computer Engineering, Carnegie Mellon University

Thesis Committee:

Advisor: Prof. Onur Mutlu Prof. Greg Ganger Prof. James Hoe Dr. Ravi Iyer, Intel

Carnegie Mellon University Pittsburgh, PA

July, 2015

Copyright © 2015 Lavanya Subramanian

In memory of my beloved granddad Rajamony (1917 - 2005) who was so full of life until his last breath

Abstract

Multiple applications executing concurrently on a multicore system interfere with each other at different shared resources such as main memory and shared caches. Such inter-application interference, if uncontrolled, results in high system performance degradation and unpredictable application slowdowns. While previous work has proposed application-aware memory scheduling as a solution to mitigate inter-application interference and improve system performance, previously proposed memory scheduling techniques incur high hardware complexity and unfairly slowdown some applications. Furthermore, previously proposed memory-interference mitigation techniques are not designed to precisely control application performance.

This dissertation seeks to achieve high and controllable performance in multicore systems by mitigating and quantifying the impact of shared resource interference. First, towards mitigating memory interference and achieving high performance, we propose the Blacklisting memory scheduler. We observe that ranking applications individually with a total order based on memory access characteristics, like previous schedulers do, leads to high hardware cost, while also causing unfair application slowdowns. The Blacklisting memory scheduler overcomes these shortcomings based on two key observations. First, we observe that, to mitigate interference, it is sufficient to separate applications into only two groups, one containing applications that are vulnerable to interference and another containing applications that cause interference, instead of ranking individual applications with a total order. Vulnerable-to-interference group is prioritized over the interference-causing group. Second, we show that this grouping can be efficiently performed by simply counting the number of consecutive requests served from each application – an application that has a large number of consecutive requests served is dynamically classified as interference-

causing. The Blacklisting memory scheduler, designed based on these insights, achieves high system performance and fairness, while incurring significantly lower complexity than state-of-the-art application-aware schedulers.

Next, towards quantifying the impact of memory interference and achieving controllable performance in the presence of memory bandwidth interference, we propose the Memory Interference induced Slowdown Estimation (MISE) model. The MISE model estimates application slowdowns due to memory interference based on two observations. First, the performance of a memory-bound application is roughly proportional to the rate at which its memory requests are served, suggesting that request-service-rate can be used as a proxy for performance. Second, when an application's requests are prioritized over all other applications' requests, the application experiences very little interference from other applications. This provides a means for estimating the uninterfered request-service-rate of an application while it is run alongside other applications. Using the above observations, MISE estimates the slowdown of an application as the ratio of its uninterfered and interfered request service rates. We propose simple changes to the above model to estimate the slowdown of non-memory-bound applications. We propose and demonstrate two use cases that can leverage MISE to provide soft performance guarantees and high overall performance/fairness.

Finally, we seek to quantify the impact of shared cache interference on application slowdowns, in addition to memory bandwidth interference. Towards this end, we propose the Application Slowdown Model (ASM). ASM builds on MISE and observes that the performance of an application is strongly correlated with the rate at which the application accesses the shared cache. This is a more general observation than that of MISE and holds for all applications, thereby enabling the estimation of slowdown for any application as the ratio of the uninterfered to the interfered shared cache access rate. This reduces the problem of estimating slowdown to estimating the shared cache access rate of the application had it been run alone on the system. ASM periodically estimates each application's cache-access-rate-alone by minimizing interference at the main memory and quantifying interference at the shared cache. We propose and demonstrate several use cases of ASM that leverage it to provide soft performance guarantees and improve performance and fairness.

Acknowledgments

My educational journey until this point has been fruitful and very memorable, thanks to all the wonderful people who have been a part of my journey. First and foremost, I am grateful to my advisor, Prof. Onur Mutlu, who was willing to take me on as his student despite my lack of background in computer architecture then and give me the mentorship, time and encouragement to build background and grow as a researcher. Onur's emphasis on clarity in thinking, speaking and writing has been a major influence in shaping me. I am also very thankful to Onur for providing me with the resources and freedom to carry out research and for always finding the right opportunities by way of collaborations and internships to further my research.

I would like to thank my committee members, Prof. Greg Ganger, Prof. James Hoe and Dr. Ravi Iyer for their time, effort and inputs in bringing this dissertation to completion. Special thanks to James for his encouragement and feedback even since my early years at Carnegie Mellon University. Thanks to Greg for his incisive insights on various aspects of my work, from his unique perspective as the storage QoS expert on my committee. Thanks to Ravi for his many inputs and insights on QoS and for giving me the opportunity to intern with his spirited and warm group in Intel Labs, Hillsboro.

The SAFARI group has been a great source of critical feedback, ideas and fun. I am incredibly thankful for everything I've learned from this group of smart, enthusiastic and hard-working graduate students over the years. Vivek Seshadri has been a great friend and lab mate. He has been an amazing sounding board for new ideas. Several of the ideas in this thesis have evolved

a lot through numerous discussions with Vivek. Thanks a lot to Yoongu Kim for all his feedback on writing and presentation. Yoongu's high standards for research, presentation and writing are an inspiration. I am thankful to Chris Fallin for his critical feedback on research and for all I learned from him during the many times we worked together on TAing, course work, quals. Thanks a lot to Samira Khan for the many discussions on research and life, in general. Donghyuk Lee's DRAM expertise and drive to keep learning are admirable. Kevin Chang's methodical approach to research and problem solving have been very useful in many of the projects we have worked together on. Thanks to Rachata Ausavarungnirun for his helpful nature. Many thanks to visiting researchers Hui Wang, Hiroyuki Usui and interns Harsha Rastogi, Arnab Ghosh for working with me on different research projects. Thanks to Gennady Pekhimenko for being a great cube mate. His work ethic and discipline are admirable. Thanks to Justin Meza, Hongyi Xin, Nandita Vijayakumar, Yang Li, Yixin Luo, Kevin Hsieh and Amirali Bouramand for the many discussions and dinners.

Besides members of the SAFARI group, several graduate students have been a great source of advice and encouragement at several points. Thanks to Siddharth Garg for getting me inducted into the workings of graduate school and the sound advice, when I was still learning the ropes as a first year graduate student. Thanks to Michael Papamichael for all the inputs, advice and discussions over the years at Carnegie Mellon University. Michael's genuine passion for research and his ability to explain concepts so clearly are inspiring. Thanks to Karthik Lakshmanan for the many discussions and inputs during my early years. Thanks to Anagha Kulkarni for her encouragement and the many discussions we have had about graduate school and life in general when at MSR, Redmond. Thanks to Michelle Goodstein for her company and her perspectives on life. Many thanks to Elaine Lawrence, Samantha Goldstein, Karen Lindenfelser, Nathan Snizaski, Marilyn Patete, Debbie Scappatura and Olivia Vadnais for helping me navigate through administrative aspects. Thanks also to the CMU shuttle and escort drivers who have safely ferried me home several late nights.

I enjoyed my internships at Intel Labs, Hillsboro and Microsoft Research, Redmond. Thanks to Li Zhao for being a very hands-on and involved mentor during my internship at Intel Labs.

Li was always available to brainstorm and discuss. Thanks to Trishul Chilimbi, Sriram Sankar and Kushagra Vaid for being great mentors during my internship at MSR. Thanks to Thomas Moscibroda for the weekly brainstorming sessions when I was at MSR. Many thanks to Gabriel Loh for his mentorship. I would like to thank National Science Foundation (NSF), Semiconductor Research Corporation (SRC), Gigascale Systems Research Center (GSRC) and Intel for generously supporting my research over the years and Carnegie Mellon University for supporting me with the John and Claire Bertucci fellowship

I am very thankful to all my teachers from school and professors from undergrad for instilling in me a basic sense of curiosity and an urge to learn. Special thanks to Ms. Jennifer, Ms. Nargis, Ms. Bhuvaneswari, Prof. Mala John and Prof. Kannan. Thanks also to several seniors from my undergraduate institution who served as role models and a source of inspiration. I am grateful to Dr. Sasikanth Avancha from Intel for mentoring me on my undergraduate project and my manager at SanDisk, Radhakrishnan Nair, for his support when applying to graduate school.

Graduate school is a long and intense journey, with many highs and lows. I am very thankful for the support systems I had through grad school, in terms of friends, room mates and family. Thanks to Anusha Venkatramani, Ashwati Krishnan, Aishwarya Sukumar, Lavanya Iyer, Swati Sarraf and Manali Bhutiyani for being great and very understanding room mates and friends. Thanks to Abhay Ramachandra, Aditi Pandya, Arun Kannawadi, Arvind Muralimohan, Athula Balachandran, Bhavana Dalvi, Divya Hariharan, Divya Sharma, Janani Mukundan, Madhumitha Ramesh, Mahesh Joshi, Natasha Kholgade, Niranjini Rajagopal, Ramkumar Krishnan, Siddharth Komini Babu, Siddharth Gopal, Suchita Ramachandran, Swaminathan Ramesh, Varoon Shankar for their companionship through different points of grad school. Thanks to Aishwarya R, Anusha Radhakrishnan, Ramya Guptha, Gayatri Singaravelu, Mukund Kalyanaraman, Sudharsan Seshadri and Arunachalam Annamalai for their friendship and support from afar.

My family has been a big source of support, encouragement and comfort all through my journey. Thanks to my mother, Bhuvaneswari and my father, Subramanian for instilling in me the value of education. My mother, a math teacher, inculcated in me an interest in math from a young age and has been a big source of encouragement. My father's work ethic has been an inspiration. My grand parents have been extremely supportive of all my endeavors, right from a very young age and I am grateful to them for all the warmth, support and care over the years. My grand father Rajamony's enthusiasm until his very last breath was infectious. My grand mother Jambakam's appreciation of and strong belief in the need for a solid education, despite her not having had access to it is admirable. I am also very grateful to my paternal grand mother Visalakshi for her encouragement - she, for some reason, thought I was going to be an engineer since I was ten years old. I wish she had seen me finish my PhD.

My uncle, Kumar, has been a great source of encouragement, knowledge and fun. He introduced me to science through fun experiments at home. He introduced me to the wonderful world of books and libraries from a very young age. He has had an immense role in shaping me during my formative years. My sister, Lakshmi, has been a pillar of support. Through school and undergrad, she was always willing and eager to get me any books and resources I needed. She has been extremely supportive and involved in all my major academic/career decisions. My parents-in-law and sister-in-law, Devi have been a big source of encouragement over the past couple of years.

Finally, Kaushik Vaidyanathan has been a rock solid pair of dependable shoulders, over the past several years as my best friend and more recently, my husband. Right from pushing me to apply to grad school to listening to my long rants during times of self doubt to putting up with my erratic schedules to what not, his support has been immense and has made this whole journey possible and that much more fun and enjoyable. I will not even attempt to say thank you for that will trivialize all that he has done for me.

Contents

1	Intr	roduction 1				
	1.1	Problem	1			
	1.2	Our Solutions	3			
		1.2.1 The Blacklisting Memory Scheduler	3			
		1.2.2 The Memory Interference induced Slowdown Estimation (MISE) Model	4			
		1.2.3 The Application Slowdown Model (ASM)	5			
	1.3	Thesis Statement	5			
	1.4	Contributions	6			
	1.5	Dissertation Outline	7			
2	Bacl	kground and Related Prior Work	8			
	2.1	DRAM Main Memory Organization	8			
	2.2	Related Work on Memory Scheduling	10			
	2.3	Related Complementary Memory Scheduling Proposals	11			
	2.4	Other Related Work on Memory Interference Mitigation	12			
	2.5	Related Work on DRAM Optimizations to Improve Performance	13			
	2.6	Related Work on Shared Cache Capacity Management	14			

	2.7	Related	Work on Coordinated Cache and Memory Management	15
	2.8	Related	d Work on Cache and Memory QoS	15
	2.9	Related	l Work on Storage QoS	16
	2.10	Related	l Work on Interconnect QoS	17
	2.11	Related	Work on Online Slowdown Estimation	18
3	Mitig	gating N	Memory Bandwidth Interference Towards Achieving High Performance	20
	3.1	Key Ol	oservations	22
	3.2	Mecha	nism	26
		3.2.1	The Blacklisting Mechanism	26
		3.2.2	Blacklist-Based Memory Scheduling	27
	3.3	Implen	nentation	27
		3.3.1	Storage Cost	28
		3.3.2	Logic Cost	28
	3.4	Method	dology	29
		3.4.1	System Configuration	29
		3.4.2	Workloads	29
		3.4.3	Metrics	30
		3.4.4	RTL Synthesis Methodology	30
		3.4.5	Mechanism Parameters	31
	3.5	Evalua	tion	31
		3.5.1	Analysis of Individual Workloads	33
		252	Hardwara Complayity	24

		3.5.3	Trade-offs Between Performance, Fairness and Complexity	35
		3.5.4	Understanding the Benefits of BLISS	37
		3.5.5	Average Request Latency	38
		3.5.6	Impact of Clearing the Blacklist Asynchronously	40
		3.5.7	Comparison with TCM's Clustering Mechanism	40
		3.5.8	Evaluation of Row Hit Based Blacklisting	41
		3.5.9	Comparison with Criticality-Aware Scheduling	42
		3.5.10	Effect of Workload Memory Intensity and Row-buffer Locality	43
		3.5.11	Sensitivity to System Parameters	45
		3.5.12	Sensitivity to Algorithm Parameters	48
		3.5.13	Interleaving and Scheduling Interaction	49
	3.6	Summa	ary	52
4	Qua	ntifying	Application Slowdowns Due to Main Memory Interference	53
	4.1	The M	ISE Model	54
		4.1.1	Memory-bound Application	54
		4.1.2	Non-memory-bound Application	57
	4.2	Implen	nentation	58
		4.2.1	Memory Scheduling Algorithm	58
		4.2.1 4.2.2	Memory Scheduling Algorithm	
				59
		4.2.2	Computing shared-request-service-rate (SRSR)	59 60

	4.3	Methodology .										62
	4.4	Comparison to S	TFM									63
	4.5	Sensitivity to Alg	gorithm Parameters .									66
	4.6	Summary										67
5	App	lications of the M	IISE Model									68
	5.1	MISE-QoS: Prov	riding Soft QoS Guara	antees								68
		5.1.1 Mechani	sm Description									69
		5.1.2 MISE-Q	oS with Multiple AoIs	s								70
		5.1.3 Evaluation	on with Single AoI									70
		5.1.4 Case Stu	dy: Two AoIs									75
	5.2	MISE-Fair: Mini	mizing Maximum Slo	owdown								77
		5.2.1 Mechani	sm									77
		5.2.2 Interaction	on with the OS									78
		5.2.3 Evaluation	on									79
	5.3	Summary										82
6	Oua	ntifying Annlicat	ion Slowdowns Due t	o Roth Sha	red C	ache I	nterf	eren	ല വ	ad S	hare	ha
U		n Memory Interf		o Doin Sha	icu Ca	aciic i	iici i		cc ai	iu 5	1141	83
	6.1	•	Application Slowdow	n Model (A	SM)							
	0.1											
		6.1.1 Observat	ion: Access rate as a j	proxy for pe	erform	ance						84
		6.1.2 Challeng	e: Accurately Estimat	ting CAR _{alor}	ne · ·							87
		6.1.3 ASM vs.	Prior Work									88
	6.2	Implementing AS	SM									88

		6.2.1	Measuring CAR_{shared}
		6.2.2	Estimating CAR_{alone}
		6.2.3	Accounting for Memory Queueing
		6.2.4	Sampling the Auxiliary Tag Store
		6.2.5	Hardware Cost
	6.3	Metho	dology
	6.4	Evalua	tion of the Model
		6.4.1	Slowdown Estimation Accuracy
		6.4.2	Distribution of Slowdown Estimation Error
		6.4.3	Impact of Prefetching
		6.4.4	Sensitivity to System Parameters
		6.4.5	Sensitivity to Algorithm Parameters
	6.5	Summ	ary
7	App	lication	s of ASM 102
	7.1	ASM (Cache Partitioning (ASM-Cache)
			Mechanism
		7.1.2	Evaluation
	7.2	ASM I	Memory Bandwidth Partitioning
		7.2.1	Mechanism
		7.2.2	Evaluation
		7.2.3	Combining ASM-Cache and ASM-Mem
	7.2		
	7.3	Provid	ing Soft Slowdown Guarantees

	7.4	Fair Pr	icing in Cloud Systems
	7.5	Migrat	ion and Admission Control
	7.6	Summ	ary
8	Con	clusions	s and Future Directions 112
	8.1	Conclu	asions
	8.2	Future	Research Directions
		8.2.1	Leveraging Slowdown Estimates for Cluster Management
		8.2.2	Performance Guarantees in Heterogeneous Systems
		8.2.3	Integration of Memory Interference Mitigation Techniques
		8.2.4	Resource Management for Multithreaded Applications
		8.2.5	Coordinated Management of Main Memory and Storage
		8.2.6	Comprehensive Slowdown Estimation

List of Tables

3.1	Configuration of the simulated system	29
3.2	Clearing the blacklist asynchronously	40
3.3	Performance sensitivity to threshold and interval	48
3.4	Unfairness sensitivity to threshold and interval	48
4.1	Configuration of the simulated system	62
4.2	Average error for each benchmark (in %)	66
4.3	Sensitivity of average error to epoch and interval lengths	67
5.1	Workload mixes	71
5.2	Effectiveness of MISE-QoS	71
5.3	Effectiveness of STFM-QoS	75
6.1	Quantities measured by ASM for each application to estimate CAR_{alone}	90
6.2	Configuration of the simulated system	93
6.3	Sensitivity to epoch and quantum lengths	101

List of Figures

1.1	leslie3d's slowdown compared to when run alone	2
2.1	DRAM main memory organization	9
3.1	Performance vs. fairness vs. simplicity	21
3.2	Request service distribution over time with TCM and Grouping schedulers	23
3.3	Performance and fairness of Grouping vs. TCM	24
3.4	System performance and fairness of BLISS compared to previous schedulers	32
3.5	Pareto plot of system performance and fairness	32
3.6	System performance and fairness for all workloads	34
3.7	Critical path: BLISS vs. previous schedulers	35
3.8	Area: BLISS vs. previous schedulers	35
3.9	Performance, fairness and simplicity trade-offs	36
3.10	Distribution of streak lengths	37
3.11	The Average Request Latency Metric	39
3.12	Comparison with TCM's clustering mechanism	41
3.13	Comparison with FRFCFS-Cap combined with blacklisting	42
3.14	Comparison with criticality-aware scheduling	43

3.15	Sensitivity to workload memory intensity	44
3.16	Sensitivity to row-buffer locality	45
3.17	Sensitivity to number of cores	46
3.18	Sensitivity to number of channels	46
3.19	Sensitivity to cache size	47
3.20	Performance and fairness with a shared cache	47
3.21	Scheduling and cache block interleaving	50
3.22	Scheduling and sub-row interleaving	51
4.1	Request service rate vs. performance	55
4.2	Comparison of our MISE model with STFM for representative memory-bound	
	applications	65
4.3	Comparison of our MISE model with STFM for representative non-memory-bound	
	applications	65
5.1	AoI performance: MISE-QoS vs. AlwaysPrioritize	72
5.2	Average system performance and fairness across 300 workloads of different mem-	
	ory intensities	73
5.3	Average system performance using MISE and STFM's slowdown estimation mod-	
	els (across 300 workloads)	75
5.4	Meeting a target bound for two applications	76
5.5	Fairness with different core counts	79
5.6	Fairness for 16-core workloads	80
5.7	Harmonic speedup with different core counts	81

6.1	Impact of shared cache interference on application slowdowns
6.2	Cache access rate vs. performance
6.3	Slowdown estimation accuracy with no sampling
6.4	Slowdown estimation accuracy with sampling
6.5	Error distribution
6.6	Prefetching impact
6.7	Sensitivity to core count
6.8	Sensitivity to cache capacity
6.9	Sensitivity to ATS size
7.1	ASM-Cache: Fairness and performance
7.2	ASM-Mem: Fairness and performance
7.3	Combining ASM-Cache and ASM-Mem
7.4	ASM-OoS: Slowdowns and performance

Chapter 1

Introduction

1.1 Problem

Applications executing concurrently on a multicore chip contend with each other to access shared resources such as main memory and shared caches. The main memory has limited bandwidth, driven by constraints on pin counts. If the available shared cache capacity and memory bandwidth are not managed well, different applications can harmfully interfere with each other, resulting in significant degradation in both system performance and individual application performance. Furthermore, the slowdown experienced by an application due to inter-application interference at these shared resources depends on the other concurrently running applications and the available memory bandwidth and shared cache capacity. Hence, different applications experience different and unpredictable slowdowns.

Figure 1.1 shows leslie3d, an application from the SPEC CPU 2006 suite when it is run with two different applications, gcc and mcf, on a simulated two-core system where the cores share a main memory channel. As can be seen, leslie3d and mcf slow down significantly due to shared resource interference (gcc does not slow down since it is largely compute-bound and does not access the main memory much). Furthermore, leslie3d slows down by 1.9x when it is run with

gcc, an application that rarely accesses the main memory. However, leslie3d slows down by 5.4x when it is run with mcf, which frequently accesses the main memory. This is one representative example demonstrating that an application experiences different slowdowns when run with applications that have different shared resource access characteristics. We observe this behavior across a variety of applications, as also observed by previous works [82, 86, 87, 89], resulting in high and unpredictable applications slowdowns.

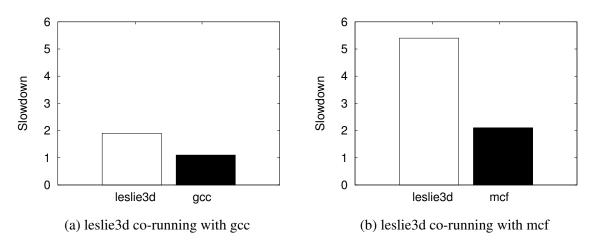


Figure 1.1: leslie3d's slowdown compared to when run alone

Inter-application interference and the resultant high application slowdowns are a major problem in most multicore systems, where multiple applications share resources. Furthermore, the unpredictable nature of the slowdowns is particularly undesirable in several scenarios where some applications are critical and need to meet requirements on their performance. For instance, in a data center/virtualized environment where multiple applications, each potentially from a different user, are consolidated on the same machine, it is common for each user to require a certain guaranteed performance for their application. Another example is in mobile systems where interactive and non-interactive jobs share resources and the interactive jobs need to meet deadlines/frame rate requirements. Our main research objective is to mitigate and quantify shared resource interference, towards the end of achieving high and controllable application performance, through simple and implementable slowdown estimation and shared resource management techniques.

1.2 Our Solutions

1.2.1 The Blacklisting Memory Scheduler

Towards achieving our goal of high system performance and fairness, we propose the Blacklisting memory scheduler, a simple memory scheduler design that is able to achieve high performance and fairness at low cost by mitigating interference at the main memory. Although the problem of memory interference mitigation has been much explored, with memory request scheduling being the prevalent solution direction, we observe that previously proposed memory schedulers are both complex and unfair. The main source of this complexity and unfairness is the notion of ranking applications individually, with a total rank order, based on applications' memory access characteristics. Computing and enforcing ranks incurs high hardware complexity, both in terms of logic and storage overhead. As a result, the critical path latency and chip area of ranking-based application-aware memory schedulers is significantly higher compared to application-unaware schedulers. For example, Thread Cluster Memory Scheduler (TCM) [61], a state-of-the-art application-aware scheduler is 8x slower and 1.8x larger than a commonly-employed application-unaware scheduler, FRFCFS [97]. Furthermore, when a total order based ranking is employed, applications that are at the bottom of the ranking stack get heavily deprioritized and unfairly slowed down. This greatly degrades system fairness.

In order to overcome these shortcomings of previous ranking-based schedulers, we propose the Blacklisting memory scheduler (BLISS) [108, 109] based on two new observations. First, in contrast to forming a total rank order of all applications (as done in prior works), we find that, to mitigate interference, it is sufficient to i) separate applications into *only two* groups, one group containing applications that are vulnerable to interference and another containing applications that cause interference, and ii) prioritize the requests of the *vulnerable-to-interference* group over the requests of the *interference-causing* group. Second, we observe that applications can be efficiently classified as either *vulnerable-to-interference* or *interference-causing* by simply counting the num-

ber of consecutive requests served from an application in a short time interval.

BLISS achieves better system performance and fairness than the best-performing previous schedulers, while incurring significantly low complexity. However, BLISS does not tackle the problem of unpredictable application slowdowns.

1.2.2 The Memory Interference induced Slowdown Estimation (MISE) Model

Towards tackling the problem of unpredictable application slowdowns, we first propose to estimate/quantify and control application slowdowns in the presence of interference at the main memory. First, we estimate application slowdowns using the Memory Interference induced Slowdown Estimation (MISE) model [111]. The MISE model accurately estimates application slowdowns based on two key observations. First, the performance of a memory-bound application is roughly proportional to the rate at which its memory requests are served. This observation suggests that we can use request-service-rate as a proxy for performance, for memory-bound applications. As a result, slowdown of such an application can be computed as the ratio of the request-service-rate when the application is run alone on a system to that when it is run alongside other interfering applications. Second, the alone-request-service-rate of an application can be estimated by giving the application's requests the highest priority in accessing memory. Giving an application's requests the highest priority in accessing memory results in very little interference from other applications' requests. As a result, most of the application's requests are served as though the application has all the memory bandwidth for itself, allowing the system to gather a good estimate for the alone-request-service-rate of the application. We adapt these observations and extend the model to estimate slowdowns of applications that are not bound at memory too.

Accurate slowdown estimates from the MISE model can enable several mechanisms to achieve both high and controllable performance. We build two such mechanisms on top of our proposed model to demonstrate its effectiveness.

1.2.3 The Application Slowdown Model (ASM)

The MISE model estimates slowdowns due to interference at the main memory. However, it does not take into account interference at the shared caches and assumes caches are private. The Application Slowdown Model (ASM) [110] estimates slowdowns due to both shared cache and main memory interference. ASM does so by exploiting the observation that the performance of each application is roughly proportional to the rate at which it accesses the shared cache. This observation builds on MISE's observation on correlation between memory request service rate and performance. However, it is more general and applies to all applications, unlike MISE's observation that applies only to memory-bound applications. ASM estimates alone-cache-access-rate in two steps. First, ASM minimizes interference for an application at the main memory by giving the application's requests the highest priority at the memory controller, similar to MISE. Doing so also enables ASM to get an accurate estimate of the average cache miss service time of the application had it been run alone (to be used in the next step). Second, ASM quantifies the effect of interference at the shared cache by using an auxiliary tag store to determine the number of shared cache misses that would have been hits if the application did not share the cache with other applications (contention misses). This aggregate contention miss count is used along with the average miss service time (from the previous step) to estimate the actual time it would have taken to serve the application's requests had it been run alone.

We present and evaluate several mechanisms that can leverage ASM's slowdown estimates towards achieving different goals such as high performance, fairness, bounded application slowdowns and fair billing, thereby demonstrating the model's effectiveness.

1.3 Thesis Statement

High and controllable performance can be achieved in multicore systems through simple and implementable mechanisms to mitigate and quantify shared resource interference.

1.4 Contributions

This dissertation makes the following major contributions:

- This dissertation makes the observation that it is not necessary to rank individual applications with a total rank order, like most previous ranking-based application-aware memory schedulers do, in order to mitigate interference between applications. This observation enables the design of the Blacklisting memory scheduler, a low-complexity memory scheduling technique that is able to achieve high performance and fairness, by simply categorizing applications as interference-causing or vulnerable.
- This dissertation makes the observation that an application's performance is roughly proportional to the rate at which requests are generated to/served at a shared resource. This observation can serve as a general principle enabling the estimation of progress/slowdowns at different shared resources.
- This dissertation presents the Memory Interference induced Slowdown Estimation (MISE) model that accurately estimates application slowdowns in the presence of memory interference as the ratio of uninterfered to interfered request service rates, based on the correlation between request service rate and performance.
- This dissertation presents the Application Slowdown Model (ASM) that accurately estimates application slowdowns due to both shared cache and main memory interference, by minimizing interference at the main memory and quantifying interference at the shared cache.
- This dissertation builds several resource management mechanisms on top of MISE and ASM
 that leverage their slowdown estimates to provide high performance, fairness and bounded
 slowdowns, demonstrating MISE/ASM's effectiveness in estimating slowdowns.

1.5 Dissertation Outline

This dissertation is organized into eight chapters. Chapter 2 presents background on memory system organization and discusses related prior work on shared resource management and providing Quality of Service (QoS). Chapter 3 presents the design of the Blacklisting memory scheduler (BLISS) and evaluates it against state-of-the-art memory request schedulers. Chapter 4 presents the Memory Interference induced Slowdown Estimation (MISE) model and its evaluation against previous slowdown estimation techniques. Chapter 5 presents memory bandwidth management schemes that leverage the MISE model to provide bounded application slowdowns and fairness. Chapter 6 presents the Application Slowdown Model (ASM) and compares it against previous schemes that estimate slowdown due to both shared cache and main memory interference. Chapter 7 presents several use cases that leverage slowdown estimates from ASM to provide high performance, fairness and bounded slowdowns. Finally, Chapter 8 presents conclusions and future research directions that are enabled by this dissertation.

Chapter 2

Background and Related Prior Work

The problem of shared resource interference has been a significant deterrent to achieving high and controllable system performance. Not surprisingly, several previous works have attempted to mitigate interference at both the shared caches and main memory, with the goal of improving system performance. However, few previous works have tackled the problem of unpredictable application slowdowns in the presence of shared resource interference.

In this chapter, we will first provide a brief background on DRAM main memory organization and discuss previous proposals in different related areas, namely memory interference mitigation, DRAM optimizations to improve system performance, shared cache capacity management, Quality of Service (QoS) and slowdown estimation.

2.1 DRAM Main Memory Organization

The DRAM main memory system is organized as channels, ranks and banks hierarchically as shown in Figure 2.1. Channels are independent and can operate completely in parallel. Each channel consists of ranks (typically 1 - 4) that share the command and data bus of the channel.

A rank consists of multiple banks. The banks can operate in parallel. However, all banks within

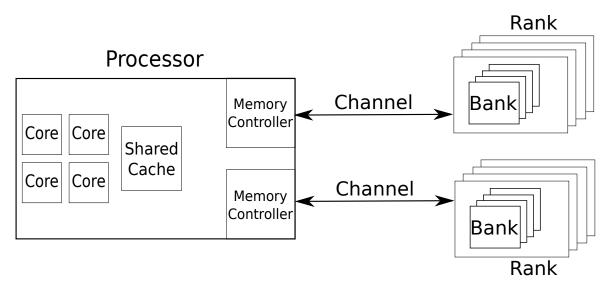


Figure 2.1: DRAM main memory organization

a channel share the command and data bus of the channel. Each bank, in turn, is organized as an array of rows and columns. On a data access, the entire row containing the data is brought into an internal structure called the row-buffer. Therefore, a subsequent access to the same row can be served in the row-buffer itself and need not access the array. This is called a row hit. On an access to a different row though, the array needs to be accessed. Such an access is called a row miss. A row hit is served $\sim 2x$ faster than a row miss [47]. Please refer to [62, 70, 66] for more detail on DRAM operation.

Commonly employed memory controllers employ a memory scheduling policy called First Ready First Come First Served (FRFCFS) [129, 97] that leverages the row buffer by prioritizing row hits over row misses/conflicts. Older requests are then prioritized over newer requests. FRFCFS aims to maximize DRAM throughput by prioritizing row hits. However, it unfairly prioritizes requests of applications that generate a large number of requests to the same row (high-row-buffer-locality) and access memory frequently (high-memory-intensity) [82, 86].

2.2 Related Work on Memory Scheduling

Much prior work has focused on mitigating this unfairness and inter-application interference at the main memory, with the goals of improving system performance and fairness, of which a predominant solution direction is memory request scheduling. Several previous works [86, 87, 83, 60, 61, 41, 34] have proposed application-aware memory scheduling techniques that take into account the memory access characteristics of applications and schedule requests appropriately in order to mitigate inter-application interference and improve system performance and fairness.

Mutlu and Moscibroda propose PARBS [87], an application-aware memory scheduler that batches the oldest requests from applications and prioritizes the batched requests, with the goals of preventing starvation and improving fairness. Within each batch, PARBS ranks individual applications based on the number of outstanding requests from the application and, using this total rank order, prioritizes requests of applications that have low-memory-intensity to improve system throughput. Kim et al. [60] observe that applications that receive low memory service tend to experience interference from applications that receive high memory service. Based on this observation, they propose ATLAS, an application-aware memory scheduler that ranks individual applications based on the amount of long-term memory service each application receives and prioritizes applications that receive low memory service, with the goal of improving overall system throughput.

Another recently proposed memory scheduling technique, Thread cluster memory scheduling (TCM) [61] ranks individual applications by memory intensity such that low-memory-intensity applications are prioritized over high-memory-intensity applications (to improve system throughput). Kim et al. [61] also observed that ranking all applications based on memory intensity and prioritizing low-memory-intensity applications could slow down the deprioritized high-memory-intensity applications significantly and unfairly. This is because when all applications are ranked by memory service, applications with high memory intensities are ranked lower, as they inherently tend to have high memory service, as compared to other applications. With the goal of mitigat-

ing this unfairness, TCM clusters applications into low- and high-memory-intensity clusters. In the low-memory-intensity cluster, applications are ranked by memory- intensity, whereas, in the high-memory-intensity cluster, applications' ranks are shuffled randomly to provide fairness. Both clusters employ a total rank order among applications at any given time.

More recently, Ghose et al. [34] propose a memory scheduler that aims to prioritize *critical* memory requests that stall the instruction window for long lengths of time. The scheduler predicts the criticality of a load instruction based on how long it has stalled the instruction window in the past (using the instruction address (PC)) and prioritizes requests from load instructions that have large total and maximum stall times measured over a period of time. Although this scheduler is not application-aware, we compare to it as it is the most recent scheduler that aims to maximize performance by mitigating memory interference.

All these state-of-the-art schedulers incur significant hardware complexity and cost to rank applications based on their memory access characteristics and prioritize requests based on this ranking. This results in significant increase in critical path latency and area, as we discuss in Chapter 3.

2.3 Related Complementary Memory Scheduling Proposals

Parallel Application Memory Scheduling (PAMS) [28] tackles the problem of mitigating interference between different threads of a multithreaded application, while Staged Memory Scheduling (SMS) [10] attempts to mitigate interference between the CPU and GPU in CPU-GPU systems. Principles from our work can be employed in both of these contexts to identify and deprioritize interference-causing threads, thereby mitigating interference experienced by vulnerable threads/applications. Complexity effective memory access scheduling [124] attempts to achieve the performance of FRFCFS using a First Come First Served scheduler in GPU systems, by preventing row-buffer locality from being destroyed when data is transmitted over the on-chip network. This proposal is complementary to our proposals and can be combined with our techniques that prevent threads from hogging the row-buffer and banks. Ipek et al. [41] propose a memory

controller design that employs machine learning techniques (reinforcement learning) to maximize DRAM throughput. While such a policy could learn applications' memory access characteristics over time and appropriately optimize its scheduling policy to improve performance, implementing machine learning techniques in the memory controller hardware could increase complexity.

Several previous works have tackled the problem of scheduling write back requests to memory. Stuecheli et al. [107] and Lee et al. [64] propose to schedule write backs such that requests to the same row are scheduled together to exploit row-buffer locality. Seshadri et al. [100] exploit their proposed dirty-block index structure to identify dirty cache blocks from the same row, enabling a simpler implementation of row-locality-aware write back. Zhao et al. [126] propose request scheduling mechanisms to tackle the problem of heavy write traffic in persistent memory systems. Our techniques can be combined with these different write handling mechanisms to achieve better fairness and performance.

Previous works have also tackled the problem of memory management and request scheduling in the presence of prefetch requests. Lee et al. [63] propose to dynamically prioritize/deprioritize prefetch requests based on prefetcher accuracy. Lee et al. [65] also propose to schedule requests accordingly to take advantage of the memory-level parallelism in the system, in the presence of prefetch requests. Ebrahimi et al. [26] propose to incorporate prefetcher awareness, based on monitoring prefetcher accuracy, into previously proposed fair memory schedulers such as PARBS. These mechanisms can be combined with our proposals such as BLISS and the memory bandwidth allocation policies we build on top of MISE and ASM, to incorporate prefetch-awareness.

2.4 Other Related Work on Memory Interference Mitigation

While memory scheduling is a major solution direction towards mitigating interference, previous works have also explored other approaches such as address interleaving [53], memory bank/channel partitioning [84, 50, 71, 122, 57], source throttling [27, 113, 13, 20, 91, 90, 55] and thread scheduling [128, 112, 21, 118] to mitigate interference.

Subrow Interleaving: Kaseridis et al. [53] propose minimalist open page, a data mapping policy that interleaves data at the granularity of a sub-row across channels and banks such that applications with high row-buffer locality are prevented from hogging the row buffer, while still preserving some amount of row-buffer-locality.

Memory Channel/Bank Partitioning: Previous works [84, 50, 71, 122, 57] propose techniques to mitigate inter-application interference by partitioning channels/banks among applications such that the data of interfering applications are mapped to different channels/banks.

Source Throttling: Source throttling techniques (e.g., [27, 113, 13, 20, 91, 90, 55, 11]) propose to throttle the memory request injection rates of interference-causing applications at the processor core itself rather than regulating an application's access behavior at the memory, unlike memory scheduling, partitioning or interleaving. Other previous work by Ebrahimi et al. [26] proposes to tune shared resource management policies such as FST [27] to be aware of prefetch requests.

OS Thread Scheduling: Previous works [128, 112, 118] propose to mitigate shared resource contention by co-scheduling threads that interact well and interfere less at the shared resources. Such a solution relies on the presence of enough threads with such symbiotic properties. Other techniques [21] propose to map applications to cores to mitigate memory interference.

Our proposals to mitigate memory interference, with the goals of providing high performance and fairness, can be combined with these solution approaches in a synergistic manner to achieve better mitigation and consequently, higher performance and fairness.

2.5 Related Work on DRAM Optimizations to Improve Performance

Several prior works have proposed optimizations to DRAM (internals) to enable more parallelism within DRAM, thereby improving performance. Kim et al. [62] propose techniques to enable access to multiple DRAM sub-arrays in parallel, thereby overlapping the latencies of these paral-

lel accesses. Lee et al. in [66] observe that long bitlines contribute to high access latencies and propose to split bitlines into two shorter segments (using an isolation transistor), enabling faster access to one of the shorter segments. More recently, Lee at al. [67] propose to relax DRAM timing constraints in order to optimize for performance in the common case. Multiple previous works [127, 7, 8] have proposed to partition a DRAM rank, enabling parallel access to these partitioned ranks. These techniques are complementary to memory interference mitigation techniques and can be combined with them to achieve high performance benefits.

2.6 Related Work on Shared Cache Capacity Management

The management of shared cache capacity among multiple contending applications is a much explored area. A large body of previous research has focused on improving the shared cache replacement policy [38, 46, 56, 99]. These proposals use different techniques to predict which cache blocks would have high reuse and try to retain such blocks in the cache. Furthermore, some of these proposals also attempt to retain at least part of the working set in the cache when an application's working set is much larger than the cache size. A number of cache insertion policies have also been studied by previous proposals [51, 101, 94, 121, 45]. These policies use information such as the memory region of an accessed address, instruction pointer to predict the reuse behavior of a missed cache block and insert blocks with higher reuse closer to the most recently used position such that these blocks are not evicted immediately. Other previous works [95, 9, 106, 19, 43, 59] propose to partition the cache between applications such that applications that have better utility for the cache are allocated more cache space. While these previous proposals aim to improve system performance, they are not designed with the objective of providing controllable performance.

2.7 Related Work on Coordinated Cache and Memory Management

While several previous works have proposed techniques to manage the shared cache capacity and main memory bandwidth independently, there have been few previous works that have coordinated the management of these resources. Bitirgen et al. [14] propose a coordinated resource management scheme that employs machine learning, specifically, an artificial neural network, to predict each application's performance for different possible resource allocations. Resources are then allocated appropriately to different applications such that a global system performance metric is optimized. More recently, Wang et al. [119] employ a market-dynamics-inspired mechanism to coordinate allocation decisions across resources. We take a different and more general approach and propose a model that accurately estimates application slowdowns. Our model can be used as an effective substrate to build coordinated resource allocation policies that leverage our slowdown estimates to achieve different goals such as high performance, fairness and controllable performance.

2.8 Related Work on Cache and Memory QoS

Several prior works have attempted to provide QoS guarantees in shared memory multicore systems. Previous works have proposed techniques to estimate applications' sensitivity to interference/propensity to cause interference by profiling applications offline (e.g., [77, 31, 29, 30]). However, in several scenarios, such offline profiling of applications might not be feasible or accurate. For instance, in a cloud service, where any user can run a job using the available resources in a pay-as-you-go manner, profiling every application offline to gain a priori application knowledge can be prohibitive. In other cases, where the resource usage of an application is heavily input set dependent, the profile may not be representative. Mars et al. [123] also attempt to estimate

applications' sensitivity to/propensity to cause interference online. However, they assume that applications run by themselves at different points in time, allowing for such profiling, which might not necessarily be true for all applications and systems. Our techniques, on the other hand, strive to control and bound application slowdowns without relying on any offline profiling and are therefore more generally applicable to different systems and scenarios.

Iyer et al. [39, 43, 44], Guo et al. [37] propose mechanisms to provide guarantees on shared cache space, memory bandwidth or IPC for different applications. Kasture and Sanchez [54] propose to partition shared caches with the goal of reducing the tail latency of latency critical workloads. Nesbit et al. [89] propose a mechanism to enforce a memory bandwidth allocation policy – partition the available memory bandwidth across concurrently running applications based on a given bandwidth allocation. Most of these policies aim to provide guarantees on resource allocation. Our goal, on the other hand, is to provide soft guarantees on application slowdowns.

2.9 Related Work on Storage QoS

A large body of previous work has tackled the challenge of providing QoS in the presence of contention between different applications for storage bandwidth. Several systems employ bandwidth-based throttling (e.g., [16, 18, 120, 52]) to ensure that some applications do not hog storage bandwidth, at the cost of degrading other applications' performance. One such system, YFQ [16] controls the proportions of bandwidth different applications receive by assigning priority. Other systems such as SLEDS [18] and Zygaria [120] employ a leaky bucket type model that controls the bandwidth of each workload, while provisioning for some burstiness.

Other systems employ deadline-based throttling (e.g., [81, 102, 74]) that attempts to provide latency guarantees for each request. RT-FS [81] uses the notion of slack to provide more resources to other applications. Cello [102] deals with two kinds of requests, ones that need to meet real-time latency requirements and others that do not need to meet such requirements. Cello tries to balance the needs of these two kinds of requests. Facade [74] tailors its latency guarantees depending on

an application's demand in terms of number of requests. More recent work such as Argon [116] takes into account that the system could be oversubscribed and determines feasibility of meeting utilization requirements and then seeks to provide guarantees in terms of utilization.

While all these previous works are effective in providing different kinds of QoS at the storage, they do not take into account main memory bandwidth and shared cache capacity contention, which is the focus of our work.

2.10 Related Work on Interconnect QoS

Several previous works have tackled the problem of achieving QoS in the context of both off-chip and on-chip networks. Fair queueing [24] emulates round-robin service order among different flows. Virtual clock [125] provides a deadline-based scheme that effectively time-division multiplexes slots among different flows. While these approaches are rate-based, other previous works are frame-based. Time is divided into epochs or frames and different flows reserve slots within a frame. Some examples of frame-based policies are rotated combined queueing [58] and globally synchronized frames [68]. Other previous work [105] proposes simple bandwidth allocation schemes that reduce the complexity of allocation in the intermediate router nodes.

Grot et al. [36] propose the preemptive virtual clock mechanism that enables reclamation of idle resources, without adding significant buffer overhead. This mechanism preempts low-priority requests in order to provide better QoS to higher priority requests. Grot et al. also propose Kilo-NOC [35], an NoC architecture designed to be scalable to large systems. This proposal reduces the amount of hardware changes required at every node, achieving low router complexity. Das et al. in [22] propose to employ stall time criticality information to distinguish between and prioritize different applications' packets at routers. Das et al. also propose Aergia [23] to further distinguish between packets of the same application, based on slack.

Our work on cache and memory QoS can be combined with these previous works on intercon-

nect QoS to achieve comprehensive and effective QoS at the system level.

2.11 Related Work on Online Slowdown Estimation

Eyerman and Eeckhout [33] and Cazorla et al. [17] propose mechanisms to determine an application's slowdown while it is running alongside other applications on an SMT processor. Luque et al. [76] estimate application slowdowns in the presence of shared cache interference. Both these studies assume a fixed latency for accessing main memory, and hence do not take into account interference at the main memory.

While a large body of previous work has focused on main memory and shared cache interference reduction techniques, few previous works have proposed techniques to estimate application slowdowns in the presence of main memory and cache interference.

Li et al [69] propose a scheme to estimate the impact of memory stall times on performance, for different applications, in the context of hybrid memory system with DRAM and phase change memory (PCM). The goal of this work is to leverage this performance estimation scheme to map pages appropriately to DRAM and PCM with the goal of improving performance. Hence, this scheme does not focus much on very accurate performance estimation.

Stall Time Fair Memory Scheduling (STFM) [86] is one previous work that attempts to estimate each application's slowdown induced by memory interference, with the goal of improving fairness by prioritizing the most slowed down application. STFM estimates an application's slowdown as the ratio of its memory stall time when it is run alone versus when it is concurrently run alongside other applications.

Fairness via Source Throttling (FST) [27] and Per-thread cycle accounting (PTCA) [25] estimate application slowdowns due to both shared cache capacity and main memory bandwidth interference. They compute slowdown as the ratio of alone and shared execution times and estimate alone execution time by determining the number of cycles by which each request is delayed.

Both FST and PTCA use a mechanism similar to STFM to quantify interference at the main memory. To quantify interference at the shared cache, both mechanisms determine which accesses of an application miss in the shared cache but would have been hits had the application been run alone on the system (contention misses), and compute the number of additional cycles taken to serve each contention miss. The main difference between FST and PTCA is in the mechanism they use to identify a contention miss. FST uses a pollution filter for each application that tracks the blocks of the application that were evicted by other applications. Any access that misses in the cache and hits in the pollution filter is considered a contention miss. On the other hand, PTCA uses an auxiliary tag store for each application that tracks the state of the cache had the application been running alone on the system. PTCA classifies any access that misses in the cache and hits in the auxiliary tag store as a contention miss.

The challenge in all these approaches is in determining the alone stall time or execution time of an application *while* the application is actually running alongside other applications. STFM, FST and PTCA attempt to address this challenge by counting the number of cycles by which each individual request that stalls execution impacts execution time. This is fundamentally difficult and results in high inaccuracies in slowdown estimation, as we will describe in more detail in Chapters 4 and 6.

Chapter 3

Mitigating Memory Bandwidth Interference Towards Achieving High Performance

The prevalent solution direction to tackle the problem of memory bandwidth interference is application-aware memory request scheduling, as we describe in Chapter 2. State-of-the-art application-aware memory schedulers attempt to achieve two main goals - high system performance and high fairness. However, previous schedulers have two major shortcomings. First, these schedulers increase hardware complexity in order to achieve high system performance and fairness. Specifically, most of these schedulers rank individual applications with a total order, based on their memory access characteristics (e.g., [87, 83, 60, 61]). Scheduling requests based on a total rank order incurs high hardware complexity, slowing down the memory scheduler significantly. For instance, the critical path latency for TCM increases by 8x (area increases by 1.8x) compared to an application-unaware FRFCFS scheduler, as we demonstrate in Section 3.5.2. Such high critical path delays in the scheduler directly increase the time it takes to schedule a request, potentially making the memory controller latency a bottleneck. Second, a total-order ranking is unfair to applications at the bottom of the ranking stack. Even shuffling the ranks periodically (like TCM does) does not fully mitigate the unfairness and slowdowns experienced by an application when it is at the bottom of the ranking stack, as we describe in more detail in Section 3.1.

Figure 3.1 compares four major previous schedulers using a three-dimensional plot with performance, fairness and simplicity on three different axes.¹ On the fairness axis, we plot the negative of maximum slowdown, and on the simplicity axis, we plot the negative of critical path latency. Hence, the ideal scheduler would have high performance, fairness and simplicity, as indicated by the black triangle. As can be seen, previous ranking-based schedulers, PARBS, ATLAS and TCM, increase complexity significantly, compared to the currently employed FRFCFS scheduler, in order to achieve high performance and/or fairness.

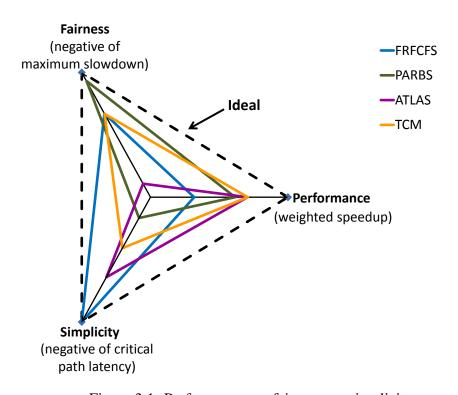


Figure 3.1: Performance vs. fairness vs. simplicity

Our goal, in this work, is to design a new memory scheduler that does not suffer from these shortcomings: one that achieves high system performance and fairness *while* incurring low hardware cost and complexity. To this end, we seek to overcome these shortcomings by exploring an alternative means to protecting vulnerable applications from interference and propose the *Black-listing memory scheduler (BLISS)*.

¹Results across 80 simulated workloads on a 24-core, 4-channel system. Section 3.4 describes our methodology and metrics.

3.1 Key Observations

We build our Blacklisting memory scheduler (BLISS) based on two key observations.

Observation 1. Separating applications into only two groups (interference-causing and vulnerable-to-interference), without ranking individual applications using a total order, is sufficient to mitigate inter-application interference. This leads to higher performance, fairness and lower complexity, all at the same time.

We observe that applications that are vulnerable to interference can be protected from interference-causing applications by simply separating them into two groups, one containing interference-causing applications and another containing vulnerable-to-interference applications, rather than ranking individual applications with a total order as many state-of-the-art schedulers do. To motivate this, we contrast TCM [61], which clusters applications into two groups and employs a total rank order within each cluster, with a simple scheduling mechanism (*Grouping*) that simply groups applications only into two groups, based on memory intensity (as TCM does), and prioritizes the low-intensity group *without* employing ranking in each group. *Grouping* uses the FRFCFS policy within each group. Figure 3.2 shows the number of requests served during a 100,000 cycle period at intervals of 1,000 cycles, for three representative applications, astar, hmmer and lbm from the SPEC CPU2006 benchmark suite [6], using these two schedulers.² These three applications are executed with other applications in a simulated 24-core 4-channel system.³

Figure 3.2 shows that TCM has high variance in the number of requests served across time, with very few requests being served during several intervals and many requests being served during a few intervals. This behavior is seen in most applications in the high-memory-intensity cluster since TCM ranks individual applications with a total order. This ranking causes some high-memory-intensity applications' requests to be prioritized over *other* high-memory-intensity applications'

²All these three applications are in the high-memory-intensity group. We found very similar behavior in all other such applications we examined.

³See Section 3.4 for our methodology.

requests, at any point in time, resulting in high interference. Although TCM periodically shuffles this total-order ranking, we observe that an application benefits from ranking *only* during those periods when it is ranked very high. These very highly ranked periods correspond to the spikes in the number of requests served (for TCM) in Figure 3.2 for that application. During the other periods of time when an application is ranked lower (i.e., most of the *shuffling intervals*), only a small number of its requests are served, resulting in very slow progress. Therefore, most high-memory-intensity applications experience high slowdowns due to the total-order ranking employed by TCM.

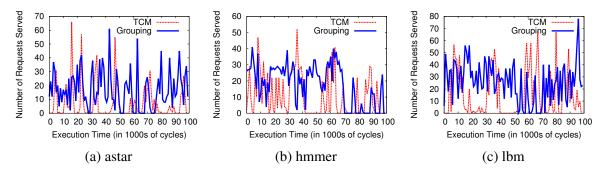


Figure 3.2: Request service distribution over time with TCM and Grouping schedulers

On the other hand, when applications are separated into only two groups based on memory intensity and no per-application ranking is employed within a group, some interference exists among applications within each group (due to the application-unaware FRFCFS scheduling in each group). In the high-memory-intensity group, this interference contributes to the few low-request-service periods seen for *Grouping* in Figure 3.2. However, the request service behavior of *Grouping* is less spiky than that of TCM, resulting in lower memory stall times and a more steady and overall higher progress rate for high-memory-intensity applications, as compared to when applications are ranked in a total order. In the low-memory-intensity group, there is not much of a difference between TCM and *Grouping*, since applications anyway have low memory intensities and hence, do not cause significant interference to each other. Therefore, *Grouping* results in higher system performance and significantly higher fairness than TCM, as shown in Figure 3.3 (across 80 24-core workloads on a simulated 4-channel system).

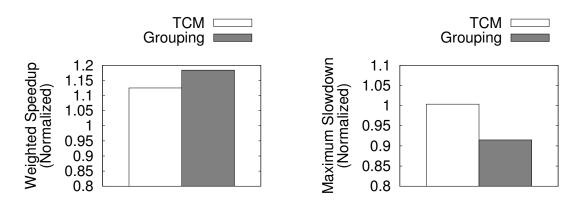


Figure 3.3: Performance and fairness of Grouping vs. TCM

Grouping applications into two groups also requires much lower hardware overhead than ranking-based schedulers that incur high overhead for computing and enforcing a total rank order for all applications. Therefore, grouping can not only achieve better system performance and fairness than ranking, but it also can do so while incurring lower hardware cost. However, classifying applications into two groups at coarse time granularities, on the order of a few million cycles, like TCM's clustering mechanism does (and like what we have evaluated in Figure 3.3), can still cause unfair application slowdowns. This is because applications in one group would be deprioritized for a long time interval, which is especially dangerous if application behavior changes during the interval. Our second observation, which we describe next, minimizes such unfairness and at the same time reduces the complexity of grouping even further.

Observation 2. Applications can be classified into interference-causing and vulnerable-to-interference groups by monitoring the number of consecutive requests served from each application at the memory controller. This leads to higher fairness and lower complexity, at the same time, than grouping schemes that rely on coarse-grained memory intensity measurement.

Previous work actually attempted to perform grouping, along with ranking, to mitigate interference. Specifically, TCM [61] ranks applications by memory intensity and classifies applications that make up a certain fraction of the total memory bandwidth usage into a *group* called the *low-memory-intensity cluster* and the remaining applications into a second group called the *high-memory-intensity cluster*. While employing such a grouping scheme, without ranking individual

applications, reduces hardware complexity and unfairness compared to a total order based ranking scheme (as we show in Figure 3.3), it i) can still cause unfair slowdowns due to classifying applications into groups at coarse time granularities, which is especially dangerous if application behavior changes during an interval, and ii) incurs additional hardware overhead and scheduling latency to compute and rank applications by long-term memory intensity and total memory bandwidth usage.

We propose to perform application grouping using a significantly simpler, novel scheme: simply by counting the number of requests served from each application in a short time interval. Applications that have a large number (i.e., above a threshold value) of consecutive requests served are classified as interference-causing (this classification is periodically reset). The rationale behind this scheme is that when an application has a large number of consecutive requests served within a short time period, which is typical of applications with high memory intensity or high row-buffer locality, it delays other applications' requests, thereby stalling their progress. Hence, identifying and essentially blacklisting such interference-causing applications by placing them in a separate group and deprioritizing requests of this blacklisted group can prevent such applications from hogging the memory bandwidth. As a result, the interference experienced by vulnerable applications is mitigated. The blacklisting classification is cleared periodically, at short time intervals (on the order of 1000s of cycles) in order not to deprioritize an application for too long of a time period to cause unfairness or starvation. Such clearing and re-evaluation of application classification at short time intervals significantly reduces unfair application slowdowns (as we quantitatively show in Section 3.5.7), while reducing complexity compared to tracking per-application metrics such as memory intensity.

Summary of Key Observations. In summary, we make two key novel observations that lead to our design in Section 3.2. First, separating applications into only two groups can lead to a less complex and more fair and higher performance scheduler. Second, the two application groups can be formed seamlessly by monitoring the number of consecutive requests served from an application and deprioritizing the ones that have too many requests served in a short time interval.

3.2 Mechanism

The design of our Blacklisting scheduler (BLISS) is based on the two key observations described in the previous section. The basic idea behind BLISS is to observe the number of consecutive requests served from an application over a short time interval and blacklist applications that have a relatively large number of consecutive requests served. The blacklisted (interference-causing) and non-blacklisted (vulnerable-to-interference) applications are thus separated into two different groups. The memory scheduler then prioritizes the non-blacklisted group over the blacklisted group. The two main components of BLISS are i) the blacklisting mechanism and ii) the memory scheduling mechanism that schedules requests based on the blacklisting mechanism. We describe each in turn.

3.2.1 The Blacklisting Mechanism

The blacklisting mechanism needs to keep track of three quantities: 1) the application (i.e., hardware context) ID of the last scheduled request $(Application ID)^4$, 2) the number of requests served from an application (#Requests Served), and 3) the blacklist status of each application.

When the memory controller is about to issue a request, it compares the application ID of the request with the *Application ID* of the *last scheduled request*.

- If the application IDs of the two requests are the same, the #Requests Served counter is incremented.
- If the application IDs of the two requests are not the same, the #Requests Served counter is reset to zero and the Application ID register is updated with the application ID of the request that is being issued.

⁴An application here denotes a hardware context. There can be as many applications executing actively as there are hardware contexts. Multiple hardware contexts belonging to the same application are considered separate applications by our mechanism, but our mechanism can be extended to deal with such multithreaded applications.

If the #Requests Served exceeds a Blacklisting Threshold (4 in most of our evaluations):

- The application with ID *Application ID* is blacklisted (classified as interference-causing).
- The #Requests Served counter is reset to zero.

The blacklist information is cleared periodically after every *Clearing Interval* (set to 10000 cycles in our major evaluations).

3.2.2 Blacklist-Based Memory Scheduling

Once the blacklist information is computed, it is used to determine the scheduling priority of a request. Memory requests are prioritized in the following order:

- 1. Non-blacklisted applications' requests
- 2. Row-buffer hit requests
- 3. Older requests

Prioritizing requests of non-blacklisted applications over requests of blacklisted applications mitigates interference. Row-buffer hits are then prioritized to optimize DRAM bandwidth utilization. Finally, older requests are prioritized over younger requests for forward progress.

3.3 Implementation

The Blacklisting memory scheduler requires additional storage (flip flops) and logic over an FR-FCFS scheduler to 1) perform blacklisting and 2) prioritize non-blacklisted applications' requests. We analyze the storage and logic cost of it.

3.3.1 Storage Cost

In order to perform blacklisting, the memory scheduler needs the following storage components:

- one register to store Application ID (5 bits for 24 applications)
- one counter for #Requests Served (8 bits is more than sufficient for the values of request count threshold N that we observe achieves high performance and fairness.)
- one register to store the *Blacklisting Threshold* that determines when an application should be blacklisted
- a blacklist bit vector to indicate the blacklist status of each application (one bit for each hardware context) (24 bits for 24 applications)

In order to prioritize non-blacklisted applications' requests, the memory controller needs to store the application ID (hardware context ID) of each request so it can determine the blacklist status of the application and appropriately schedule the request.

3.3.2 Logic Cost

The memory scheduler requires comparison logic to

- determine when an application's #Requests Served exceeds the Blacklisting Threshold and set the bit corresponding to the application in the Blacklist bit vector.
- prioritize non-blacklisted applications' requests.

We provide a detailed quantitative evaluation of the hardware area cost and logic latency of implementing BLISS and previously proposed memory schedulers, in Section 3.5.2.

3.4 Methodology

3.4.1 System Configuration

We model the DRAM memory system using a cycle-level in-house DDR3-SDRAM simulator. The simulator was validated against Micron's behavioral Verilog model [80] and DRAMSim2 [98]. This DDR3 simulator is integrated with a cycle-level in-house simulator that models out-of-order execution cores, driven by a Pin [73] tool at the frontend, Each core has a private cache of 512 KB size. We present most of our results on a system with the DRAM main memory as the only shared resource in order to isolate the effects of memory bandwidth interference on application performance. We also present results with shared caches in Section 3.5.11. Table 6.2 provides more details of our simulated system. We perform most of our studies on a system with 24 cores and 4 channels. We provide a sensitivity analysis for a wide range of core and channel counts, in Section 3.5.11. Each channel has one rank and each rank has eight banks. We stripe data across channels and banks at the granularity of a row.

Processor	16-64 cores, 5.3GHz, 3-wide issue, 8 MSHRs, 128-entry instruction window	
Last-level cache	64B cache-line, 16-way associative, 512KB private cache-slice per core	
Memory controller	128-entry read/write request queue per controller	
Memory	Timing: DDR3-1066 (8-8-8) [79] Organization: 1-8 channels, 1 rank-per-channel, 8 banks-per-rank, 8 KB row-buffer	

Table 3.1: Configuration of the simulated system

3.4.2 Workloads

We perform our main studies using 24-core multiprogrammed workloads made of applications from the SPEC CPU2006 suite [6], TPC-C, Matlab and the NAS parallel benchmark suite [5].⁵ We classify a benchmark as memory-intensive if it has a Misses Per Kilo Instruction (MPKI) greater

⁵Each benchmark is single threaded.

than 5 and memory-non-intensive otherwise. We construct four categories of workloads (with 20 workloads in each category), with 25, 50, 75 and 100 percent of memory-intensive applications. This makes up a total of 80 workloads with a range of memory intensities, constructed using random combinations of benchmarks, modeling a cloud computing like scenario where workloads of various types are consolidated on the same node to improve efficiency. We also evaluate 16-, 32- and 64- core workloads, with different memory intensities, created using a similar methodology as described above for the 24-core workloads. We simulate each workload for 100 million representative cycles, as done by previous studies in memory scheduling [87, 60, 61].

3.4.3 Metrics

We quantitatively compare BLISS with previous memory schedulers in terms of system performance, fairness and complexity. We use the weighted speedup [22, 32, 104] metric to measure system performance. We use the maximum slowdown metric [22, 60, 61, 115] to measure unfairness. We report the harmonic speedup metric [75] as another measure of system performance. The harmonic speedup metric also serves as a measure of balance between system performance and fairness [75]. We report area in $micrometer^2$ (um^2) and scheduler critical path latency in nanoseconds (ns) as measures of complexity.

3.4.4 RTL Synthesis Methodology

In order to obtain timing/area results for BLISS and previous schedulers, we implement them in Register Transfer Level (RTL), using Verilog. We synthesize the RTL implementations with a commercial 32 nm standard cell library, using the Design Compiler tool from Synopsys.

3.4.5 Mechanism Parameters

For BLISS, we use a value of four for *Blacklisting Threshold*, and a value of 10000 cycles for *Clearing Interval*. These values provide a good balance between performance and fairness, as we observe from our sensitivity studies in Section 3.5.12. For the other schedulers, we tuned their parameters to achieve high performance and fairness on our system configurations and workloads. We use a *Marking-Cap* of 5 for PARBS, cap of 4 for FRFCFS-Cap, *HistoryWeight* of 0.875 for ATLAS, *ClusterThresh* of 0.2 and *ShuffleInterval* of 1000 cycles for TCM.

3.5 Evaluation

We compare BLISS with five previously proposed memory schedulers, FRFCFS, FRFCFS with a cap (FRFCFS-Cap) [86], PARBS, ATLAS and TCM. FRFCFS-Cap is a modified version of FRFCFS that caps the number of consecutive row-buffer hitting requests that can be served from an application [86]. Figure 3.4 shows the average system performance (weighted speedup and harmonic speedup) and unfairness (maximum slowdown) across all our workloads. Figure 3.5 shows a pareto plot of weighted speedup and maximum slowdown. We draw three major observations. First, BLISS achieves 5% better weighted speedup, 25% lower maximum slowdown and 19% better harmonic speedup than the best performing previous scheduler (in terms of weighted speedup), TCM, while reducing the critical path and area by 79% and 43% respectively (as we will show in Section 3.5.2). Therefore, we conclude that BLISS achieves both high system performance and fairness, at low hardware cost and complexity.

Second, BLISS significantly outperforms all these five previous schedulers in terms of system performance, however, it has 10% higher unfairness than PARBS, the previous scheduler with the least unfairness. PARBS creates request batches containing the oldest requests from each application. Older batches are prioritized over newer batches. However, within each batch, individual applications' requests are ranked and prioritized based on memory intensity. PARBS aims to pre-

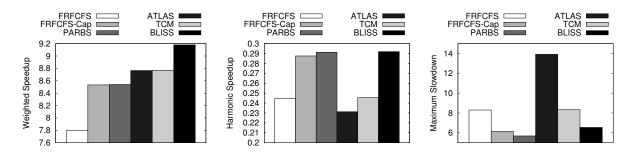


Figure 3.4: System performance and fairness of BLISS compared to previous schedulers

serve fairness by batching older requests, while still employing ranking within a batch to prioritize low-memory-intensity applications. We observe that the batching aspect of PARBS is quite effective in mitigating unfairness, although it increases complexity. This unfairness reduction also contributes to the high harmonic speedup of PARBS. However, batching restricts the amount of request reordering that can be achieved through ranking. Hence, low-memory-intensity applications that would benefit from prioritization via aggressive request reordering have lower performance. As a result, PARBS has 8% lower weighted speedup than BLISS. Furthermore, PARBS has a 6.5x longer critical path and ~2x greater area than BLISS, as we will show in Section 3.5.2. Therefore, we conclude that BLISS achieves better system performance than PARBS, at much lower hardware cost, while slightly trading off fairness.

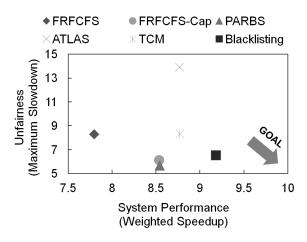


Figure 3.5: Pareto plot of system performance and fairness

Third, BLISS has 4% higher unfairness than FRFCFS-Cap, but it also 8% higher performance than FRFCFS-Cap. FRFCFS-Cap has higher fairness than BLISS since it restricts the length of

only the ongoing row hit streak, whereas blacklisting an application can deprioritize the application for a longer time, until the next clearing interval. As a result, FRFCFS-Cap slows down high-row-buffer-locality applications to a lower degree than BLISS. However, restricting only the on-going streak rather than blacklisting an interfering application for a longer time causes more interference to other applications, degrading system performance compared to BLISS. Furthermore, FRFCFS-Cap is unable to mitigate interference due to applications with high memory intensity yet low-row-buffer-locality, whereas BLISS is effective in mitigating interference due to such applications as well. Hence, we conclude that BLISS achieves higher performance (weighted speedup) than FRFCFS-Cap, while slightly trading off fairness.

3.5.1 Analysis of Individual Workloads

In this section, we analyze the performance and fairness for individual workloads, when employing different schedulers. Figure 3.6 shows the performance and fairness normalized to the baseline FRFCFS scheduler for all our 80 workloads, for BLISS and previous schedulers, in the form of S-curves [101]. The workloads are sorted based on the performance improvement of BLISS. We draw three major observations. First, BLISS achieves the best performance among all previous schedulers for most of our workloads. For a few workloads, ATLAS achieves higher performance, by virtue of always prioritizing applications that receive low memory service. However, always prioritizing applications that receive low memory service can unfairly slow down applications with high memory intensities, thereby degrading fairness significantly (as shown in the maximum slow-down plot, Figure 3.6 bottom). Second, BLISS achieves significantly higher fairness than ATLAS and TCM, the best-performing previous schedulers, while also achieving higher performance than them and approaches the fairness of the fairest previous schedulers, PARBS and FRFCFS-Cap. As described in the analysis of average performance and fairness results above, PARBS, by virtue of request batching and FRFCFS-Cap, by virtue of restricting only the current row hit streak achieve higher fairness (lower maximum slowdown) than BLISS for a number of workloads. However,

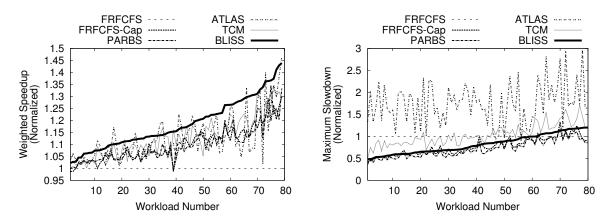


Figure 3.6: System performance and fairness for all workloads

these schedulers achieve higher fairness at the cost of lower system performance, as shown in Figure 3.6. Third, for some workloads with very high memory intensities, the default FRFCFS scheduler achieves the best fairness. This is because memory bandwidth becomes a very scarce resource when the memory intensity of a workload is very high. Hence, prioritizing row hits utilizes memory bandwidth efficiently for such workloads, thereby resulting in higher fairness. Based on these observations, we conclude that BLISS achieves the best performance and a good trade-off between fairness and performance for most of the workloads we examine.

3.5.2 Hardware Complexity

Figures 3.7 and 3.8 show the critical path latency and area of five previous schedulers and BLISS for a 24-core system for every memory channel. We draw two major conclusions. First, previously proposed ranking-based schedulers, PARBS/ATLAS/TCM, greatly increase the critical path latency and area of the memory scheduler: by 11x/5.3x/8.1x and 2.4x/1.7x/1.8x respectively, compared to FRFCFS and FRFCFS-Cap, whereas BLISS increases latency and area by only 1.7x and 3.2% over FRFCFS/FRFCFS-Cap.⁶ Second, PARBS, ATLAS and TCM cannot meet the stringent worst-case timing requirements posed by the DDR3 and DDR4 standards [48, 49]. In the case where every request is a row-buffer hit, the memory controller would have to schedule a request

⁶The area numbers are for the lowest value of critical path latency that the scheduler is able to meet.

every read-to-read cycle time (t_{CCD}), the minimum value of which is 4 cycles for both DDR3 and DDR4. TCM and ATLAS can meet this worst-case timing only until DDR3-800 (read-to-read cycle time of 10 ns) and DDR3-1333 (read-to-read cycle time of 6 ns) respectively, whereas BLISS can meet the worst-case timing all the way down to the highest released frequency for DDR4, DDR4-3200 (read-to-read time of 2.5 ns). Hence, the high critical path latency of PARBS, ATLAS and TCM is a serious impediment to their adoption in today's and future memory interfaces. Techniques like pipelining could potentially be employed to reduce the critical path latency of these previous schedulers. However, the additional flops required for pipelining would increase area, power and design effort significantly. Therefore, we conclude that BLISS, with its greatly lower complexity and cost as well as higher system performance and competitive or better fairness, is a more effective alternative to state-of-the-art application-aware memory schedulers.

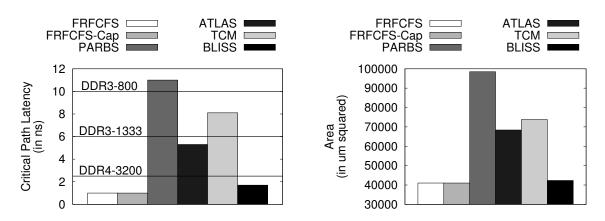


Figure 3.7: Critical path: BLISS vs. previous Figure 3.8: Area: BLISS vs. previous schedulers ulers

3.5.3 Trade-offs Between Performance, Fairness and Complexity

In the previous sections, we studied the performance, fairness and complexity of different schedulers individually. In this section, we will analyze the trade-offs between these metrics for different schedulers. Figure 3.9 shows a three-dimensional radar plot with performance, fairness and simplicity on three different axes. On the fairness axis, we plot the negative of the maximum slow-down numbers, and on the simplicity axis, we plot the negative of the critical path latency numbers.

Hence, the ideal scheduler would have high performance, fairness and simplicity, as indicated by the encompassing, dashed black triangle.

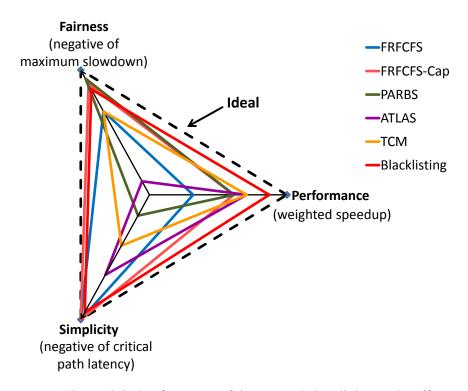


Figure 3.9: Performance, fairness and simplicity trade-offs

We draw three major conclusions about the different schedulers we study. First, application-unaware schedulers, such as FRFCFS and FRFCFS-Cap, are simple. However, they have low performance and/or fairness. This is because, as described in our performance analysis above, FRFCFS allows long streaks of row hits from one application to cause interference to other applications. FRFCFS-Cap attempts to tackle this problem by restricting the length of the current row hit streak. While such a scheme improves fairness, it still does not improve performance significantly. Second, application-aware schedulers, such as PARBS, ATLAS and TCM, improve performance or fairness by ranking based on applications' memory access characteristics. However, they do so at the cost of increasing complexity (reducing simplicity) significantly, since they employ a full ordered ranking across all applications. Third, BLISS, achieves high performance and fairness, while keeping the design simple, thereby approaching the ideal scheduler design (i.e., leading to a triangle that is closer to the ideal triangle). This is because BLISS requires only simple hard-

ware changes to the memory controller to blacklist applications that have long streaks of requests served, which effectively mitigates interference. Therefore, we conclude that BLISS achieves the best trade-off between performance, fairness and simplicity.

3.5.4 Understanding the Benefits of BLISS

We present the distribution of the number of consecutive requests served (streaks) from individual applications to better understand why BLISS effectively mitigates interference. Figure 3.10 shows the distribution of requests served across different streak lengths ranging from 1 to 16 for FRFCFS, PARBS, TCM and BLISS for *six representative applications from the same 24-core workload.*⁷ The figure captions indicate the memory intensity, in misses per kilo instruction (MPKI) and rowbuffer hit rate (RBH) of each application when it is run alone.

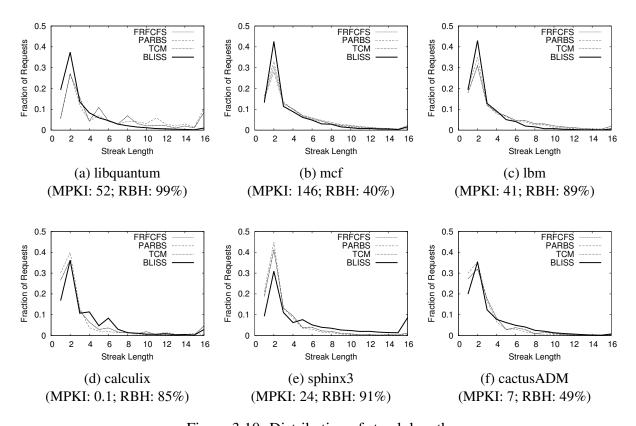


Figure 3.10: Distribution of streak lengths

⁷A value of 16 captures streak lengths 16 and above.

Figures 3.10a, 3.10b and 3.10c show the streak length distributions of applications that have a tendency to cause interference (*libquantum*, *mcf* and *lbm*). All these applications have high memory intensity and/or high row-buffer locality. Figures 3.10d, 3.10e and 3.10f show applications that are vulnerable to interference (*calculix*, *cactusADM* and *sphinx3*). These applications have lower memory intensities and row-buffer localities, compared to the interference-causing applications. We observe that BLISS shifts the distribution of streak lengths towards the left for the interference-causing applications, while it shifts the streak length distribution to the right for the interference-prone applications. Hence, BLISS breaks long streaks of consecutive requests for interference-causing applications, while enabling longer streaks for vulnerable applications. This enables such vulnerable applications to make faster progress, thereby resulting in better system performance and fairness. We have observed similar results for most of our workloads.

3.5.5 Average Request Latency

In this section, we evaluate the average memory request latency (from when a request is generated until when it is served) metric and seek to understand its correlation with performance and fairness. Figure 3.11 presents the average memory request latency (from when the request is generated until when it is served) for the five previously proposed memory schedulers and BLISS. Two major observations are in order. First, FRFCFS has the lowest average request latency among all the schedulers. This is expected since FRFCFS maximizes DRAM throughput by prioritizing rowbuffer hits. Hence, the number of requests served is maximized overall (across all applications). However, maximizing throughput (i.e., minimizing overall average request latency) degrades the performance of low-memory-intensity applications, since these applications' requests are often delayed behind row-buffer hits and older requests. This results in degradation in system performance and fairness, as shown in Figure 3.4.

Second, ATLAS and TCM, memory schedulers that prioritize requests of low-memory-intensity applications by employing a full ordered ranking achieve relatively low average latency. This is

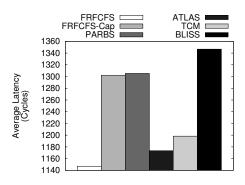


Figure 3.11: The Average Request Latency Metric

because these schedulers reduce the latency of serving requests from latency-critical, low-memoryintensity applications significantly. Furthermore, prioritizing low-memory-intensity applications' requests does not increase the latency of high-memory-intensity applications significantly. This is because high-memory-intensity applications already have high memory access latencies (even when run alone) due to queueing delays. Hence, average request latency does not increase much from deprioritizing requests of such applications. However, always prioritizing such latencycritical applications results in lower memory throughput for high-memory-intensity applications, resulting in unfair slowdowns (as we show in Figure 3.4). Third, memory schedulers that provide the best fairness, PARBS, FRFCFS-Cap and BLISS have high average memory latencies. This is because these schedulers, while employing techniques to prevent requests of vulnerable applications with low memory intensity and low row-buffer locality from being delayed, also avoid unfairly delaying requests of high-memory-intensity applications. As a result, they do not reduce the request service latency of low-memory-intensity applications significantly, at the cost of denying memory throughput to high-memory-intensity applications, unlike ATLAS or TCM. Based on these observations, we conclude that while some applications benefit from low memory access latencies, other applications benefit more from higher memory throughput than lower latency. Hence, average memory latency is *not* a suitable metric to estimate system performance or fairness.

3.5.6 Impact of Clearing the Blacklist Asynchronously

The Blacklisting scheduler design we have presented and evaluated so far clears the blacklisting information periodically (every 10000 cycles in our evaluations so far), such that *all* applications are removed from the blacklist at the end of a *Clearing Interval*. In this section, we evaluate an alternative design where an individual application is removed from the blacklist *Clearing Interval* cycles after it has been blacklisted (independent of the other applications). In order to implement this alternative design, each application would need an additional counter to keep track of the number of remaining cycles until the application would be removed from the blacklist. This counter is set (to the *Clearing Interval*) when an application is blacklisted and is decremented every cycle until it becomes zero. When it becomes zero, the corresponding application is removed from the blacklist. We use a *Clearing Interval* of 10000 cycles for this alternative design as well.

Table 3.2 shows the system performance and fairness of the original BLISS design (BLISS) and the alternative design in which individual applications are removed from the blacklist asynchronously (BLISS-Individual-Clearing). As can be seen, the performance and fairness of the two designs are similar. Furthermore, the first design (BLISS) is simpler since it does not need to maintain an additional counter for each application. We conclude that the original BLISS design is more efficient, in terms of performance, fairness and complexity.

Metric	BLISS	BLISS-Individual-Clearing
Weighted Speedup	9.18	9.12
Maximum Slowdown	6.54	6.60

Table 3.2: Clearing the blacklist asynchronously

3.5.7 Comparison with TCM's Clustering Mechanism

Figure 3.12 shows the system performance and fairness of BLISS, TCM and TCM's clustering mechanism (TCM-Cluster). TCM-Cluster is a modified version of TCM that performs clustering, but does not rank applications within each cluster. We draw two major conclusions. First, TCM-

Cluster has similar system performance as BLISS, since both BLISS and TCM-Cluster prioritize vulnerable applications by separating them into a group and prioritizing that group rather than ranking individual applications. Second, TCM-Cluster has significantly higher unfairness compared to BLISS. This is because TCM-Cluster always deprioritizes high-memory-intensity applications, regardless of whether or not they are causing interference (as described in Section 3.1). BLISS, on the other hand, observes an application at fine time granularities, independently at every memory channel and blacklists an application at a channel *only when* it is generating a number of consecutive requests (i.e., potentially causing interference to other applications).

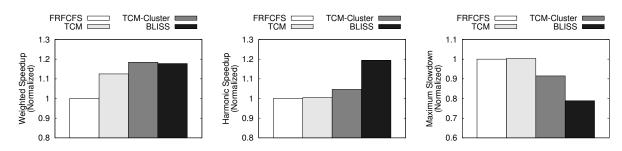


Figure 3.12: Comparison with TCM's clustering mechanism

3.5.8 Evaluation of Row Hit Based Blacklisting

BLISS, by virtue of restricting the number of consecutive requests that are served from an application, attempts to mitigate the interference caused by both high-memory-intensity and high-row-buffer-locality applications. In this section, we attempt to isolate the benefits from restricting consecutive row-buffer hitting requests vs. non-row-buffer hitting requests. To this end, we evaluate the performance and fairness benefits of a mechanism that places an application in the blacklist when a certain number of row-buffer hitting requests (N) to the same row have been served for an application (we call this FRFCFS-Cap-Blacklisting as the scheduler essentially is FRFCFS-Cap with blacklisting). We use an N value of 4 in our evaluations.

Figure 3.13 compares the system performance and fairness of BLISS with FRFCFS-Cap-Blacklisting. We make three major observations. First, FRFCFS-Cap-Blacklisting has similar

system performance as BLISS. On further analysis of individual workloads, we find that FRFCFS-Cap-Blacklisting blacklists only applications with high row-buffer locality, causing requests of non-blacklisted high-memory-intensity applications to interfere with requests of low-memory-intensity applications. However, the performance impact of this interference is offset by the performance improvement of high-memory-intensity applications that are not blacklisted. Second, FRFCFS-Cap-Blacklisting has higher unfairness (higher maximum slowdown and lower harmonic speedup) than BLISS. This is because the high-memory-intensity applications that are not blacklisted are prioritized over the blacklisted high-row-buffer-locality applications, thereby interfering with and slowing down the high-row-buffer-locality applications significantly. Third, FRFCFS-Cap-Blacklisting requires a per-bank counter to count and cap the number of row-buffer hits, whereas BLISS needs only one counter per-channel to count the number of consecutive requests from the same application. Therefore, we conclude that BLISS is more effective in mitigating unfairness while incurring lower hardware cost, than the FRFCFS-Cap-Blacklisting scheduler that we build combining principles from FRFCFS-Cap and BLISS.

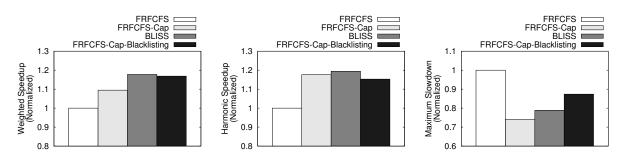


Figure 3.13: Comparison with FRFCFS-Cap combined with blacklisting

3.5.9 Comparison with Criticality-Aware Scheduling

We compare the system performance and fairness of BLISS with those of criticality-aware memory schedulers [34]. The basic idea behind criticality-aware memory scheduling is to prioritize memory requests from load instructions that have stalled the instruction window for long periods of time in the past. Ghose et al. [34] evaluate prioritizing load requests based on both maximum stall time

(Crit-MaxStall) and total stall time (Crit-TotalStall) caused by load instructions in the past. Figure 3.14 shows the system performance and fairness of BLISS and the criticality-aware scheduling mechanisms, normalized to FRFCFS, across 40 workloads. Two observations are in order. First, BLISS significantly outperforms criticality-aware scheduling mechanisms in terms of both system performance and fairness. This is because the criticality-aware scheduling mechanisms unfairly deprioritize and slow down low-memory-intensity applications that inherently generate fewer requests, since stall times tend to be low for such applications. Second, criticality-aware scheduling incurs hardware cost to prioritize requests with higher stall times. Specifically, the number of bits to represent stall times is on the order of 12-14, as described in [34]. Hence, the logic for comparing stall times and prioritizing requests with higher stall times would incur even higher cost than per-application ranking mechanisms where the number of bits to represent a core's rank grows only as as $log_2NumberOfCores$ (e.g. 5 bits for a 32-core system). Therefore, we conclude that BLISS achieves significantly better system performance and fairness, while incurring lower hardware cost.

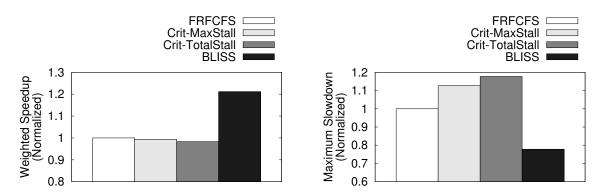


Figure 3.14: Comparison with criticality-aware scheduling

3.5.10 Effect of Workload Memory Intensity and Row-buffer Locality

In this section, we study the impact of workload memory intensity and row-buffer locality on performance and fairness of BLISS and five previous schedulers. Workload Memory Intensity. Figure 3.15 shows system performance and fairness for workloads with different memory intensities, classified into different categories based on the fraction of high-memory-intensity applications in a workload. We draw three major conclusions. First, BLISS outperforms previous memory schedulers in terms of system performance across all intensity categories. Second, the system performance benefits of BLISS increase with workload memory intensity. This is because as the number of high-memory-intensity applications in a workload increases, ranking individual applications, as done by previous schedulers, causes more unfairness and degrades system performance. Third, BLISS achieves significantly lower unfairness than previous memory schedulers, except FRFCFS-Cap and PARBS, across all intensity categories. Therefore, we conclude that BLISS is effective in mitigating interference and improving system performance and fairness across workloads with different compositions of high- and low-memory-intensity applications.

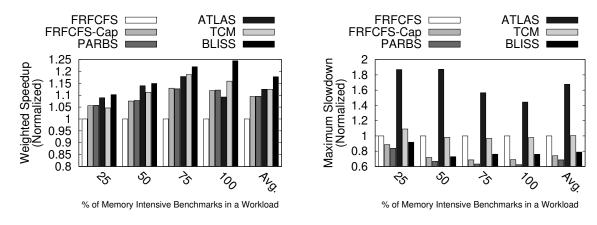


Figure 3.15: Sensitivity to workload memory intensity

Workload Row-buffer Locality. Figure 3.16 shows the system performance and fairness of five previous schedulers and BLISS when the number of high row-buffer locality applications in a workload is varied.⁹ We draw three observations. First, BLISS achieves the best performance and close to the best fairness in most row-buffer locality categories. Second, BLISS' performance and fairness benefits over baseline FRFCFS increase as the number of high-row-buffer-locality applications in a workload increases. As the number of high-row-buffer-locality applications in a

⁸We classify applications with MPKI less than 5 as low-memory-intensity and the rest as high-memory-intensity.

⁹We classify an application as having high row-buffer locality if its row-buffer hit rate is greater than 90%.

workload increases, there is more interference to the low-row-buffer-locality applications that are vulnerable. Hence, there is more opportunity for BLISS to mitigate this interference and improve performance and fairness. Third, when all applications in a workload have high row-buffer locality (100%), the performance and fairness improvements of BLISS over baseline FRFCFS are a bit lower than the other categories. This is because, when all applications have high row-buffer locality, they each hog the row-buffer in turn and are not as susceptible to interference as the other categories in which there are vulnerable low-row-buffer-locality applications. However, the performance/fairness benefits of BLISS are still significant since BLISS is effective in regulating how the row-buffer is shared among different applications. Overall, we conclude that BLISS is effective in achieving high performance and fairness across workloads with different compositions of high-and low-row-buffer-locality applications.

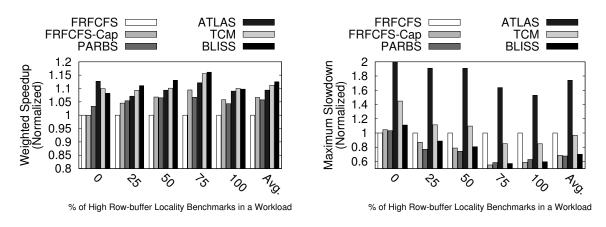


Figure 3.16: Sensitivity to row-buffer locality

3.5.11 Sensitivity to System Parameters

Core and channel count. Figures 3.17 and 3.18 show the system performance and fairness of FR-FCFS, PARBS, TCM and BLISS for different core counts (when the channel count is 4) and different channel counts (when the core count is 24), across 40 workloads for each core/channel count. The numbers over the bars indicate percentage increase or decrease compared to FRFCFS. We did not optimize the parameters of different schedulers for each configuration as this requires months of

simulation time. We draw three major conclusions. First, the absolute values of weighted speedup increase with increasing core/channel count, whereas the absolute values of maximum slowdown increase/decrease with increasing core/channel count respectively, as expected. Second, BLISS

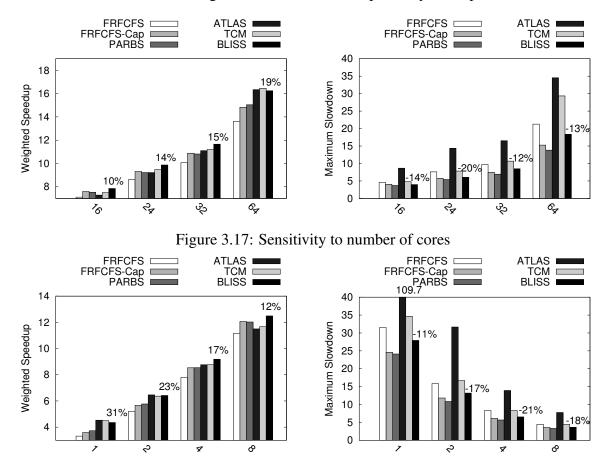


Figure 3.18: Sensitivity to number of channels

achieves higher system performance and lower unfairness than all the other scheduling policies (except PARBS, in terms of fairness) similar to our results on the 24-core, 4-channel system, by virtue of its effective interference mitigation. The only anomaly is that TCM has marginally higher weighted speedup than BLISS for the 64-core system. However, this increase comes at the cost of significant increase in unfairness. Third, BLISS' system performance benefit (as indicated by the percentages on top of bars, over FRFCFS) increases when the system becomes more bandwidth constrained, i.e., high core counts and low channel counts. As contention increases in the system, BLISS has greater opportunity to mitigate it.¹⁰

¹⁰Fairness benefits reduce at very high core counts and very low channel counts, since memory bandwidth becomes highly saturated.

Cache size. Figure 6.8 shows the system performance and fairness for five previous schedulers and BLISS with different last level cache sizes (private to each core).

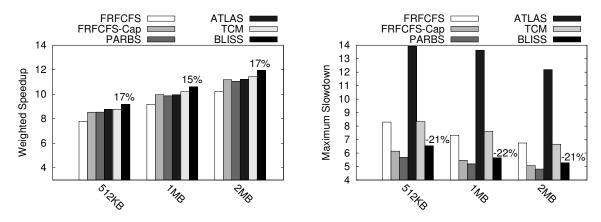


Figure 3.19: Sensitivity to cache size

We make two observations. First, the absolute values of weighted speedup increase and maximum slowdown decrease, as the cache size becomes larger for all schedulers, as expected. This is because contention for memory bandwidth reduces with increasing cache capacity, improving performance and fairness. Second, across all the cache capacity points we evaluate, BLISS achieves significant performance and fairness benefits over the best-performing previous schedulers, while approaching close to the fairness of the fairest previous schedulers.

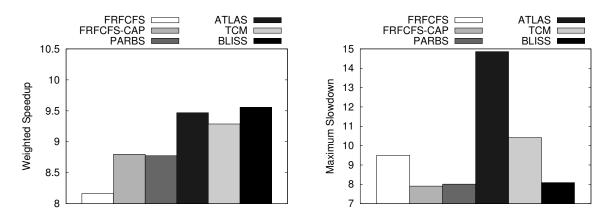


Figure 3.20: Performance and fairness with a shared cache

Shared Caches. Figure 3.20 shows system performance and fairness with a 32 MB shared cache (instead of the 512 KB per core private caches used in our other experiments). BLISS achieves

5%/24% better performance/fairness compared to TCM, demonstrating that BLISS is effective in mitigating memory interference in the presence of large shared caches as well.

3.5.12 Sensitivity to Algorithm Parameters

Tables 3.3 and 3.4 show the system performance and fairness respectively of BLISS for different values of the *Blacklisting Threshold* and *Clearing Interval*. Three major conclusions are in order. First, a *Clearing Interval* of 10000 cycles provides a good balance between performance and fairness. If the blacklist is cleared too frequently (1000 cycles), interference-causing applications are not deprioritized for long enough, resulting in low system performance. In contrast, if the blacklist is cleared too infrequently, interference-causing applications are deprioritized for too long, resulting in high unfairness. Second, a *Blacklisting Threshold* of 4 provides a good balance between performance and fairness. When *Blacklisting Threshold* is very small, applications are blacklisted as soon as they have very few requests served, resulting in poor interference mitigation as too many applications are blacklisted. On the other hand, when *Blacklisting Threshold* is large, low-and high-memory-intensity applications are not segregated effectively, leading to high unfairness.

Interval Threshold	1000	10000	100000
2	8.76	8.66	7.95
4	8.61	9.18	8.60
8	8.42	9.05	9.24

Table 3.3: Performance sensitivity to threshold and interval

Interval Threshold	1000	10000	100000
2	6.07	6.24	7.78
4	6.03	6.54	7.01
8	6.02	7.39	7.29

Table 3.4: Unfairness sensitivity to threshold and interval

3.5.13 Interleaving and Scheduling Interaction

In this section, we study the impact of the address interleaving policy on the performance and fairness of different schedulers. Our analysis so far has assumed a row-interleaved policy, where data is distributed across channels, banks and rows at the granularity of a row. This policy optimizes for row-buffer locality by mapping a consecutive row of data to the same channel, bank, rank. In this section, we will consider two other interleaving policies, cache block interleaving and sub-row interleaving.

Interaction with cache block interleaving. In a cache-block-interleaved system, data is striped across channels, banks and ranks at the granularity of a cache block. Such a policy optimizes for bank level parallelism, by distributing data at a small (cache block) granularity across channels, banks and ranks.

Figure 3.21 shows the system performance and fairness of FRFCFS with row interleaving (FRFCFS-Row), as a comparison point, five previous schedulers, and BLISS with cache block interleaving. We draw three observations. First, system performance and fairness of the baseline FRFCFS scheduler improve significantly with cache block interleaving, compared to with row interleaving. This is because cache block interleaving enables more requests to be served in parallel at the different channels and banks, by distributing data across channels and banks at the small granularity of a cache block. Hence, most applications, and particularly, applications that do not have very high row-buffer locality benefit from cache block interleaving.

Second, as expected, application-aware schedulers such as ATLAS and TCM achieve the best performance among previous schedulers, by means of prioritizing requests of applications with low memory intensities. However, PARBS and FRFCFS-Cap do not improve fairness over the baseline, in contrast to our results with row interleaving. This is because cache block interleaving already attempts to provide fairness by increasing the parallelism in the system and enabling more requests from across different applications to be served in parallel, thereby reducing unfair applications slowdowns. More specifically, requests that would be row-buffer hits to the same bank,

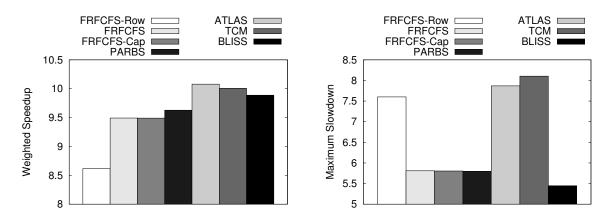


Figure 3.21: Scheduling and cache block interleaving

with row interleaving, are now distributed across multiple channels and banks, with cache block interleaving. Hence, applications' propensity to cause interference reduces, providing lower scope for request capping based schedulers such as FRFCFS-Cap and PARBS to mitigate interference. Third, BLISS achieves within 1.3% of the performance of the best performing previous scheduler (ATLAS), while achieving 6.2% better fairness than the fairest previous scheduler (PARBS). BLISS effectively mitigates interference by regulating the number of consecutive requests served from high-memory-intensity applications that generate a large number of requests, thereby achieving high performance and fairness.

Interaction with sub-row interleaving. While memory scheduling has been a prevalent approach to mitigate memory interference, previous work has also proposed other solutions, as we describe in Chapter 2. One such previous work by Kaseridis et al. [53] proposes *minimalist open page*, an interleaving policy that distributes data across channels, ranks and banks at the granularity of a sub-row (partial row), rather than an entire row, exploiting both row-buffer locality and bank-level parallelism. We examine BLISS' interaction with such a sub-row interleaving policy.

Figure 3.22 shows the system performance and fairness of FRFCFS with row interleaving (FRFCFS-Row), FRFCFS with cache block interleaving (FRFCFS-Block) and five previously proposed schedulers and BLISS, with sub-row interleaving (when data is striped across channels, ranks and banks at the granularity of four cache blocks).

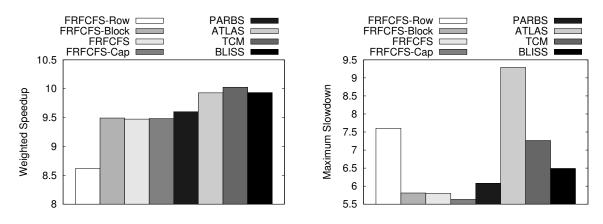


Figure 3.22: Scheduling and sub-row interleaving

Three observations are in order. First, sub-row interleaving provides significant benefits over row interleaving, as can be observed for FRFCFS (and other scheduling policies by comparing with Figure 3.4). This is because sub-row interleaving enables applications to exploit both row-buffer locality and bank-level parallelism, unlike row interleaving that is mainly focused on exploiting row-buffer locality. Second, sub-row interleaving achieves similar performance and fairness as cache block interleaving. We observe that this is because cache block interleaving enables applications to exploit parallelism effectively, which makes up for the lost row-buffer locality from distributing data at the granularity of a cache block across all channels and banks. Third, BLISS achieves close to the performance (within 1.5%) of the best performing previous scheduler (TCM), while reducing unfairness significantly and approaching the fairness of the fairest previous schedulers. One thing to note is that BLISS has higher unfairness than FRFCFS, when a sub-rowinterleaved policy is employed. This is because the capping decisions from sub-row interleaving and BLISS could collectively restrict high-row-buffer locality applications to a large degree, thereby slowing them down and causing higher unfairness. Co-design of the scheduling and interleaving policies to achieve different goals such as performance/fairness is an important area of future research. We conclude that a BLISS-like scheduler, with its high performance and low complexity is a significantly better alternative to schedulers such as ATLAS/TCM in the pursuit of such scheduling-interleaving policy co-design.

3.6 Summary

In summary, the Blacklisting memory scheduler (BLISS) is a new and simple approach to memory scheduling in systems with multiple threads. We observe that the per-application ranking mechanisms employed by previously proposed application-aware memory schedulers incur high hardware cost, cause high unfairness, and lead to high scheduling latency to the point that the scheduler cannot meet the fast command scheduling requirements of state-of-the-art DDR protocols. BLISS overcomes these problems based on the key observation that it is sufficient to group applications into only two groups, rather than employing a total rank order among all applications. Our evaluations across a variety of workloads and systems demonstrate that BLISS has better system performance and fairness than previously proposed ranking-based schedulers, while incurring significantly lower hardware cost and latency in making scheduling decisions.

Chapter 4

Quantifying Application Slowdowns Due to Main Memory Interference

In a multicore system, an application's performance and slowdowns depend heavily on its corunning applications and the amount of shared resource interference they cause, as we demonstrated and discussed in Chapter 1. While the Blacklisting Scheduler (BLISS) is able to achieve high system performance and fairness at low hardware complexity in the presence of main memory interference, it does not have the ability to estimate and control application slowdowns.

The ability to accurately estimate application slowdowns can enable several use cases. For instance, estimating the slowdown of each application may enable a cloud service provider [4, 2] to estimate the performance provided to each application in the presence of consolidation on shared hardware resources, thereby billing the users appropriately. Perhaps more importantly, accurate slowdown estimates may enable allocation of shared resources to different applications in a slowdown-aware manner, thereby satisfying different applications' performance requirements.

Mechanisms and models to accurately estimate application slowdowns due to shared resource interference have not been explored as much as shared resource interference mitigation techniques have. Furthermore, the few previous works on slowdown estimation, STFM [86], FST [27] and

PTCA [25] are inaccurate, as we briefly discuss in Section 2.11. These works estimate slowdown as the ratio of uninterfered to interfered stall/execution times. The uninterfered stall/execution times are computed by estimating the number of cycles by which the interference experienced by each individual request impacts execution time. Given the abundant parallelism available in the memory subsystem, service of different requests overlap significantly. As a result, accurately estimating the number of cycles by which each request is delayed due to interference is inherently difficult, thereby resulting in high inaccuracies in the slowdown estimates.

We seek to accurately estimate application slowdowns due to memory bandwidth interference, as a key step towards controlling application slowdowns. Towards this end, we first build the Memory Interference induced Slowdown Estimation (MISE) model to accurately estimate application slowdowns in the presence of memory bandwidth interference.

4.1 The MISE Model

In this section, we provide a detailed description of our Memory Interference induced Slowdown Estimation (MISE) model that estimates application slowdowns due to memory bandwidth interference. For ease of understanding, we first describe the observations that lead to a simple model for estimating the slowdown of a memory-bound application when it is run concurrently with other applications (Section 4.1.1). In Section 4.1.2, we describe how we extend the model to accommodate non-memory-bound applications. Section 4.2 describes the detailed implementation of our model in a memory controller.

4.1.1 Memory-bound Application

A memory-bound application is one that spends an overwhelmingly large fraction of its execution time stalling on memory accesses. Therefore, the rate at which such an application's requests are served has significant impact on its performance. More specifically, we make the following observation about a memory-bound application.

Observation 1: The performance of a memory-bound application is roughly proportional to the rate at which its memory requests are served.

For instance, for an application that is bottlenecked at memory, if the rate at which its requests are served is reduced by half, then the application will take twice as much time to finish the same amount of work. To validate this observation, we conducted a real-system experiment where we ran memory-bound applications from SPEC CPU2006 [6] on a 4-core Intel Core i7 [40]. Each SPEC application was run along with three copies of a microbenchmark whose memory intensity can be varied. By varying the memory intensity of the microbenchmark, we can change the rate at which the requests of the SPEC application are served.

Figure 6.2 plots the results of this experiment for three memory-intensive SPEC benchmarks, namely, *mcf*, *omnetpp*, and *astar*. The figure shows the performance of each application vs. the rate at which its requests are served. The request service rate and performance are normalized to the request service rate and performance respectively of each application when it is run alone on the same system.

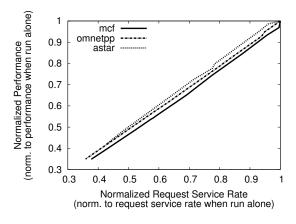


Figure 4.1: Request service rate vs. performance

¹The microbenchmark streams through a large region of memory (one block at a time). The memory intensity of the microbenchmark (LLC MPKI) is varied by changing the amount of computation performed between memory operations.

The results of our experiments validate our observation. The performance of a memory-bound application is directly proportional to the rate at which its requests are served. This suggests that we can use the request-service-rate of an application as a proxy for its performance. More specifically, we can compute the slowdown of an application, i.e., the ratio of its performance when it is run alone on a system vs. its performance when it is run alongside other applications on the same system, as follows:

Slowdown of an App. =
$$\frac{alone\text{-}request\text{-}service\text{-}rate}{shared\text{-}request\text{-}service\text{-}rate}$$
(4.1)

Estimating the *shared-request-service-rate* (SRSR) of an application is straightforward. It just requires the memory controller to keep track of how many requests of the application are served in a given number of cycles. However, the challenge is to estimate the *alone-request-service-rate* (ARSR) of an application *while* it is run alongside other applications. A naive way of estimating ARSR of an application would be to prevent all other applications from accessing memory for a length of time and measure the application's ARSR. While this would provide an accurate estimate of the application's ARSR, this approach would significantly slow down other applications in the system. Our second observation helps us to address this problem.

Observation 2: The ARSR of an application can be estimated by giving the requests of the application the highest priority in accessing memory.

Giving an application's requests the highest priority in accessing memory results in very little interference from the requests of other applications. Therefore, many requests of the application are served as if the application were the only one running on the system. Based on the above observation, the ARSR of an application can be computed as follows:

ARSR of an App. =
$$\frac{\text{\# Requests with Highest Priority}}{\text{\# Cycles with Highest Priority}}$$
 (4.2)

where # Requests with Highest Priority is the number of requests served when the application is given highest priority, and # Cycles with Highest Priority is the number of cycles an application is given highest priority by the memory controller.

The memory controller can use Equation 4.2 to periodically estimate the ARSR of an application and Equation 4.1 to measure the slowdown of the application using the estimated ARSR. Section 4.2 provides a detailed description of the implementation of our model inside a memory controller.

4.1.2 Non-memory-bound Application

So far, we have described our MISE model for a memory-bound application. We find that the model presented above has low accuracy for non-memory-bound applications. This is because a non-memory-bound application spends a significant fraction of its execution time in the *compute phase* (when the core is not stalled waiting for memory). Hence, varying the request service rate for such an application will not affect the length of the large compute phase. Therefore, we take into account the duration of the compute phase to make the model accurate for non-memory-bound applications.

Let α be the fraction of time spent by an application at memory. Therefore, the fraction of time spent by the application in the compute phase is $1 - \alpha$. Since changing the request service rate affects only the memory phase, we augment Equation 4.1 to take into account α as follows:

Slowdown of an App. =
$$(1 - \alpha) + \alpha \frac{ARSR}{SRSR}$$
 (4.3)

In addition to estimating ARSR and SRSR required by Equation 4.1, the above equation requires estimating the parameter α , the fraction of time spent in memory phase. However, precisely computing α for a modern out-of-order processor is a challenge since such a processor overlaps computation with memory accesses. The processor stalls waiting for memory only when the oldest

instruction in the reorder buffer is waiting on a memory request. For this reason, we estimate α as the fraction of time the processor spends stalling for memory.

$$\alpha = \frac{\text{\# Cycles spent stalling on memory requests}}{\text{Total number of cycles}}$$
(4.4)

Setting α to 1 reduces Equation 4.3 to Equation 4.1. We find that even when an application is moderately memory-intensive, setting α to 1 provides a better estimate of slowdown. Therefore, our final model for estimating slowdown takes into account the stall fraction (α) only when it is low. Algorithm 1 shows our final slowdown estimation model.

```
Compute \alpha; if \alpha < Threshold then  \mid \text{Slowdown} = (1 - \alpha) + \alpha \frac{\text{ARSR}}{\text{SRSR}}  else  \mid \text{Slowdown} = \frac{\text{ARSR}}{\text{SRSR}}  end
```

Algorithm 1: The MISE model

4.2 Implementation

In this section, we describe a detailed implementation of our MISE model in a memory controller. For each application in the system, our model requires the memory controller to compute three parameters: 1) *shared-request-service-rate* (SRSR), 2) *alone-request-service-rate* (ARSR), and 3) α (stall fraction).² First, we describe the scheduling algorithm employed by the memory controller. Then, we describe how the memory controller computes each of the three parameters.

4.2.1 Memory Scheduling Algorithm

In order to implement our model, each application needs to be given the highest priority periodically, such that its *alone-request-service-rate* can be measured. This can be achieved by sim-

²These three parameters need to be computed only for the active applications in the system. Hence, these need to be tracked only per hardware thread context.

ply assigning each application's requests highest priority in a round-robin manner. However, the mechanisms we build on top of our model allocate bandwidth to different applications to achieve QoS/fairness. Therefore, in order to facilitate the implementation of our mechanisms, we employ a lottery-scheduling-like approach [93, 117] to schedule requests in the memory controller. The basic idea of lottery scheduling is to probabilistically enforce a given bandwidth allocation, where each application is allocated a certain share of the bandwidth. The exact bandwidth allocation policy depends on the goal of the system – e.g., QoS, high performance, high fairness, etc. In this section, we describe how a lottery-scheduling-like algorithm works to enforce a bandwidth allocation.

The memory controller divides execution time into *intervals* (of \mathcal{M} processor cycles each). Each interval is further divided into small *epochs* (of \mathcal{N} processor cycles each). At the beginning of each *interval*, the memory controller estimates the slowdown of each application in the system. Based on the slowdown estimates and the final goal, the controller may change the bandwidth allocation policy – i.e., redistribute bandwidth amongst the concurrently running applications. At the beginning of each *epoch*, the memory controller probabilistically picks a single application and prioritizes all the requests of that particular application during that epoch. The probability distribution used to choose the prioritized application is such that an application with higher bandwidth allocation has a higher probability of getting the highest priority. For example, consider a system with two applications, A and B. If the memory controller allocates A 75% of the memory bandwidth and B the remaining 25%, then A and B get the highest priority with probability 0.75 and 0.25, respectively.

4.2.2 Computing shared-request-service-rate (SRSR)

The *shared-request-service-rate* of an application is the rate at which the application's requests are served while it is running with other applications. This can be directly computed by the memory controller using a per-application counter that keeps track of the number of requests served for that

application. At the beginning of each *interval*, the controller resets the counter for each application. Whenever a request of an application is served, the controller increments the counter corresponding to that application. At the end of each *interval*, the SRSR of an application is computed as

SRSR of an App =
$$\frac{\text{\# Requests served}}{\mathcal{M} \text{ (Interval Length)}}$$

4.2.3 Computing alone-request-service-rate (ARSR)

The *alone-request-service-rate* (ARSR) of an application is an estimate of the rate at which the application's requests would have been served had it been running alone on the same system. Based on our observation (described in Section 4.1.1), the ARSR can be estimated by using the request-service-rate of the application when its requests have the highest priority in accessing memory. Therefore, the memory controller estimates the ARSR of an application only during the *epochs* in which the application has the highest priority.

Ideally, the memory controller should be able to achieve this using two counters: one to keep track of the number of *epochs* during which the application received highest priority and another to keep track of the number of requests of the application served during its highest-priority *epochs*. However, it is possible that even when an application's requests are given highest priority, they may receive interference from other applications' requests. This is because, our memory scheduling is *work conserving* – if there are no requests from the highest priority application, it schedules a ready request from some other application. Once a request is scheduled, it cannot be preempted because of the way DRAM operates.

In order to account for this interference, the memory controller uses a third counter for each application to track the number of cycles during which an application's request was blocked due to some other application's request, in spite of the former having highest priority. For an application with highest priority, a cycle is deemed to be an *interference cycle* if during that cycle, a command corresponding to a request of that application is waiting in the request buffer and the previous

command issued to any bank, was for a request from a different application.

Based on the above discussion, the memory controller keeps track of three counters to compute the ARSR of an application: 1) number of highest-priority *epochs* of the application (# HPEs), 2) number of requests of that application served during its highest-priority *epochs* (# HPE Requests), and 3) number of *interference cycles* of the application during its highest-priority *epochs* (# Interference cycles). All these counters are reset at the start of an *interval* and the ARSR is computed at the end of each interval as follows:

$$\texttt{ARSR of an App.} = \frac{\textit{\# HPE Requests}}{\mathcal{N}.(\textit{\# HPEs}) - (\textit{\# Interference cycles})}$$

Our model does not take into account bank level parallelism (BLP) or row-buffer interference when estimating # Interference cycles. We observe that this does not affect the accuracy of our model significantly. because we eliminate most of the interference by measuring ARSR only when an application has highest priority. We leave a study of the effects of bank-level parallelism and row-buffer interference on the accuracy of our model as part of future work.

4.2.4 Computing stall-fraction α

The *stall-fraction* (α) is the fraction of the cycles spent by the application stalling for memory requests. The number of stall cycles can be easily computed by the core and communicated to the memory controller at the end of each interval.

4.2.5 Hardware Cost

Our implementation incurs additional storage cost due to 1) the counters that keep track of parameters required to compute slowdown (five per hardware thread context), and 2) a register that keeps track of the current bandwidth allocation policy (one per hardware thread context). We find that using four byte registers for each counter is more than sufficient for the values they keep track of.

Therefore, our model incurs a storage cost of at most 24 bytes per hardware thread context.

4.3 Methodology

Simulation Setup. We model the memory system using an in-house cycle-accurate DDR3-SDRAM simulator. We have integrated this DDR3 simulator into an in-house cycle-level x86 simulator with a Pin [73] frontend, which models out-of-order cores with a limited-size instruction window. Each core has a 512 KB private cache. We model main memory as the only shared resource, in order to isolate and analyze the effect of memory interference on application slowdowns. Table 4.1 provides more details of the simulated systems.

Unless otherwise specified, the evaluated systems consist of 4 cores and a memory subsystem with 1 channel, 1 rank/channel and 8 banks/rank. We use row-interleaving to map the physical address space onto DRAM channels, ranks and banks. Data is striped across different channels, ranks and banks, at the granularity of a row. Our workloads are made up of 26 benchmarks from the SPEC CPU2006 [6] suite.

Workloads. We form multiprogrammed workloads using combinations of these 26 benchmarks. We extract a representative phase of each benchmark using PinPoints [92] and run that phase for 200 million cycles. We will provide more details about our workloads as and when required.

Processor	4-16 cores, 5.3GHz, 3-wide issue, 8 MSHRs, 128-entry instruction window
Last-level cache	64B cache-line, 16-way associative, 512KB private cache-slice per core
Memory controller	64/64-entry read/write request queues per controller
Memory	Timing: DDR3-1066 (8-8-8) [79] Organization: 1 channel, 1 rank-per-channel, 8 banks-per-rank, 8 KB row-buffer

Table 4.1: Configuration of the simulated system

Metrics. We use average error to compare the accuracy of MISE and previously proposed models. We compute slowdown estimation error for each application, at the end of every quantum (Q), as

the absolute value of

$$\label{eq:error} \begin{aligned} \text{Error} &= \frac{\text{Estimated Slowdown} - \text{Actual Slowdown}}{\text{Actual Slowdown}} \times 100\% \\ &\quad \text{Actual Slowdown} &= \frac{IPC_{alone}}{IPC_{shared}} \end{aligned}$$

We compute IPC_{alone} for the same amount of work as the shared run for each quantum. For each application, we compute the average slowdown estimation error across all quanta in a workload run and then compute the average across all occurrences of the application in all of our workloads. **Parameters.** We use an interval length (\mathcal{M}) of 5 million cycles and an epoch length (\mathcal{N}) of 10000 cycles for all our evaluations. Section 4.5 evaluates sensitivity of our model to these parameters.

4.4 Comparison to STFM

Stall-Time-Fair Memory scheduling (STFM) [86] is one of the few previous works that attempt to estimate main-memory-induced slowdowns of individual applications when they are run concurrently on a multicore system. As we described in Section 2.11 and earlier in this chapter, STFM estimates the slowdown of an application by estimating the number of cycles it stalls due to interference from other applications' requests. Other previous works on slowdown estimation [27, 25] estimate slowdown due to memory bandwidth interference in a similar manner as STFM and in addition, estimate slowdown due to shared cache interference as well. Since MISE's focus is on slowdown estimation in the presence of memory bandwidth interference, we qualitatively and quantitatively compare MISE with STFM.

There are two key differences between MISE and STFM for estimating slowdown. First, MISE uses request service rates rather than stall times to estimate slowdown. As we mentioned in Section 4.1, the *alone-request-service-rate* of an application can be fairly accurately estimated by

giving the application highest priority in accessing memory. Giving the application highest priority in accessing memory results in very little interference from other applications. In contrast, STFM attempts to estimate the alone-stall-time of an application while it is receiving significant interference from other applications. Second, MISE takes into account the effect of the compute phase for non-memory-bound applications. STFM, on the other hand, has no such provision to account for the compute phase. As a result, MISE's slowdown estimates for non-memory-bound applications are significantly more accurate than STFM's estimates.

Figure 4.2 compares the accuracy of the MISE model with STFM for six representative memory-bound applications from the SPEC CPU2006 benchmark suite. Each application is run on a 4-core system along with three other applications: *sphinx3*, *leslie3d*, and *milc*. The figure plots three curves: 1) actual slowdown, 2) slowdown estimated by STFM, and 3) slowdown estimated by MISE. For most applications in the SPEC CPU2006 suite, the slowdown estimated by MISE is significantly more accurate than STFM's slowdown estimates. All applications whose slowdowns are shown in Figure 4.2, except sphinx3, are representative of this behavior. For a few applications and workload combinations, STFM's estimates are comparable to the slowdown estimates from our model: *sphinx3* is an example of such an application. However, as we will show below, across all workloads, the MISE model provides lower average slowdown estimation error for all applications.

Figure 4.3 compares the accuracy of MISE with STFM for three representative non-memory-bound applications, when each application is run on a 4-core system along with three other applications: *sphinx3*, *leslie3d*, and *milc*. As shown in the figure, MISE's estimates are significantly more accurate compared to STFM's estimates. As mentioned before, STFM does not account for the compute phase of these applications. However, these applications spend significant amount of their execution time in the compute phase. This is the reason why our model, which takes into account the effect of the compute phase of these applications, is able to provide more accurate slowdown estimates for non-memory-bound applications.

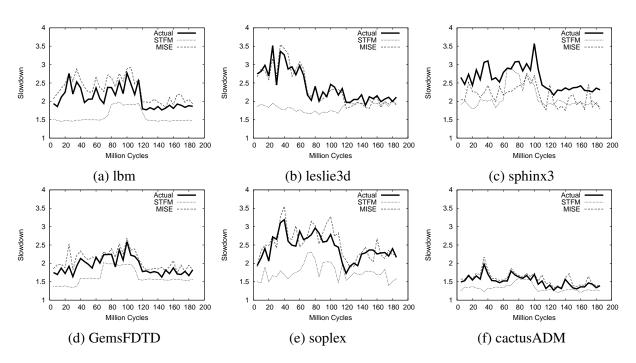


Figure 4.2: Comparison of our MISE model with STFM for representative memory-bound applications

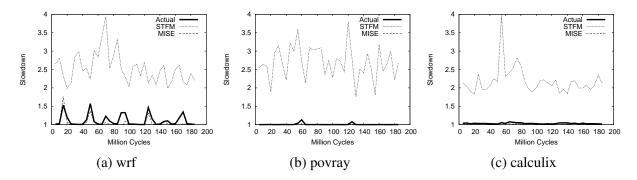


Figure 4.3: Comparison of our MISE model with STFM for representative non-memory-bound applications

Table 4.2 shows the average slowdown estimation error for each benchmark, with STFM and MISE, across all 300 4-core workloads of different memory intensities.³ As can be observed, MISE's slowdown estimates have significantly lower error than STFM's slowdown estimates across most benchmarks. Across 300 workloads, STFM's estimates deviate from the actual slowdown by 29.8%, whereas, our proposed MISE model's estimates deviate from the actual slowdown by only 8.1%. Therefore, we conclude that our slowdown estimation model provides better accuracy than STFM.

³See Table 5.1 and Section 5.1.3 for more details about these 300 workloads.

Benchmark	STFM	MISE	Benchmark	STFM	MISE
453.povray	56.3	0.1	473.astar	12.3	8.1
454.calculix	43.5	1.3	456.hmmer	17.9	8.1
400.perlbench	26.8	1.6	464.h264ref	13.7	8.3
447.dealII	37.5	2.4	401.bzip2	28.3	8.5
436.cactusADM	18.4	2.6	458.sjeng	21.3	8.8
450.soplex	29.8	3.5	433.milc	26.4	9.5
444.namd	43.6	3.7	481.wrf	33.6	11.1
437.leslie3d	26.4	4.3	429.mcf	83.74	11.5
403.gcc	25.4	4.5	445.gobmk	23.1	12.5
462.libquantum	48.9	5.3	483.xalancbmk	18.0	13.6
459.GemsFDTD	21.6	5.5	435.gromacs	31.4	15.6
470.1bm	6.9	6.3	482.sphinx3	21	16.8
473.astar	12.3	8.1	471.omnetpp	26.2	17.5
456.hmmer	17.9	8.1	465.tonto	32.7	19.5

Table 4.2: Average error for each benchmark (in %)

4.5 Sensitivity to Algorithm Parameters

We evaluate the sensitivity of the MISE model to epoch and interval lengths. Table 4.3 presents the average error (in %) of the MISE model for different values of epoch and interval lengths. Two major conclusions are in order. First, when the interval length is small (1 million cycles), the error is very high. This is because the request service rate is not stable at such small interval lengths and varies significantly across intervals. Therefore, it cannot serve as an effective proxy for performance. On the other hand, when the interval length is larger, request service rate exhibits a more stable behavior and can serve as an effective measure of application slowdowns. Therefore, we conclude that except at very low interval lengths, the MISE model is robust. Second, the average error is high for high epoch lengths (1 million cycles) because the number of epochs in an interval reduces. As a result, some applications might not be assigned highest priority for any epoch during an interval, preventing estimation of their *alone-request-service-rate*. Note that the effect of this is mitigated as the interval length increases, as with a larger interval length the number of epochs in an interval increases. For smaller epoch length values, however, the average error of MISE does not exhibit much variation and is robust. The lowest average error of 8.1% is achieved at an interval length of 5 million cycles and an epoch length of 10000 cycles. Furthermore, we observe that

estimating slowdowns at an interval length of 5 million cycles also enables enforcing QoS at fine time granularities, although, higher interval lengths exhibit similar average error. Therefore, we use these values of interval and epoch lengths for our evaluations.

Interval Length Epoch Length	1 mil.	5 mil.	10 mil.	25 mil.	50 mil.
1000	65.1%	9.1%	11.5%	10.7%	8.2%
10000	64.1%	8.1%	9.6%	8.6%	8.5%
100000	64.3%	11.2%	9.1%	8.9%	9%
1000000	64.5%	31.3%	14.8%	14.9%	11.7%

Table 4.3: Sensitivity of average error to epoch and interval lengths

4.6 Summary

In summary, we propose MISE, a new and simple model to estimate application slowdowns due to inter-application interference in main memory. MISE is based on two simple observations:

1) the rate at which an application's memory requests are served can be used as a proxy for the application's performance, and 2) the uninterfered request-service-rate of an application can be accurately estimated by giving the application's requests the highest priority in accessing main memory. Compared to state-of-the-art approaches for estimating main memory slowdowns, MISE is simpler and more accurate, as our evaluations show.

Chapter 5

Applications of the MISE Model

Accurate slowdown estimates from the MISE model can be leveraged in multiple possible ways. On the one hand, they can be leveraged in hardware, to perform allocation of memory bandwidth to different applications, such that the overall system performance/fairness is improved or different applications' performance guarantees are met. On the other hand, MISE's slowdown estimates can be communicated to the system software/hypervisor, enabling virtual machine migration and admission control schemes.

We propose and evaluate two such use cases of MISE: 1) a mechanism to provide soft QoS guarantees (MISE-QoS) and 2) a mechanism that attempts to minimize maximum slowdown to improve overall system fairness (MISE-Fair).

5.1 MISE-QoS: Providing Soft QoS Guarantees

MISE-QoS is a mechanism to provide soft QoS guarantees to one or more applications of interest in a workload with many applications, while trying to maximize overall performance for the remaining applications. By *soft QoS guarantee*, we mean that the applications of interest (AoIs) should not be slowed down by more than an operating-system-specified bound. One way of achiev-

ing such a soft QoS guarantee is to always prioritize the AoIs. However, such a mechanism has two shortcomings. First, it would work when there is only one AoI. With more than one AoI, prioritizing all AoIs will cause them to interfere with each other making their slowdowns uncontrollable. Second, even with just one AoI, a mechanism that always prioritizes the AoI may unnecessarily slow down other applications in the system. MISE-QoS addresses these shortcomings by using slowdown estimates of the AoIs to allocate them just enough memory bandwidth to meet their specified slowdown bound. We present the operation of MISE-QoS with one AoI and then describe how it can be extended to multiple AoIs.

5.1.1 Mechanism Description

The operation of MISE-QoS with one AoI is simple. As we describe in Section 4.2.1, the memory controller divides execution time into intervals of length \mathcal{M} . The controller maintains the current bandwidth allocation for the AoI. At the end of each interval, it estimates the slowdown of the AoI and compares it with the specified bound, say B. If the estimated slowdown is less than B, then the controller reduces the bandwidth allocation for the AoI by a small amount (2% in our experiments). On the other hand, if the estimated slowdown is more than B, the controller increases the bandwidth allocation for the AoI (by 2%). The remaining bandwidth is used by all other applications in the system in a free-for-all manner. The above mechanism attempts to ensure that the AoI gets just enough bandwidth to meet its target slowdown bound. As a result, the other applications in the system are not *unnecessarily* slowed down.

In some cases, it is possible that the target bound *cannot* be met even by allocating all the memory bandwidth to the AoI – i.e., prioritizing its requests 100% of the time. This is because, even the application with the highest priority (AoI) could be subject to interference, slowing it down by some factor, as we describe in Section 4.2.3. Therefore, in scenarios when it is not possible to meet the target bound for the AoI, the memory controller can convey this information to the operating

¹We found that 2% increments in memory bandwidth work well empirically, as our results indicate. Better techniques that dynamically adapt the increment are possible and are a part of our future work.

system, which can then take appropriate action (e.g., deschedule some other applications from the machine).

5.1.2 MISE-QoS with Multiple AoIs

The above described MISE-QoS mechanism can be easily extended to a system with multiple AoIs. In such a system, the memory controller maintains the bandwidth allocation for each AoI. At the end of each interval, the controller checks if the slowdown estimate for each AoI meets the corresponding target bound. Based on the result, the controller either increases or decreases the bandwidth allocation for each AoI (similar to the mechanism in Section 5.1.1).

With multiple AoIs, it may not be possible to meet the specified slowdown bound for any of the AoIs. Our mechanism concludes that the specified slowdown bounds cannot be met if: 1) all the available bandwidth is partitioned only between the AoIs – i.e., no bandwidth is allocated to the other applications, and 2) any of the AoIs does not meet its slowdown bound after R intervals (where R is empirically determined at design time). Similar to the scenario with one AoI, the memory controller can convey this conclusion to the operating system (along with the estimated slowdowns), which can then take an appropriate action. Note that other potential mechanisms for determining whether slowdown bounds can be met are possible.

5.1.3 Evaluation with Single AoI

To evaluate MISE-QoS with a single AoI, we run each benchmark as the AoI, alongside 12 different workload mixes shown in Table 5.1. We run each workload with 10 different slowdown bounds for the AoI: $\frac{10}{1}$, $\frac{10}{2}$, ..., $\frac{10}{10}$. These slowdown bounds are chosen so as to have more data points between the bounds of $1 \times$ and $5 \times$.² In all, we present results for 3000 data points with different workloads and slowdown bounds. We compare MISE-QoS with a mechanism that always prioritizes the AoI [44] (*AlwaysPrioritize*).

²Most applications are not slowed down by more than $5 \times$ for our system configuration.

Mix No.	Benchmark 1	Benchmark 2	Benchmark 3
1	sphinx3	leslie3d	milc
2	sjeng	gcc	perlbench
3	tonto	povray	wrf
4	perlbench	gcc	povray
5	gcc	povray	leslie3d
6	perlbench	namd	lbm
7	hef	bzip2	libquantum
8	hmmer	lbm	omnetpp
9	sjeng	libquantum	cactusADM
10	namd	libquantum	mcf
11	xalancbmk	mcf	astar
12	mcf	libquantum	leslie3d

Table 5.1: Workload mixes

Table 5.2 shows the effectiveness of MISE-QoS in meeting the prescribed slowdown bounds for the 3000 data points. As shown, for approximately 79% of the workloads, MISE-QoS meets the specified bound and correctly estimates that the bound is met. However, for 2.1% of the workloads, MISE-QoS does meet the specified bound but it incorrectly estimates that the bound is not met. This is because, in some cases, MISE-QoS slightly overestimates the slowdown of applications. Overall, MISE-QoS meets the specified slowdown bound for close to 80.9% of the workloads, as compared to *AlwaysPrioritize* that meets the bound for 83% of the workloads. Therefore, we conclude that MISE-QoS meets the bound for 97.5% of the workloads where *AlwaysPrioritize* meets the bound. Furthermore, MISE-QoS correctly estimates whether or not the bound was met for 95.7% of the workloads, whereas *AlwaysPrioritize* has no provision to estimate whether or not the bound was met.

Scenario	# Workloads	% Workloads
Bound Met and Predicted Right	2364	78.8%
Bound Met and Predicted Wrong	65	2.1%
Bound Not Met and Predicted Right	509	16.9%
Bound Not Met and Predicted Wrong	62	2.2%

Table 5.2: Effectiveness of MISE-QoS

To show the effectiveness of MISE-QoS, we compare the AoI's slowdown due to MISE-QoS and the mechanism that always prioritizes the AoI (*AlwaysPrioritize*) [44]. Figure 5.1 presents representative results for 8 different AoIs when they are run alongside Mix 1 (Table 5.1). The

label MISE-QoS-n corresponds to a slowdown bound of $\frac{10}{n}$. (Note that *AlwaysPrioritize* does not take into account the slowdown bound). Note that the slowdown bound decreases (i.e., becomes tighter) from left to right for each benchmark in Figure 5.1 (as well as in other figures). We draw three conclusions from the results.

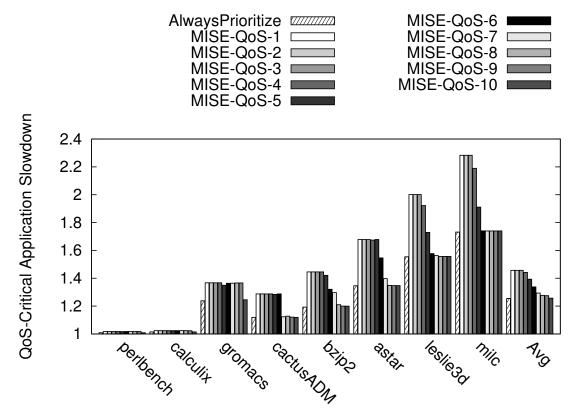


Figure 5.1: AoI performance: MISE-QoS vs. AlwaysPrioritize

First, for most applications, the slowdown of *AlwaysPrioritize* is considerably more than one. As described in Section 5.1.1, always prioritizing the AoI does not completely prevent other applications from interfering with the AoI.

Second, as the slowdown bound for the AoI is decreased (left to right), MISE-QoS gradually increases the bandwidth allocation for the AoI, eventually allocating all the available bandwidth to the AoI. At this point, MISE-QoS performs very similarly to the *AlwaysPrioritize* mechanism.

Third, in almost all cases (in this figure and across all our 3000 data points), MISE-QoS meets the specified slowdown bound *if AlwaysPrioritize* is able to meet the bound. One exception to this is benchmark *gromacs*. For this benchmark, MISE-QoS meets the slowdown bound for values

ranging from $\frac{10}{1}$ to $\frac{10}{6}$.³ For slowdown bound values of $\frac{10}{7}$ and $\frac{10}{8}$, MISE-QoS does not meet the bound even though allocating all the bandwidth for *gromacs* would have achieved these slowdown bounds (since *AlwaysPrioritize* can meet the slowdown bound for these values). This is because our MISE model underestimates the slowdown for *gromacs*. Therefore, MISE-QoS incorrectly assumes that the slowdown bound is met for *gromacs*.

Overall, MISE-QoS accurately estimates the slowdown of the AoI and allocates just enough bandwidth to the AoI to meet a slowdown bound. As a result, MISE-QoS is able to significantly improve the performance of the other applications in the system (as we show next).

System Performance and Fairness. Figure 5.2 compares the system performance (harmonic speedup) and fairness (maximum slowdown) of MISE-QoS and *AlwaysPrioritize* for different values of the bound. We omit the AoI from the performance and fairness calculations. The results are categorized into four workload categories (0, 1, 2, 3) indicating the number of memory-intensive benchmarks in the workload. For clarity, the figure shows results only for a few slowdown bounds. Three conclusions are in order.

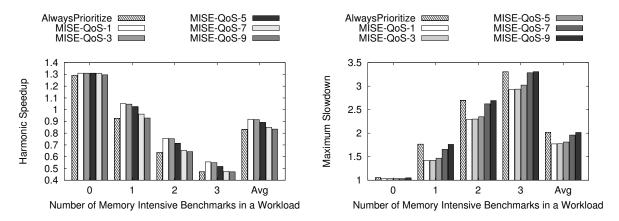


Figure 5.2: Average system performance and fairness across 300 workloads of different memory intensities

First, MISE-QoS significantly improves performance compared to *AlwaysPrioritize*, especially when the slowdown bound for the AoI is large. On average, when the bound is $\frac{10}{3}$, MISE-QoS improves harmonic speedup by 12% and weighted speedup by 10% (not shown due to lack of

³Note that the slowdown bound becomes tighter from left to right.

space) over *AlwaysPrioritize*, while reducing maximum slowdown by 13%. Second, as expected, the performance and fairness of MISE-QoS approach that of *AlwaysPrioritize* as the slowdown bound is decreased (going from left to right for a set of bars). Finally, the benefits of MISE-QoS increase with increasing memory intensity because always prioritizing a memory intensive application will cause significant interference to other applications.

Based on our results, we conclude that MISE-QoS can effectively ensure that the AoI meets the specified slowdown bound while achieving high system performance and fairness across the other applications. In Section 5.1.4, we discuss a case study of a system with two AoIs.

Using STFM's Slowdown Estimates to Provide QoS. We evaluate the effectiveness of STFM in providing slowdown guarantees, by using slowdown estimates from STFM's model to drive our QoS-enforcement mechanism. Table 5.3 shows the effectiveness of STFM's slowdown estimation model in meeting the prescribed slowdown bounds for the 3000 data points. We draw two major conclusions. First, the slowdown bound is met and estimated as met for only 63.7% of the workloads, whereas MISE-QoS meets the slowdown bound and estimates it right for 78.8% of the workloads (as shown in Table 5.2). The reason is STFM's high slowdown estimation error. Second, the percentage of workloads for which the slowdown bound is met/not-met and is estimated wrong is 18.4%, as compared to 4.3% for MISE-QoS. This is because STFM's slowdown estimation model overestimates the slowdown of the AoI and allocates it more bandwidth than is required to meet the prescribed slowdown bound. Therefore, performance of the other applications in a workload suffers, as demonstrated in Figure 5.3 which shows the system performance for different values of the prescribed slowdown bound, for MISE and STFM. For instance, when the slowdown bound is $\frac{10}{3}$, STFM-QoS has 5% lower average system performance than MISE-QoS. Therefore, we conclude that the proposed MISE model enables more effective enforcement of QoS guarantees for the AoI, than the STFM model, while providing better average system performance.

Scenario	# Workloads	% Workloads
Bound Met and Predicted Right	1911	63.7%
Bound Met and Predicted Wrong	480	16%
Bound Not Met and Predicted Right	537	17.9%
Bound Not Met and Predicted Wrong	72	2.4%

Table 5.3: Effectiveness of STFM-QoS

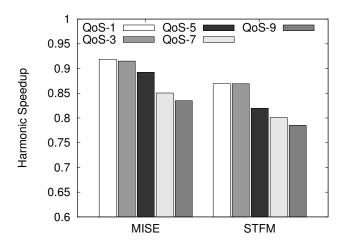


Figure 5.3: Average system performance using MISE and STFM's slowdown estimation models (across 300 workloads)

5.1.4 Case Study: Two AoIs

So far, we have discussed and analyzed the benefits of MISE-QoS for a system with one AoI. However, there could be scenarios with multiple AoIs each with its own target slowdown bound. One can think of two naive approaches to possibly address this problem. In the first approach, the memory controller can prioritize the requests of all AoIs in the system. This is similar to the *AlwaysPrioritize* mechanism described in the previous section. In the second approach, the memory controller can equally partition the memory bandwidth across all AoIs. We call this approach *EqualBandwidth*. However, neither of these mechanisms can guarantee that the AoIs meet their target bounds. On the other hand, using the mechanism described in Section 5.1.2, MISE-QoS can be used to achieve the slowdown bounds for multiple AoIs.

To show the effectiveness of MISE-QoS with multiple AoIs, we present a case study with two AoIs. The two AoIs, *astar* and *mcf* are run in a 4-core system with *leslie* and another copy of *mcf*. Figure 5.4 compares the slowdowns of each of the four applications with the different mechanisms.

The same slowdown bound is used for both AoIs.

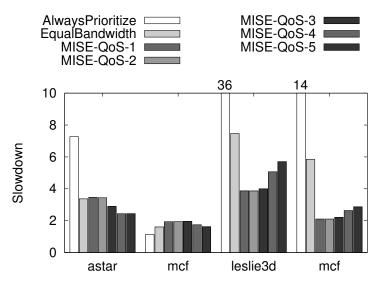


Figure 5.4: Meeting a target bound for two applications

Although AlwaysPrioritize prioritizes both AoIs, mcf (the more memory-intensive AoI) interferes significantly with astar (slowing it down by more than $7\times$). EqualBandwidth mitigates this interference problem by partitioning the bandwidth between the two applications. However, MISE-QoS intelligently partitions the available memory bandwidth equally between the two applications to ensure that both of them meet a more stringent target bound. For example, for a slowdown bound of $\frac{10}{4}$, MISE-QoS allocates more than 50% of the bandwidth to astar, thereby reducing astar's slowdown below the bound of 2.5, while EqualBandwidth can only achieve a slowdown of 3.4 for astar, by equally partitioning the bandwidth between the two AoIs. Furthermore, as a result of its intelligent bandwidth allocation, MISE-QoS significantly reduces the slowdowns of the other applications in the system compared to AlwaysPrioritize and EqualBandwidth (as seen in Figure 5.4).

We conclude, based on the evaluations presented above, that MISE-QoS manages memory bandwidth efficiently to achieve both high system performance and fairness while meeting performance guarantees for one or more applications of interest.

5.2 MISE-Fair: Minimizing Maximum Slowdown

The second mechanism we build on top of our MISE model is one that seeks to improve overall system fairness. Specifically, this mechanism attempts to minimize the maximum slowdown across all applications in the system. Ensuring that no application is unfairly slowed down while maintaining high system performance is an important goal in multicore systems where co-executing applications are similarly important.

5.2.1 Mechanism

At a high level, our mechanism works as follows. The memory controller maintains two pieces of information: 1) a target slowdown bound (B) for all applications, and 2) a bandwidth allocation policy that partitions the available memory bandwidth across all applications. The memory controller enforces the bandwidth allocation policy using the lottery-scheduling technique as described in Section 4.2.1. The controller attempts to ensure that the slowdown of all applications is within the bound B. To this end, it modifies the bandwidth allocation policy so that applications that are slowed down more get more memory bandwidth. Should the memory controller find that bound B is not possible to meet, it increases the bound. On the other hand, if the bound is easily met, it decreases the bound. We describe the two components of this mechanism: 1) bandwidth redistribution policy, and 2) modifying target bound (B).

Bandwidth Redistribution Policy. As described in Section 4.2.1, the memory controller divides execution into multiple *intervals*. At the end of each interval, the controller estimates the slowdown of each application and possibly redistributes the available memory bandwidth amongst the applications, with the goal of minimizing the maximum slowdown. Specifically, the controller divides the set of applications into two clusters. The first cluster contains those applications whose estimated slowdown is less than B. The second cluster contains those applications whose estimated slowdown is more than B. The memory controller steals a small fixed amount of bandwidth

allocation (2%) from each application in the first cluster and distributes it equally among the applications in the second cluster. This ensures that the applications that do not meet the target bound B get a larger share of the memory bandwidth.

Modifying Target Bound. The target bound B may depend on the workload and the different phases within each workload. This is because different workloads, or phases within a workload, have varying demands from the memory system. As a result, a target bound that is easily met for one workload/phase may not be achievable for another workload/phase. Therefore, our mechanism dynamically varies the target bound B by predicting whether or not the current value of B is achievable. For this purpose, the memory controller keeps track of the number of applications that met the slowdown bound during the past N intervals (3 in our evaluations). If all the applications met the slowdown bound in all of the N intervals, the memory controller predicts that the bound is easily achievable. In this case, it sets the new bound to a slightly lower value than the estimated slowdown of the application that is the most slowed down (a more competitive target). On the other hand, if more than half the applications did not meet the slowdown bound in all of the N intervals, the controller predicts that the target bound is not achievable. It then increases the target slowdown bound to a slightly higher value than the estimated slowdown of the most slowed down application (a more achievable target).

5.2.2 Interaction with the OS

As we will show in Section 5.2.3, our mechanism provides the best fairness compared to three state-of-the-art approaches for memory request scheduling [60, 61, 86]. In addition to this, there is another benefit to using our approach. Our mechanism, based on the MISE model, can accurately estimate the slowdown of each application. Therefore, the memory controller can potentially communicate the estimated slowdown information to the operating system (OS). The OS can use this information to make more informed scheduling and mapping decisions so as to further improve system performance or fairness. Since prior memory scheduling approaches do not explicitly

attempt to minimize maximum slowdown by accurately estimating the slowdown of individual applications, such a mechanism to interact with the OS is not possible with them. Evaluating the benefits of the interaction between our mechanism and the OS is beyond the scope of this thesis.

5.2.3 Evaluation

Figure 5.5 compares the system fairness (maximum slowdown) of different mechanisms with increasing number of cores. The figure shows results with four previously proposed memory scheduling policies (FRFCFS [97, 129], ATLAS [60], TCM [61], and STFM [86]), and our proposed mechanism using the MISE model (MISE-Fair). We draw three conclusions from our results.

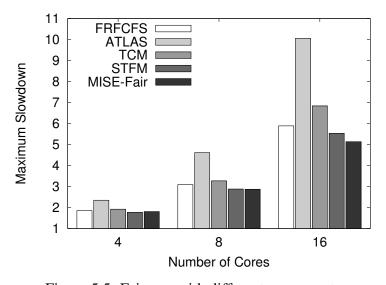


Figure 5.5: Fairness with different core counts

First, MISE-Fair provides the best fairness compared to all other previous approaches. The reduction in the maximum slowdown due to MISE-Fair when compared to STFM (the best previous mechanism) increases with increasing number of cores. With 16 cores, MISE-Fair provides 7.2% better fairness compared to STFM.

Second, STFM, as a result of prioritizing the most slowed down application, provides better fairness than all other previous approaches. While the slowdown estimates of STFM are not as accurate as those of our mechanism, they are good enough to identify the most slowed down appli-

cation. However, as the number of concurrently-running applications increases, simply prioritizing the most slowed down application may not lead to better fairness. MISE-Fair, on the other hand, works towards reducing maximum slowdown by stealing bandwidth from those applications that are less slowed down compared to others. As a result, the fairness benefits of MISE-Fair compared to STFM increase with increasing number of cores.

Third, ATLAS and TCM are more unfair compared to FRFCFS. As shown in prior work [60, 61], ATLAS trades off fairness to obtain better performance. TCM, on the other hand, is designed to provide high system performance and fairness. Further analysis showed us that the cause of TCM's unfairness is the strict ranking employed by TCM. TCM ranks all applications based on its clustering and shuffling techniques [61] and strictly enforces these rankings. We found that such strict ranking destroys the row-buffer locality of low-ranked applications. This increases the slowdown of such applications, leading to high maximum slowdown.

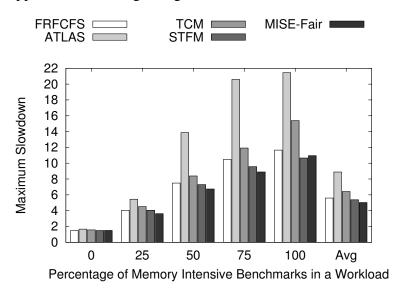


Figure 5.6: Fairness for 16-core workloads

Effect of Workload Memory Intensity on Fairness. Figure 5.6 shows the maximum slow-down of the 16-core workloads categorized by workload intensity. While most trends are similar to those in Figure 5.5, we draw the reader's attention to a specific point: for workloads with non-memory-intensive applications (25%, 50% and 75% in the figure), STFM is more unfair than MISE-Fair. As shown in Figure 4.3, STFM significantly overestimates the slowdown of non-

memory-bound applications. Therefore, for these workloads, we find that STFM prioritizes such non-memory-bound applications which are not the most slowed down. On the other hand, MISE-Fair, with its more accurate slowdown estimates, is able to provide better fairness for these workload categories.

System Performance. Figure 5.7 presents the harmonic speedup of the four previously proposed mechanisms (FRFCFS, ATLAS, TCM, STFM) and MISE-Fair, as the number of cores is varied. The results indicate that STFM provides the best harmonic speedup for 4-core and 8-core systems. STFM achieves this by prioritizing the most slowed down application. However, as the number of cores increases, the harmonic speedup of MISE-Fair matches that of STFM. This is because, with increasing number of cores, simply prioritizing the most slowed down application can be unfair to other applications. In contrast, MISE-Fair takes into account slowdowns of all applications to manage memory bandwidth in a manner that enables good progress for all applications. We conclude that MISE-Fair achieves the best fairness compared to prior approaches, without significantly degrading system performance.

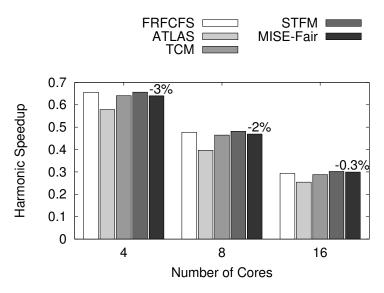


Figure 5.7: Harmonic speedup with different core counts

5.3 Summary

We present two new main memory request scheduling mechanisms that use MISE to achieve two different goals: 1) MISE-QoS aims to provide soft QoS guarantees to one or more applications of interest while ensuring high system performance, 2) MISE-Fair attempts to minimize maximum slowdown to improve overall system fairness. Our evaluations show that our proposed mechanisms are more effective than the state-of-the-art memory scheduling approaches [44, 60, 61, 86] in achieving their respective goals, thereby demonstrating the MISE model's effectiveness in estimating and controlling application slowdowns.

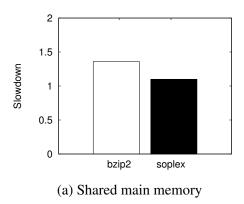
Chapter 6

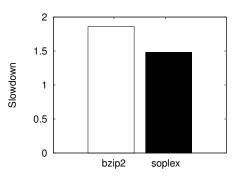
Quantifying Application Slowdowns Due to Both Shared Cache Interference and Shared Main Memory Interference

In a multicore system, the shared cache is a key source of contention among applications. Applications that share the cache contend for its limited capacity. The shared cache capacity allocated to an application directly determines its memory intensity and hence, the degree of memory interference in a system.

Figure 6.1 shows the slowdown of two representative applications, bzip2 and soplex, when they share main memory alone and when they share both shared caches and main memory. As can be seen, when the two applications share the cache, their slowdown increases significantly compared to when they share main memory alone. We observe such shared cache interference across several applications and workloads.

While the MISE model focuses on estimating slowdowns due to contention for main memory bandwidth, it does not take into account interference at the shared caches. We propose to take into account the effect of shared cache capacity interference, in addition to main memory





(b) Shared main memory and cache

Figure 6.1: Impact of shared cache interference on application slowdowns

bandwidth interference, in estimating application slowdowns.

Previous works, FST [27] and PTCA [25] attempt to estimate slowdown due to both shared cache and main memory interference. However, they are inaccurate, since they quantify the impact of interference at a per-request granularity, as we described in Chapters 1 and 4. The presence of a shared cache only makes the problem worse as the request stream of an application to main memory could be *completely different* depending on whether or not the application shares the cache with other applications. We strive to estimate an application' slowdown accurately in the presence of interference at both the shared cache and the main memory. Towards this end, we propose the Application Slowdown Model (ASM).

6.1 Overview of the Application Slowdown Model (ASM)

In contrast to prior works which quantify interference at a per-request granularity, ASM uses *aggregate request behavior* to quantify interference, based on the following observation.

6.1.1 Observation: Access rate as a proxy for performance

The performance of each application is proportional to the rate at which it accesses the shared cache.

Intuitively, an application can make progress when its data accesses are served. The faster its accesses are served, the faster it makes progress. In the steady state, the rate at which an application's accesses are served (service rate) is almost the same as the rate at which it generates accesses (access rate). Therefore, if an application can generate more accesses to the cache in a given period of time (higher access rate), then it can make more progress during that time (higher performance).

MISE observes that the performance of a *memory-bound application* is proportional to the rate at which its main memory accesses are served. However, this observation is stronger than MISE's observation because this observation relates performance to the shared cache access rate and not just main memory access rate, thereby accounting for the impact of both shared cache and main memory interference. Hence, it holds for a broader class of applications that are sensitive to cache capacity and/or main memory bandwidth, and not just memory-bound applications.

To validate our observation, we conducted an experiment in which we run each application of interest alongside a hog program on an Intel Core-i5 processor with 6MB shared cache. The cache and memory access behavior of the hog can be varied to cause different amounts of interference to the main program. Each application is run multiple times with the hog with different characteristics. During each run, we measure the performance and shared cache access rate of the application.

Figure 6.2 plots the results of our experiment for three applications from the SPEC CPU2006 suite [6]. The plot shows cache access rate vs. performance of the application normalized to when it is run alone. As our results indicate, the performance of each application is indeed proportional to the cache access rate of the application, validating our observation. We observed the same behavior for a wide range of applications.

ASM exploits our observation to estimate slowdown as a ratio of cache access rates, instead of as a ratio of performance.

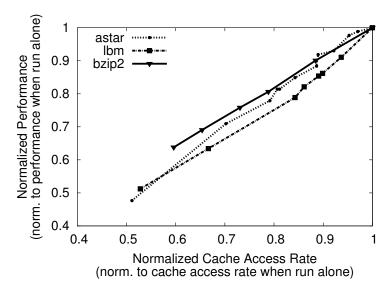


Figure 6.2: Cache access rate vs. performance

$$performance \propto cache-access-rate (CAR)$$

$$Slowdown = \frac{performance_{alone}}{performance_{shared}} = \frac{CAR_{alone}}{CAR_{shared}}$$

While CAR_{shared} / $performance_{shared}$ are both easy to measure. the challenge is in estimating $performance_{alone}$ or CAR_{alone} .

 CAR_{alone} vs. $performance_{alone}$. In order to estimate an application's slowdown during a given interval, prior works such as FST and PTCA estimate its alone execution time ($performance_{alone}$) by tracking the interference experienced by each of the application's requests served during this interval and subtracting these interference cycles from the application's shared execution time ($performance_{shared}$). This approach leads to inaccuracy, since estimating per-request interference is difficult due to the parallelism in the memory system. CAR_{alone} , on the other hand, can be estimated more accurately by exploiting the observation made by several prior works that applications' phase behavior does not change significantly over time scales on the order of a few million cycles (e.g., [103, 42]). Hence, CAR_{alone} can be estimated periodically over short time periods during which main memory interference is minimized (thereby implicitly accounting for memory level parallelism) and shared cache interference is quantified, rather than throughout execution. We

describe this in detail in the next section.

6.1.2 Challenge: Accurately Estimating *CAR*_{alone}

A naive way of estimating CAR_{alone} of an application periodically is to run the application by itself for short periods of time and measure CAR_{alone} . While such a scheme would eliminate main memory interference, it would not eliminate shared cache interference, since the caches cannot be warmed up at will in a short time duration. Hence, it is not possible to take this approach to estimate CAR_{alone} accurately. Therefore, ASM takes a hybrid approach to estimate CAR_{alone} for each application by 1) minimizing interference at the main memory, and 2) quantifying interference at the shared cache.

Minimizing main memory interference. ASM minimizes interference for each application at the main memory by simply giving each application's requests the highest priority in the memory controller periodically for short lengths of time, similar to MISE. This has two benefits. First, it eliminates most of the impact of main memory interference when ASM is estimating CAR_{alone} for the application (remaining minimal interference accounted for in Section 6.2.3). Second, it provides ASM an accurate estimate of the cache miss service time for the application in the absence of main memory interference. This estimate will be used in the next step, in quantifying shared cache interference for the application.

Quantifying shared cache interference. To quantify the effect of cache interference, we need to identify the excess cycles that are spent in serving shared cache misses that are *contention misses*—those that would have otherwise hit in the cache had the application run alone on the system. We use an auxiliary tag store for each application to first identify contention misses. Once we determine the aggregate number of contention misses, we use the average cache miss service time (computed in the previous step) and average cache hit service time to estimate the excess number of cycles spent serving the contention misses—essentially quantifying the effect of shared cache interference.

6.1.3 ASM vs. Prior Work

ASM is better than prior work due to three reasons. First, as we describe in Section 2.11 and in the beginning of this chapter, prior works aim to estimate the effect of main memory interference on each contention miss individually, which is difficult and inaccurate. In contrast, our approach eliminates most of the main memory interference for an application by giving the application's requests the highest priority, which also allows ASM to gather a good estimate of the *average cache miss service time*. Second, to quantify the effect of shared cache interference, ASM only needs to identify the *number* of contention misses, unlike prior approaches that need to determine whether or not every individual request is a contention miss. This makes ASM more amenable to hardware-overhead-reduction techniques like set sampling (more details in Sections 6.2.4 and 6.2.5). In other words, the error introduced by set sampling in estimating the number of contention misses is *far lower* than the error it introduces in estimating *the actual number of cycles by which each contention miss is delayed due to interference*. Third, as we describe in Section 7.1, ASM enables estimation of slowdowns for different cache allocations in a straightforward manner, which is non-trivial using prior models.

In summary, ASM estimates application slowdowns as a ratio of cache access rates. ASM overcomes the challenge of estimating CAR_{alone} by minimizing interference at the main memory and quantifying interference at the shared cache. In the next section, we describe the implementation of ASM.

6.2 Implementing ASM

ASM divides execution into multiple quanta, each of length Q cycles (a few million cycles). At the end of each quantum, ASM 1) measures CAR_{shared} , and 2) estimates CAR_{alone} for each application, and reports the slowdown of each application as the ratio of the application's CAR_{alone} and CAR_{shared} .

6.2.1 Measuring CAR_{shared}

Measuring CAR_{shared} for each application is fairly straightforward. ASM keeps a per-application counter that tracks the number of shared cache accesses for the application. The counter is cleared at the beginning of each quantum and is incremented whenever there is a new shared cache access for the application. At the end of each quantum, the CAR_{shared} for each application can be computed as

$$cache\text{-}access\text{-}rate_{\text{shared}} = \frac{\text{\# Shared Cache Accesses}}{Q}$$

6.2.2 Estimating CAR_{alone}

As we described in Section 6.1.2, during each quantum, ASM periodically estimates the CAR_{alone} of each application by minimizing interference at the main memory and quantifying the interference at the shared cache. Towards this end, ASM divides each quantum into epochs of length E cycles (thousands of cycles), similar to MISE. Each epoch is probabilistically assigned to one of the co-running applications. During each epoch, ASM collects information for the corresponding application that will later be used to estimate CAR_{alone} for the application. Each application has equal probability of being assigned an epoch. Assigning epochs to applications in a round-robin fashion could also achieve similar effects. However, we build mechanisms on top of ASM that allocate bandwidth to applications in a slowdown-aware manner (Section 7.2), similar to MISE-QoS and MISE-Fair. Therefore, in order to facilitate building such mechanisms on top of ASM, we employ a policy that probabilistically assigns an application to each epoch.

At the beginning of each epoch, ASM communicates the ID of the application assigned to the epoch to the memory controller. During that epoch, the memory controller gives the corresponding application's requests the highest priority in accessing main memory.

To track contention misses, ASM maintains an auxiliary tag store for each application that tracks the state of the cache had the application been running alone. The auxiliary tag store of an

Name	Definition
epoch-count	Number of epochs assigned to the application
epoch-hits	Total number of shared cache hits for the application during its assigned epochs
epoch-misses	Total number of shared cache misses for the application during its assigned epochs
epoch-hit-time	Number of cycles during which the application has at least one outstanding hit during its assigned epochs
epoch-miss-time	Number of cycles during which the application has at least one outstanding miss during its assigned epochs
epoch-ATS-hits	Number of auxiliary tag store hits for the application during its assigned epochs
epoch-ATS-misses	Number of auxiliary tag store misses for the application during its assigned epochs

Table 6.1: Quantities measured by ASM for each application to estimate CAR_{alone}

application holds the tag entries alone (not the data) of cache blocks. When a request from another application evicts an application's block from the shared cache, the tag entry corresponding to the evicted block still remains in the application's auxiliary tag store. Hence, the auxiliary tag store effectively tracks the state of the cache had the application been running alone on the system.

In this section, we will assume a full auxiliary tag store for ease of description. However, as we will describe in Section 6.2.4, our final implementation uses set sampling to significantly reduce the overhead of the auxiliary tag store with negligible loss in accuracy.

Table 6.1 lists the quantities that are measured by ASM for each application during the epochs that are assigned to the application. At the end of each quantum, ASM uses these quantities to estimate the CAR_{alone} of the application. These metrics can be measured using a counter for each quantity while the application is running with other applications.

The CAR_{alone} of an application is given by,

$$CAR_{\text{alone}} = \frac{\text{\# Requests served during application's epochs}}{\text{Time to serve above requests when run alone}}$$

$$= \frac{epoch\text{-}hits + epoch\text{-}misses}{(epoch\text{-}count * E) - epoch\text{-}excess\text{-}cycles}$$

where, epoch-count*E represents the actual time the system spent serving those requests from the application, and epoch-excess-cycles is the number of excess cycles spent serving the application's contention misses—those that would have been hits had the application run alone.

At a high level, for each contention miss, the system spends the time of serving a miss as opposed to a hit had the application been running alone. Therefore,

```
epoch-excess-cycles = (\# Contention Misses) \times (avg-miss-time - avg-hit-time)
```

where, *avg-miss-time* is the average miss service time and *avg-hit-time* is the average hit service time for the application for requests served during the application's epochs. Each of these terms can be computed using the quantities measured by ASM, as follows.

Contention Misses =
$$epoch$$
-ATS- $hits$ - $epoch$ - $hits$

Average Miss Service Time = $\frac{epoch$ - $miss$ - $time$
 $epoch$ - $misses$

Average Hit Service Time = $\frac{epoch$ - hit - $time$
 $epoch$ - $hits$

6.2.3 Accounting for Memory Queueing

During each epoch, when there are no requests from the highest priority application, the memory controller may schedule requests from other applications. If a high priority request arrives after another application's request is scheduled, it may be delayed. To address this problem, we apply a similar mechanism as the interference cycle estimation mechanism in MISE (Section 4.2.3), wherein ASM measures the number of queueing cycles for each application using a counter. A cycle is deemed a queueing cycle if a request from the highest priority application is outstanding and the previous command issued by the memory controller was from another application. At the end of each quantum, the counter represents the queueing delay for all *epoch-misses*. However, since ASM has already accounted for the queueing delay of the contention misses during its previous estimate by removing the *epoch-excess-cycles* taken to serve contention misses, it only needs to account for the queueing delay for the remaining true misses, i.e., *epoch-ATS-misses*. In order to

do this, ASM computes the average queueing cycle for each miss from the application.

$$avg\text{-}queueing\text{-}delay = \frac{\text{# queueing cycles}}{epoch\text{-}misses}$$

and computes its final CAR_{alone} estimate as

$$CAR_{alone} = \frac{epoch-hits + epoch-misses}{(epoch-count * E) - epoch-excess-cycles - (epoch-ATS-misses * avg-queueing-delay)}$$

6.2.4 Sampling the Auxiliary Tag Store

As we mentioned before, in our final implementation, we use set sampling to reduce the overhead of the auxiliary tag store (ATS). Using this approach, the ATS is maintained only for a few sampled sets. The only two quantities that are affected by sampling are *epoch-ATS-hits* and *epoch-ATS-misses*. With sampling enabled, we first measure the fraction of hits/misses in the sampled ATS. We then compute *epoch-ATS-hits/epoch-ATS-misses* as a product of the hit/miss fraction with the total number of cache accesses.

$$epoch\text{-}ATS\text{-}hits = ats\text{-}hit\text{-}fraction \times epoch\text{-}accesses$$
 $epoch\text{-}ATS\text{-}misses = ats\text{-}miss\text{-}fraction \times epoch\text{-}accesses$

where epoch-accesses = epoch-hits + epoch-misses

6.2.5 Hardware Cost

ASM tracks the seven quantities in Table 6.1 and # queueing cycles using registers. We find that using a four byte register for each of these counters is more than sufficient for the values they keep track of. Hence, the counter overhead is 32 bytes for each application. In addition to these counters, an auxiliary tag store (ATS) is maintained for each application. The ATS size depends on the number of sets that are sampled. For 64 sampled sets and 16 ways per set, assuming four bytes for each entry, the overhead is 4KB *per-application*, which is 0.2% the size of a 2MB cache (used in our main evaluations).

6.3 Methodology

System Configuration. We model the main memory system using a cycle-level in-house DDR3-SDRAM simulator. We validated the simulator against DRAMSim2 [98] and Micron's behavioral Verilog model [80]. We integrate our DRAM simulator with an in-house simulator that models out-of-order cores with a Pin [73] frontend. Each system consists of a per-core private L1 cache and a shared L2 cache. Table 6.2 lists the main system parameters. Our main evaluations use a 4-core system with a 2MB shared cache and 1-channel main memory.

Processor	4-16 cores, 5.3GHz, 3-wide issue, 128-entry instruction window	
L1 cache	64KB, private, 4-way associative, LRU, line size = 64B, latency = 1 cycle	
Last-level cache	1MB-4MB, shared, 16-way associative, LRU, line size = 64B, latency = 20 cycles	
Memory controller	128-entry request buffer per controller, FR-FCFS [97] scheduling policy	
Main Memory	DDR3-1333 (10-10-10) [79], 1-4 channels, 1 rank/channel, 8 banks/rank, 8KB rows	

Table 6.2: Configuration of the simulated system

Workloads. For our multiprogrammed workloads, we use applications from the SPEC CPU2006 [6] and NAS Parallel Benchmark [5] suites (run single-threaded). We construct workloads with varying memory intensity—applications for each workload are chosen randomly. We run each workload for 100 million cycles. In all, we present results for 100 4-core, 100 8-core and 100 16-core workloads.

Metrics. We use average error to compare the accuracy of ASM and previously proposed models (similar to MISE). We compute slowdown estimation error for each application, at the end of every quantum (Q), as the absolute value of

$$Error = \frac{Estimated\ Slowdown - Actual\ Slowdown}{Actual\ Slowdown} \times 100\%$$

$$Actual Slowdown = \frac{IPC_{alone}}{IPC_{shared}}$$

We compute IPC_{alone} for the same amount of work as the shared run for each quantum. For each application, we compute the average slowdown estimation error across all quanta in a workload run and then compute the average across all occurrences of the application in all of our workloads.

Parameters. We compare ASM with two previous slowdown estimation models: Fairness via Source Throttling (FST) [27] and Per-Thread Cycle Accounting (PTCA) [25]. For ASM, we set the quantum length (Q) to 5,000,000 cycles and the epoch length (E) to 10,000 cycles. For ASM and PTCA, we present results both with sampled and unsampled auxiliary tag stores (ATS). For FST, we present results with various pollution filter sizes that match the size of the ATS. Section 6.4.5 evaluates the sensitivity of ASM to sampling, quantum and epoch lengths.

6.4 Evaluation of the Model

6.4.1 Slowdown Estimation Accuracy

Figure 6.3 compares the average slowdown estimation error from FST, PTCA, and ASM, with no sampling in the auxiliary tag store for PTCA and ASM, and equal-overhead pollution filter for FST. The benchmarks on the left are from SPEC CPU2006 suite and those on the right are from NAS benchmark suite. Benchmarks within each suite are sorted based on memory intensity. Figure 6.4 presents the corresponding results with a sampled auxiliary tag store (64 cache sets) for PTCA and ASM, and an equal-size pollution filter for FST.

We draw three major conclusions. First, even without sampling, ASM has significantly lower slowdown estimation error (9%) compared to FST (18.5%) and PTCA (14.7%) (error in estimating $perf_{alone}$ is very similar). This is because, as described in Section 6.2, prior works attempt to quantify the effect of interference on a per-request basis, which is inherently difficult and inaccurate given the abundant parallelism in the memory subsystem. ASM, in contrast, uses aggregate request

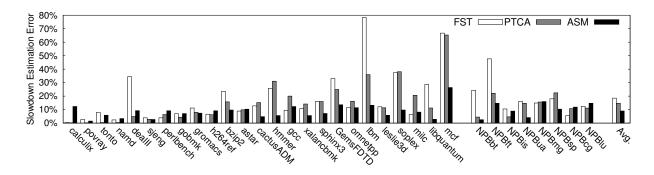


Figure 6.3: Slowdown estimation accuracy with no sampling

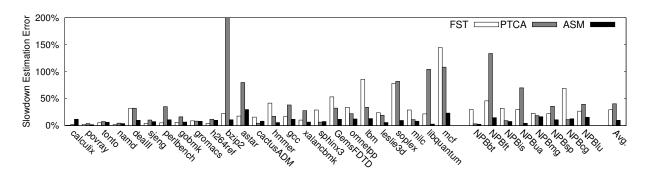


Figure 6.4: Slowdown estimation accuracy with sampling

behavior to quantify the effect of interference, and hence is more accurate. Our error estimates for PTCA are higher than what is reported in their paper [25]. This is because they use first-come-first-served scheduling at the memory controller. It is easier to estimate the effect of interference using this policy than with the FR-FCFS [97] policy which can dynamically reorder requests from different applications.

Second, sampling the auxiliary tag store and reducing the size of the pollution filter significantly increase the slowdown estimation error of PTCA and FST respectively, while it has negligible impact on the slowdown estimation error of ASM. PTCA's error increases from 14.7% to 40.4% and FST's error increases from 18.5% to 29.4%, whereas ASM's error increases from 9% to only 9.9%. PTCA's error increases from sampling is because it estimates the number of cycles by which each contention miss (from the sampled sets) is delayed, and scales up this number to the entire cache. However, since different requests may experience different levels of interference, this *scaling* introduces more error in PTCA's estimates. FST's slowdown estimation error also increases from

sampling, but the increase is not as significant as PTCA's increase from sampling, because it uses a pollution filter that is implemented using a Bloom filter [15], which is robust to size reductions. ASM's slowdown estimation error does not increase much from sampling, since the slowdown of an application is estimated only when an application has highest priority and is experiencing minimal interference at the main memory. Quantifying the impact of shared cache interference using aggregate contention miss counts and average high priority miss service time estimates, is easier and more accurate when an application's memory interference is minimized, rather than tracking per-request interference when an application is experiencing interference at both the shared cache and main memory. Section 6.4.5 presents more detailed evaluations demonstrating the impact of sampling.

Third, FST and PTCA's slowdown estimates are particularly inaccurate for applications with high memory intensity (e.g., *soplex*, *libquantum*, *mcf*) and high cache sensitivity (e.g., *NPBft*, *dealII*, *bzip2*). This is because applications with high memory intensity generate a large number of requests to memory, and accurately modeling the overlap in service of such large number of requests is difficult, resulting in inaccurate slowdown estimates. Similarly, an application with high cache sensitivity is severely affected by shared cache interference. Hence, the request streams to main memory of the application will be drastically different when it is run alone vs. when it shares the cache with other applications. This makes it hard to estimate per-request interference. ASM simplifies the problem by minimizing main memory interference and *tracking aggregate rather than per-request behavior when memory interference is minimized, resulting in significantly lower error than prior work for applications with high memory intensity and/or cache sensitivity.*

In summary, with reasonable hardware overhead, ASM estimates slowdowns more accurately than prior work and is more robust to applications with varying access behaviors.

6.4.2 Distribution of Slowdown Estimation Error

Figure 6.5 shows a distribution of slowdown estimation error for FST, PTCA (unsampled) and ASM (sampled), across all the 400 instances of different applications in our 100 4-core workloads. The x-axis shows error ranges and the y-axis shows what fraction of points lie in each range. Two observations are in order. First, 95.25% of ASM's slowdown estimates have an error less than 20%, whereas only 76.25% and 79.25% of FST and PTCA's estimates respectively lie within the 20% mark. Second, ASM's maximum error is only 36%, while FST and PTCA have maximum errors of 133% and 87% respectively. We observe that ASM's maximum error is for *astar*, which has moderate memory intensity. When *astar* is run with other higher intensity applications, it is difficult to account for memory queueing accurately for *astar*, despite employing the technique described in Section 6.2.3, leading to inaccuracy. The highest errors for FST/PTCA are for *lbm/mcf* respectively, which are among the most memory-intensive of the applications we evaluate. As described in Section 6.4.1, the request overlap when run alone vs. together is particularly dissimilar for such applications, making it difficult to estimate alone behavior accurately by tracking perrequest interference. We conclude that ASM's slowdown estimates have much lower variance than FST and PTCA's estimates and are more robust.

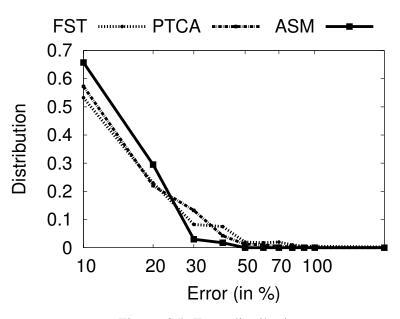


Figure 6.5: Error distribution

6.4.3 Impact of Prefetching

Figure 6.6 shows the average slowdown estimation error for FST, PTCA and ASM, across 100 4-core workloads (unsampled), with a stride prefetcher [12] of degree four. ASM achieves a significantly low error of 7.5%, compared to 20% and 15% for FST and PTCA respectively. ASM's error reduces compared to not employing a prefetcher, since memory interference induced stalls reduce with prefetching, thereby reducing the amount of interference whose impact on slowdowns needs to be estimated. This reduction in interference is true for FST and PTCA as well. However, their error increases slightly compared to not employing a prefetcher, since they estimate interference at a per-request granularity. The introduction of prefetch requests causes more disruption and hard-to-estimate overlap behavior among requests going to main memory, making it even more difficult to estimate interference at a per-request granularity. In contrast, ASM uses aggregate request behavior to estimate slowdowns, which is more robust, resulting in more accurate slowdown estimates with prefetching.

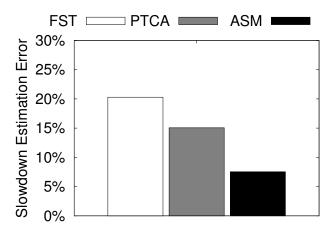


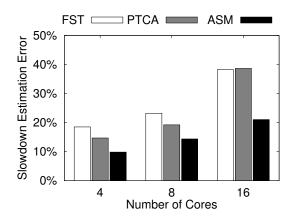
Figure 6.6: Prefetching impact

6.4.4 Sensitivity to System Parameters

Core Count. Figure 6.7 presents the sensitivity of slowdown estimates from FST, PTCA and ASM to the number of cores. Since PTCA and FST's slowdown estimation error degrades significantly

with sampling, for all studies from now on, we present results for prior works with no sampling. However, for ASM, we still present results with a sampled auxiliary tag store. We evaluate 100 workloads for each core count. We draw two conclusions. First, ASM's slowdown estimates are significantly more accurate than slowdown estimates from FST and PTCA across all core counts. Second, ASM's accuracy gains over FST and PTCA increase with increasing core count. As core count increases, interference at the shared cache and main memory increases and consequently, request behavior at the shared cache and main memory is even more different from alone run behavior. ASM tackles this problem by tracking aggregate request behavior, thereby scaling more effectively to larger systems with more number of cores.

Cache Capacity. Figure 6.8 shows the sensitivity of slowdown estimates from ASM and previous schemes to cache capacity across all our 4-core workloads. ASM's slowdown estimates are significantly more accurate than slowdown estimates from FST and PTCA, across all cache capacities.



FST PTCA ASM

30%

10

25%

15%

10

10%

1MB

2MB

Cache Capacity

ASM

4MB

Figure 6.7: Sensitivity to core count

Figure 6.8: Sensitivity to cache capacity

6.4.5 Sensitivity to Algorithm Parameters

ATS/Pollution Filter Size. As we already explained in Section 6.4.1, ASM is robust to reduction in the size of the auxiliary tag store (ATS). In contrast, FST and PTCA are significantly affected when the size of the pollution filter and ATS respectively are reduced. Figure 6.9 illustrates this further by plotting the sensitivity of slowdown estimates from ASM, FST and PTCA to size of the

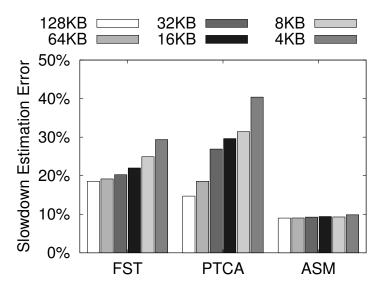


Figure 6.9: Sensitivity to ATS size

auxiliary tag store (ATS)/pollution filter. The left most bar for PTCA and ASM corresponds to no sampling (128KB ATS) and as we move to the right, we decrease the number of sampled sets. The right most bar corresponds to 64 sampled sets (4KB ATS). For FST, we set the size of the pollution filter to be the same as the corresponding ATS. As expected, varying the size of the ATS has no visible impact on the estimation error of ASM, whereas the estimation error of FST and PTCA increase with more aggressive sampling.

Epoch and Quantum Lengths. Table 6.3 shows the average slowdown estimation error, across all our workloads, for different values of the quantum (Q) and epoch lengths (E). As the table shows, the estimation error increases with decreasing quantum length and increasing epoch length. This is because the number of epochs (Q/E) decreases as quantum length (Q) decreases and/or epoch length (E) increases. With fewer epochs, certain applications may not be assigned enough epochs to enable ASM to reliably estimate their CAR_{alone} . For our main evaluations, we use a quantum length of 5,000,000 cycles and epoch length of 10,000 cycles.

Epoch Length Quantum Length	10000	50000	100000
1000000	12%	14%	16.6%
5000000	9.9%	10.6%	11.5%
10000000	9.2%	9.9%	10.5%

Table 6.3: Sensitivity to epoch and quantum lengths

6.5 Summary

We present the Application Slowdown Model (ASM) to estimate the slowdowns of applications running concurrently on a multicore system due to *both* shared cache and main memory interference. We observe that the performance of each application is proportional to the rate at which the application accesses the shared cache. ASM exploits this observation to quantify interference using the aggregate request behavior of each application, by minimizing interference at the main memory and quantifying interference at the shared cache. As a result, ASM estimates slowdown more accurately than prior works, which rely on quantifying interference at a much finer per-request granularity.

Chapter 7

Applications of ASM

ASM's ability to estimate application slowdowns due to both shared cache and main memory interference can be leveraged to build various hardware, software and hardware-software-cooperative slowdown-aware resource management mechanisms to improve performance, fairness, and provide soft slowdown guarantees. Furthermore, accurate slowdown estimates can be used to drive fair pricing schemes based on slowdowns, rather than just resource allocation or virtual machine migration, in a cloud computing setting [3, 1]. We explore five such use cases of ASM, in this chapter.

7.1 ASM Cache Partitioning (ASM-Cache)

ASM-Cache partitions the shared cache capacity among applications with the goal of minimizing slowdown. The basic idea is to allocate more cache ways to applications whose slowdowns reduce the most when given additional cache capacity.

7.1.1 Mechanism

ASM-Cache consists of two main components. First, to partition the cache in a slowdown-aware manner, we estimate the slowdown of each application when the application is given different number of cache ways. Next, we determine the cache way allocation for each application based on the slowdown estimates using a mechanism similar to Utility-based Cache Partitioning [95].

Slowdown Estimation. Using the observation described in Section 6.1, we estimate slowdown of an application when it is allocated n ways as

$$slowdown_n = \frac{CAR_{\text{alone}}}{CAR_n}$$

where, CAR_n is the cache access rate of the application when n ways are allocated for the application. We estimate CAR_{alone} using the mechanism described in Section 6.2. While CAR_n can be estimated by measuring it while giving all possible way allocations to each application, such an approach is expensive and detrimental to performance as the search space is huge. Therefore, we propose to estimate CAR_n using a mechanism similar to estimating CAR_{alone} .

Let *quantum-hits* and *quantum-misses* be the number of shared cache hits and misses for the application during a quantum. At the end of the quantum,

$$CAR_n = \frac{quantum\text{-}hits + quantum\text{-}misses}{\text{\# Cycles to serve above accesses with } n \text{ ways}}$$

The challenge is in estimating the denominator, i.e., the number of cycles taken to serve an application's shared cache accesses during the quantum, if the application had been given n ways. To estimate this, we first determine the number of shared cache accesses that would have hit in the cache had the application been given n ways (quantum-hits_n). This can be directly obtained from the auxiliary tag store. (We use a sampling auxiliary tag store and scale up the sampled quantum-hits_n value using the mechanism described in Section 6.2.4.)

There are three cases: 1) $quantum-hits_n = quantum-hits_n$ 2) $quantum-hits_n > quantum-hits$, and 3) $quantum-hits_n < quantum-hits$. In the first case, when the number of hits with n ways is the same as the number of hits during the quantum, we expect the system to take the same number of

cycles to serve the requests even with n ways, i.e., Q cycles. In the second case, when there are more hits with n ways, we expect the system to serve the requests in fewer than Q cycles. Finally, in the third case, when there are fewer hits with n ways, we expect the system to take more than Q cycles to serve the requests. Let $\Delta hits$ denote $quantum-hits_n-quantum-hits$. If quantum-hit-time and quantum-miss-time are the average cache hit service time and average cache miss service time for the accesses of the application during the quantum, we estimate the number of cycles to serve the requests with n ways as,

$$cycles_n = Q - \Delta hits(quantum-miss-time - quantum-hit-time)$$

wherein we remove/add the estimated excess cycles spent in serving the additional hits/misses respectively for the application with n ways. Hence, CAR_n is,

$$\frac{\textit{quantum-hits} + \textit{quantum-misses}}{Q - \Delta \textit{hits}(\textit{quantum-miss-time} - \textit{quantum-hit-time})}$$

It is important to note that extending ASM to estimate application slowdowns for different possible cache allocations is straightforward since we use aggregate cache access rates to estimate slowdowns. Cache access rates for different cache capacity allocations can be estimated in a straightforward manner. In contrast, extending previous slowdown estimation techniques such as FST and PTCA to estimate slowdowns for different possible cache allocations would require estimating if every individual request would have been a hit/miss for every possible cache allocation, which is non-trivial.

Cache Partitioning. Once we have each application's slowdown estimates for different way allocations, we use the look-ahead algorithm used in Utility-based Cache Partitioning (UCP) [95] to partition the cache ways such that the overall slowdown is minimized. Similar to the marginal miss utility (used by UCP), we define marginal slowdown utility as the decrease in slowdown per extra allocated way. Specifically, for an application with a current allocation of n ways, the marginal slowdown utility of allocating k additional ways is,

Slowdown-Utility_n^{n+k} =
$$\frac{slowdown_n - slowdown_{n+k}}{k}$$

Starting from zero ways for each application, the marginal slowdown utility is computed for all

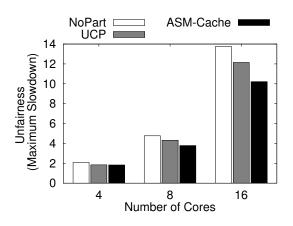
possible way allocations for all applications. The application that has maximum slowdown utility for a certain allocation is given those number of ways. This process is repeated until all ways are allocated. For more details on the partitioning algorithm, please refer to the look-ahead algorithm presented in [95].

7.1.2 Evaluation

Figure 7.1 compares the system performance and fairness of ASM-Cache against a baseline that employs no cache partitioning (NoPart) and utility-based cache partitioning (UCP) [95], for different core counts. We simulate 100 workloads for each core count. We use the harmonic speedup metric to measure system performance and the maximum slowdown metric to measure unfairness. Three observations are in order. First, ASM-Cache provides significantly better fairness and comparable/better performance across all core counts, compared to UCP. This is because ASM-Cache explicitly takes into account application slowdowns in performing cache allocation, whereas UCP uses miss counts as a proxy for performance. Second, ASM-Cache's gains increase with increasing core count, reducing unfairness by 12.5% on the 8-core system and reducing unfairness by 15.8% and improving performance by 5.8% on the 16-core system. This is because contention for cache capacity increases with increasing core count, offering more opportunity for ASM-Cache to mitigate unfair application slowdowns. Third, we see significant fairness improvements of 12.5% with a larger (4 MB) cache, on a 16-core system (plots not presented due to space constraints). We conclude that accurate slowdown estimates from ASM can enable effective cache partitioning among contending applications, thereby improving fairness and performance.

7.2 ASM Memory Bandwidth Partitioning

In this section, we present ASM Memory Bandwidth Partitioning (ASM-Mem), a scheme to partition memory bandwidth among applications, based on slowdown estimates from ASM, with the



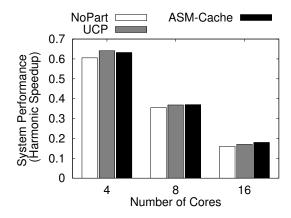


Figure 7.1: ASM-Cache: Fairness and performance

goal of improving fairness. The basic idea behind ASM-Mem is to allocate bandwidth to each application proportional to its estimated slowdown, such that applications that have higher slowdowns are given more bandwidth.

7.2.1 Mechanism

ASM is used to estimate all applications' slowdowns at the end of every quantum, Q. These slowdown estimates are then used to determine the bandwidth allocation of each application. Specifically, the probability with which an epoch is assigned to an application is proportional to its estimated slowdown. The higher the slowdown of the application, the higher the probability that each epoch is assigned to the application. For an application A_i , probability that an epoch is assigned to the application is given by,

Probability of assigning an epoch to
$$A_i = \frac{slowdown(A_i)}{\sum_k slowdown(A_k)}$$

At the beginning of each epoch, the epoch is assigned to one of the applications based on the above probability distribution and requests of the corresponding application are prioritized over other requests during that epoch, at the memory controller.

7.2.2 Evaluation

We compare ASM-Mem with three previously proposed memory schedulers, FRFCFS, PARBS and TCM. FRFCFS [97, 129] is an application-unaware scheduler that prioritizes row-buffer hits (to maximize bandwidth utilization) and older requests (for forward progress). FRFCFS tends to unfairly slow down applications with low row-buffer locality and low memory intensity. To tackle this problem, application-aware schedulers such as PARBS [87] and TCM [61] have been proposed that reorder applications' requests at the memory controller, based on their access characteristics.

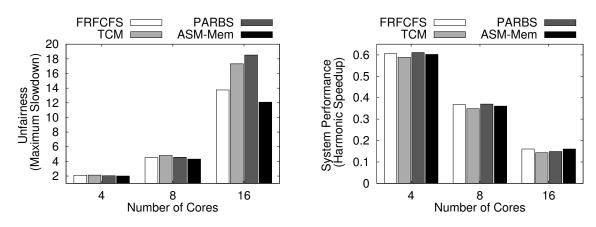


Figure 7.2: ASM-Mem: Fairness and performance

Figure 7.2 shows the fairness and performance of ASM-Mem, FRFCFS, PARBS and TCM, for three core counts, averaged over 100 workloads for each core count. We draw three major observations. First, ASM-Mem achieves better fairness than the three previously proposed scheduling policies, while achieving comparable/better performance. This is because ASM-Mem directly uses ASM's slowdown estimates to allocate more bandwidth to highly slowed down applications, while previous works employ metrics such as memory intensity and row-buffer locality that are proxies for performance/slowdown. Second, ASM-Mem's gains increase as the number of cores increases, achieving 5.5% and 12% improvement in fairness on the 8- and 16-core systems respectively. Third, we see fairness gains on systems with larger channel counts as well – 6% on a 16-core 2-channel system (do not plots due to space constraints). We conclude that ASM-Mem is effective in mitigating interference between applications at the main memory, thereby improving fairness.

7.2.3 Combining ASM-Cache and ASM-Mem

We combine ASM-Cache and ASM-Mem to build a coordinated cache-memory management scheme. ASM-Cache-Mem performs cache partitioning using ASM-Cache and conveys the slow-down estimated by ASM-Cache for each application (corresponding to its cache way allocation) to the memory controller. The memory controller uses these slowdowns to partition memory bandwidth across applications using ASM-Mem. Figure 7.3 compares ASM-Cache-Mem with combinations of FRFCFS, PARBS and TCM with UCP, across 100 16-core workloads with 4MB shared cache and 1/2 memory channels. ASM-Cache-Mem improves fairness by 14.6%/8.8% on the 1/2 channel systems respectively, compared to the fairest previous mechanism (FRFCFS+UCP), while achieving performance within 1% of the highest performing previous combination (PARBS+UCP). We conclude that ASM-Cache-Mem is effective in mitigating interference at both the shared cache and main memory, achieving significantly better fairness than combining previously proposed cache partitioning/memory scheduling schemes.

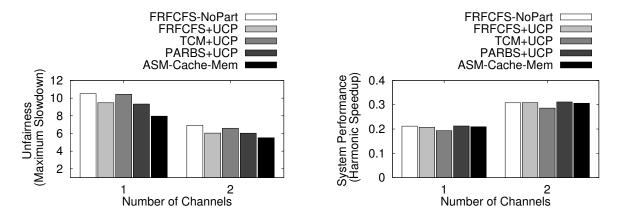


Figure 7.3: Combining ASM-Cache and ASM-Mem

7.3 Providing Soft Slowdown Guarantees

In a multi core system, multiple applications are consolidated on the same system. In such systems, ASM's slowdown estimates can be leveraged to *bound the application slowdowns*.

Figure 7.4 shows the slowdowns of four applications in a workload using a naive cache allocation scheme and a slowdown-aware scheme based on ASM. The goal is to achieve a specified slowdown bound for the first application, *h264ref*. The Naive-QoS scheme, which is unaware of application slowdowns, allocates all caches ways to *h264ref*, the application of interest. ASM-QoS, on the other hand, allocates just enough cache ways to the application of interest, *h264ref*, such that a specific slowdown bound (indicated by X in ASM-QoS-X) is met. Such a scheme is enabled by ASM's ability to estimate slowdowns for all possible cache allocations (Section 7.1). Naive-QoS minimizes *h264ref*'s slowdown enabling it to meet any slowdown bound greater than 2.17. However, it does so at the cost of slowing down other applications significantly. ASM-QoS, on the other hand, allocates just enough cache ways to *h264ref* such that it meets the specified bound, while also reducing slowdowns for the other three applications, *mcf*, *sphinx3* and *soplex*, compared to Naive-QoS, thereby improving overall performance significantly (15%/20% for ASM-QoS-2.5/ASM-QoS-4 over Naive-QoS).

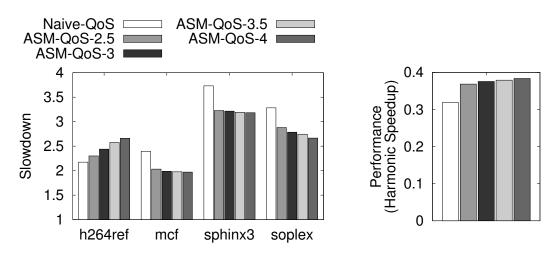


Figure 7.4: ASM-QoS: Slowdowns and performance

This is one example policy that leverages ASM's slowdown estimates to partition the shared cache capacity to achieve a specific slowdown bound. More sophisticated schemes can be built on top of ASM's slowdown estimates that control the allocation of *both* memory bandwidth and cache capacity such that different applications' slowdown bounds are met, while still achieving high overall system performance. We propose to explore such schemes as part of future work.

7.4 Fair Pricing in Cloud Systems

Applications from different users could be consolidated onto the same machine in a cloud server cluster. Pricing schemes in cloud systems bill users based on CPU core, memory/storage capacity allocation and run length of a job [4, 2]. However, they do not account for interference at the cache and main memory. For instance, when two jobs A and B are run together on the same system, job A runs for three hours due to cache/memory interference from job B, but would have run for only an hour, had it been run alone. In this scenario, accurate slowdown estimates from ASM can enable pricing based on how much an application is slowed down due to interference (especially since profiling every application to get alone run times is not feasible). In the example above, ASM would estimate job A's slowdown to be 3x, enabling the user to be billed for only one hour, as against three hours with a scheme that bills based only on resource allocation and run time.

7.5 Migration and Admission Control

ASM's slowdown estimates could be leveraged by the system software to make migration and admission control decisions. Previous works monitor different metrics such as cache misses, memory bandwidth utilization across machines in a cluster and and migrate applications across machines based on these metrics [112, 72, 96, 118]. While such metrics serve as proxies for interference, accurate slowdown estimates are a direct measure of the impact of interference on performance. Hence, periodically communicating slowdown estimates from ASM to the system software could enable better migration decisions. For instance, the system software could migrate applications away from machines on which slowdowns are very high or it could perform admission control and prevent new applications from being scheduled on machines where currently running applications are experiencing significant slowdowns.

7.6 Summary

We present several use cases/mechanisms that can leverage accurate slowdown estimates from ASM, towards different goals such as achieving high fairness, system performance and providing soft slowdown guarantees. Our evaluations show that several of these mechanisms improve fairness/performance over state-of-the-art schemes, thereby demonstrating the effectiveness of ASM in enabling higher and more controllable performance. We conclude that ASM is a promising substrate that can enable the design of effective mechanisms to estimate and control application slowdowns in modern and future multicore systems.

Chapter 8

Conclusions and Future Directions

8.1 Conclusions

In a multicore system, interference between applications at shared resources is a major challenge and degrades both overall system performance and fairness and individual application performance. Furthermore, as we showed in Chapter 1, an application's performance varies depending on the co-running applications and the amount of available shared resources in a system.

Several previous works have tackled the problem of memory interference mitigation, with the goal of achieving high performance, with the prevalent direction being memory request scheduling. State-of-the-art memory schedulers rank individual applications with a total order based on their memory access characteristics. Such a total order based ranking scheme increases hardware complexity significantly, to the point that the scheduler cannot always meet the fast command scheduling requirements of state-of-the-art DDR protocols. Furthermore, employing a total order ranking across individual applications also causes unfair application slowdowns, as we demonstrated in Chapter 3.

We presented the Blacklisting memory scheduler (BLISS) in Chapter 3, that tackles these short-comings of previous schedulers and achieves high performance and fairness, while incurring low

hardware complexity. BLISS does so based on two new observations. First, it is sufficient to i) separate applications into *only two* groups, one containing applications that are vulnerable to interference and another containing applications that cause interference, and ii) prioritize requests of the *vulnerable-to-interference* group over the requests of the *interference-causing* group. Second, we observe the applications can be classified as *interference-causing* or *vulnerable* by simply monitoring the number of consecutive requests served from an application in a short time interval.

While BLISS is able to achieve high performance, it does not tackle the problem of providing performance guarantees in the presence of shared resource interference. Specifically, while BLISS mitigates application slowdowns, it cannot precisely quantify and control application slowdowns. Towards achieving the goal of quantifying and controlling slowdowns, we presented a model to accurately estimate application slowdowns in the presence of memory interference in Chapter 4. The Memory Interference induced Slowdown Estimation (MISE) model estimates application slowdowns based on the observation that a memory-bound application's performance is roughly proportional to the rate at which its memory requests are served. This enables estimating slowdown as a ratio of request service rates. The alone-request-service-rate of an application can be estimated by giving its requests highest priority in accessing main memory.

Accurate slowdown estimates from the MISE model can be leveraged to drive various hardware, software and hardware-software cooperative resource management techniques that strive to achieve high performance, fairness and provide performance guarantees. We demonstrate two such use cases of the MISE model in Chapter 5, one that bounds the slowdown of critical applications in a workload, while also optimizing for overall system performance and another that minimizes slowdowns across all applications in a workload.

The MISE model estimates slowdown accurately in the presence of main memory interference, but does not take into account contention for shared cache capacity. The Application Slowdown Model (ASM) that we presented in Chapter6 takes into account shared cache capacity interference, in addition to memory bandwidth interference. ASM observes that an application's performance

is roughly proportional to the rate at which it accesses the shared cache. This observation is more general than MISE's observation that holds only for memory-bound applications. ASM exploits this observation to estimate slowdown as a ratio of cache access rates and estimates alone-cache-access-rate by minimizing interference at the main memory and quantifying interference at the shared cache. Slowdown estimates from ASM can enable various resource management techniques to manage both the shared cache and main memory. We discuss and evaluate several such techniques in Chapter 7, demonstrating the effectiveness of ASM in estimating and controlling application slowdowns.

We believe the mechanisms and models we proposed in this thesis could have wide applicability both in terms of being effective in achieving high and controllable performance and also in terms of inspiring future research. Furthermore, beyond the models and mechanisms, the key principles and ideas that we conceive and employ in building our mechanisms could have applicability and impact in several different contexts. Specifically,

- The principle of using request service/access rate as a proxy for performance is a general
 observation that would hold in any closed loop system. This principle can be applied to
 manage contention and estimate interference-induced slowdowns in the context of other resources such as storage and network too, besides at the shared cache and main memory.
- The notion of achieving interference mitigation by simply classifying applications into two groups, rather than employing a full ordered ranking across all applications can be applied in the context of managing contention at other resources too.

8.2 Future Research Directions

Our models, mechanisms and principles can inspire future research in multiple different directions. We describe some potential research directions in the next sections.

8.2.1 Leveraging Slowdown Estimates for Cluster Management

Slowdown estimates from our models can be leveraged to drive various resource management policies. The hardware resource management policies that we presented and evaluated in Chapters 5 and 7 partition resources such as caches and main memory bandwidth on a single node. Especially in the context of providing soft slowdown guarantees, such a node-level management policy might not be able to meet the required slowdown bounds/performance requirements. In this scenario, communicating the slowdown estimates to the system software/hypervisor can enable various application/virtual machine migration and admission control policies.

We have built one such policy that employs a simple linear model that relates performance of an application to its memory bandwidth consumption to detect contention and drive virtual machine migration decisions in our VEE 2015 paper [118] (part of Hui Wang's PhD thesis). This policy strives to achieve high performance.

We believe there is ample scope to explore and build several more virtual cluster management policies that exploit slowdown estimates to achieve various different goals such as meeting performance guarantees, improving system fairness etc. both in real systems and in the simulation realm. For instance, we were relatively constrained by what counters are available in existing systems when designing our model and virtual machine migration policy. The new Haswell machines provide more counters and support for monitoring and managing the shared cache capacity. This would enable more effective cluster management policies and would also enable combining cluster management policies with resource allocation policies.

8.2.2 Performance Guarantees in Heterogeneous Systems

While the focus of this thesis was on providing soft performance guarantees in the context of homogeneous multicore systems, meeting different kinds of performance requirements in heterogeneous systems with different kinds of agents is an important research problem. We have explored this

problem in the context of SoC systems with different agents such as CPU cores, GPUs and hardware accelerators [114]. Our goal in this work is to meet the deadlines/frame rate requirements of hardware accelerators and GPUs, while still achieving high CPU performance.

We believe there are several interesting and unsolved problems and challenges in this space. For instance, different agents could have different kinds of performance requirements in a heterogeneous system. Some agents might need to meet deadlines, whereas other agents might have requirements on resources such as memory bandwidth, while agents such as CPU cores might have slowdown/latency requirements.

The design of a memory system and a memory controller that is able to take into account the different and often, conflicting requirements of different agents and applications is a significant challenge. Furthermore, building a memory system that can take in such requirements and strive to meet them in a general manner and not be limited by the specific configuration of the agents and the system is an even bigger challenge. We believe this is a rich area with ample scope for future exploration.

8.2.3 Integration of Memory Interference Mitigation Techniques

The main focus of this thesis was on mitigating and quantifying memory interference with the goal of building better resource management and allocation techniques. This thesis focused heavily on memory request scheduling to perform slowdown estimation and resource management (e.g., BLISS, MISE and the mechanisms built on top of MISE). However, as mentioned in Section 2.4, there are several other approaches to mitigate memory interference. For instance, we have explored memory channel partitioning [84]. Other previous works have proposed bank partitioning [50, 71, 122], interleaving [53], source throttling [27, 20, 91, 90].

These different approaches could be effectively combined together rather than relying on one approach, to address the memory interference problem, as we discuss in our papers describing the challenges in the main memory system [85, 88]. For instance, channel partitioning maps applica-

tions' data onto different channels depending on their access patterns. In this context, the memory request scheduling policy could be tailored to better match the access characteristics of the specific applications that are mapped to the channel. We briefly explored this idea in our work on memory channel partitioning [84] (part of Sai Prashanth Muralidhara's thesis). However, there is plenty of scope to explore this further. In fact, this could lead to the notion of programmable memory controllers, where the memory request scheduling policy can be tuned at run time, depending on the workload.

The address interleaving policy heavily influences the row-buffer locality and bank-level parallelism of different applications' accesses. Hence, co-design of the address interleaving policy along with the memory scheduling policy can enable a memory controller design that is more amenable to the access characteristics of different applications, given a specific address interleaving policy.

We expand more on some of these challenges in [88, 85]. We classify resource management techniques into dumb vs. smart resource techniques. Dumb resources do not have the intelligence to manage themselves and rely on a centralized agent to manage and allocate them. Smart resources have the intelligence to manage and control their own allocation. We discuss the trade-offs involved in the design and effectiveness of these different kinds of techniques and the challenges in combining them effectively.

The interactions between these different memory interference mitigation techniques offer a wide range of different choices and opportunities to design a memory system that leverages these different degrees of freedom in a synergistic manner. Hence, we believe this is an important and promising direction for future exploration.

8.2.4 Resource Management for Multithreaded Applications

This thesis focused predominantly on estimating and managing contention between multiple singlethreaded applications when they are run together on a system. The problem of managing contention between different threads in a multithreaded application and between multiple multithreaded applications is an important challenge.

Multiple threads in a multithreaded application work towards achieving a common goal. This is a different scenario than when multiple competing single threaded applications, each with a different goal, are run together on a system. Although the different threads work towards the same goal, it is still important to apportion resources accordingly among the different threads such that the threads that lag the most are given more resources.

There are several different unaddressed research challenges in this space. For instance, accurately estimating how much each thread is slowed down is an important aspect of determining the amount of progress made by each thread. Once accurate metrics are developed to capture the progress of multithreaded applications, they can be leveraged to build resource allocation policies that partition resource among different threads of a multithreaded application. Furthermore, managing resources between multiple multithreaded applications is yet another important and promising research area that has not been explored much.

8.2.5 Coordinated Management of Main Memory and Storage

The primary focus of this thesis was on managing main memory and shared caches. However, the storage system is an important component that needs to be taken into account in order to build a comprehensive resource management substrate. While there has been a large body of work on storage QoS, as we describe in Section 2.9, the interactions between memory bandwidth, memory capacity and storage bandwidth have not been explored much. Our ideas on coordinated shared cache capacity and memory bandwidth management could potentially be leveraged in the context of main memory capacity and storage bandwidth. Furthermore, our observations on request service rate correlating linearly with performance could be leveraged to estimate progress and performance in the context of other resources such as the storage bandwidth.

In the past decade, there has been a proliferation of storage class non-volatile memory technologies such as flash and phase change memory. In this context, the notion of how long storage

accesses take changes. An application might potentially not need to be context switched on a page fault. Furthermore, such fast non-volatile memory technologies provide the opportunity to manage the DRAM main memory and the NVM storage system, as a single address space, as described by Meza et al. in [78]. Coordinated management of main memory and such fast storage technologies, in light of these advancements, presents new and rich opportunities. Furthermore, the coordinated management of main memory and storage also opens up opportunities for more hardware-software cooperative solutions, since both the hardware and software layers need to be involved for effective management of the main memory and storage in a coordinated manner. We believe there are several very important and intriguing challenges in this space.

8.2.6 Comprehensive Slowdown Estimation

Estimating slowdown due to contention at all resources in a system enables understanding the impact of contention at all resources in a comprehensive manner and consequently, the management of these different resources. The previous section on expanding our work to include the storage system was in this spirit. However, other resources such as the on-chip interconnect, the off-chip network should be taken into account to build a comprehensive slowdown estimation model.

Our principles on request service rate correlating with performance can potentially be used to estimate slowdown due to different shared resources. However, access characteristics and bottleneck behavior at these different resources could be different, providing ample scope for new insights and ideas in this space. Furthermore, once slowdown estimates are available, managing a large set of resources and specifically, doing do in a coordinated manner are important and challenging problems.

Bibliography

- [1] Amazon EC2. http://aws.amazon.com/ec2/pricing/.
- [2] Amazon EC2 Pricing. http://aws.amazon.com/ec2/pricing/.
- [3] Microsoft Azure. http://azure.microsoft.com/en-us/pricing/details/virtual-machines/.
- [4] *Microsoft Azure Pricing*. http://azure.microsoft.com/en-us/pricing/details/virtual-machines/.
- [5] NAS Parallel Benchmark Suite. http://www.nas.nasa.gov/publications/npb.html.
- [6] SPEC CPU2006. http://www.spec.org/spec2006.
- [7] Jung Ho Ahn, Norman Jouppi, Christos Kozyrakis, Jacob Leverich, and Robert Schreiber. Improving system energy efficiency with memory rank subsetting. ACM Transactions on Architecture and Code Optimization, March 2012.
- [8] Jung Ho Ahn, Jacob Leverich, Robert Schreiber, and Norman P. Jouppi. Multicore DIMM: an energy efficient memory module with independently controlled DRAMs. *IEEE Computer Architecture Letters*, January 2009.
- [9] Konstantinos Aisopos, Jaideep Moses, Ramesh Illikkal, Ravishankar Iyer, and Donald Newell. Pcasa: Probabilistic control-adjusted selective allocation for shared caches. In DATE, 2012.

- [10] Rachata Ausavarungnirun, Kevin Chang, Lavanya Subramanian, Gabriel Loh, and Onur Mutlu. Staged Memory Scheduling: Achieving high performance and scalability in heterogeneous systems. In *ISCA*, 2012.
- [11] Rachata Ausavarungnirun, Chris Fallin, Xiangyao Yu, Kevin Chang, Greg Nazario, Reetuparna Das, Gabriel Loh, and Onur Mutlu. Design and evaluation of hierarchical rings with deflection routing. In *SBAC-PAD*, 2014.
- [12] Jean-Loup Baer and Tien-Fu Chen. Effective hardware-based data prefetching for high-performance processors. *IEEE Transactions on Computers*, May 1995.
- [13] Elvira Baydal, Pedro Lopez, and Jose Duato. A family of mechanisms for congestion control in wormhole networks. *IEEE Transactions on Parallel and Distributed Systems*, September 2005.
- [14] Ramazan Bitirgen, Engin Ipek, and Jose Martinez. Coordinated management of multiple interacting resources in CMPs: A machine learning approach. In *MICRO*, 2008.
- [15] Burton Bloom. Space/time trade-offs in hash coding with allowable errors. *ACM Communications*, 13:422–426, July 1970.
- [16] John Bruno, Jose Brustoloni, Eran Gabber, Banu Ozden, and Abraham Silberschatz. Disk scheduling with quality of service guarantees. In *ICMCS*, 1999.
- [17] Francisco Cazorla, Peter Knijnenburg, Rizos Sakellariou, Enrique Fernandez, Alex Ramirez, and Mateo Valero. Predictable Performance in SMT Processors: Synergy between the OS and SMTs. *IEEE Transactions on Computers*, 2006.
- [18] David Chambliss, Guillermo Alvarez, Prashant Pandey, Divyesh Jadav, Jian Xu, Ram Menon, and Tzongyu Lee. Performance virtualization for large-scale storage systems. In *International Symposium on Reliable Distributed Systems*, 2003.

- [19] Jichuan Chang and Gurindar Sohi. Cooperative cache partitioning for chip multiprocessors. In *ICS*, 2007.
- [20] Kevin Chang, Rachata Ausavarungnirun, Chris Fallin, and Onur Mutlu. HAT: Heterogeneous adaptive throttling for on-chip networks. In *SBAC-PAD*, 2012.
- [21] Reetuparna Das, Rachata Ausavarungnirun, Onur Mutlu, Akhilesh Kumar, and Mani Azimi. Application-to-core mapping policies to reduce memory system interference in multi-core systems. In *HPCA*, 2013.
- [22] Reetuparna Das, Onur Mutlu, Thomas Moscibroda, and Chita Das. Application-aware prioritization mechanisms for on-chip networks. In *MICRO*, 2009.
- [23] Reetuparna Das, Onur Mutlu, Thomas Moscibroda, and Chita Das. Aergia: Exploiting packet latency slack in on-chip networks. In *ISCA*, 2010.
- [24] Alan Demers, Srinivas Keshav, and Scott Shenker. Analysis and simulation of a fair queueing algorithm. In *SIGCOMM*, 1989.
- [25] Kristof Du Bois, Stijn Eyerman, and Lieven Eeckhout. Per-thread cycle accounting in multicore processors. *ACM Transactions on Architecture and Code Optimization*, January 2013.
- [26] Eiman Ebrahimi, Chang Joo Lee, Onur Mutlu, and Yale Patt. Prefetch-aware shared resource management for multi-core systems. In *ISCA*, 2011.
- [27] Eiman Ebrahimi, Chang Joo Lee, Onur Mutlu, and Yale N. Patt. Fairness via Source Throttling: A configurable and high-performance fairness substrate for multi-core memory systems. In *ASPLOS*, 2010.
- [28] Eiman Ebrahimi, Rustam Miftakhutdinov, Chris Fallin, Chang Joo Lee, José A. Joao, Onur Mutlu, and Yale N. Patt. Parallel application memory scheduling. In *MICRO*, 2011.
- [29] David Eklov, Nikos Nikoleris, David Black-Schaffer, and Erik Hagersten. Cache pirating: Measuring the curse of the shared cache. In *ICPP*, 2011.

- [30] David Eklov, Nikos Nikoleris, David Black-Schaffer, and Erik Hagersten. Bandwidth bandit: Quantitative characterization of memory contention. In *PACT*, 2012.
- [31] David Eklov, Nikos Nikoleris, and Erik Hagersten. A software based profiling method for obtaining speedup stacks on commodity multi-cores. In *ISPASS*, 2014.
- [32] Stijn Eyerman and Lieven Eeckhout. System-level performance metrics for multiprogram workloads. *IEEE Micro*, May 2008.
- [33] Stijn Eyerman and Lieven Eeckhout. Per-thread cycle accounting in SMT processors. In *ASPLOS*, 2009.
- [34] Saugata Ghose, Hyodong Lee, and Jose Martinez. Improving memory scheduling via processor-side load criticality information. In *ISCA*, 2013.
- [35] Boris Grot, Joel Hestness, Steve Keckler, and Onur Mutlu. Kilo-noc: A heterogeneous network-on-chip architecture for scalability and service guarantees. In *ISCA*, 2011.
- [36] Boris Grot, Steve Keckler, and Onur Mutlu. Preemptive virtual clock: A flexible, efficient, and cost-effective gos scheme for networks-on-chip. In *MICRO*, 2009.
- [37] Fei Guo, Yan Solihin, Li Zhao, and Ravi Iyer. Quality of service shared cache management in chip multiprocessor architecture. *ACM Transactions on Architecture and Code Optimization*, December 2010.
- [38] Eric Hallnor and Steve Reinhardt. A fully associative software managed cache design. In *ISCA*, 2000.
- [39] Andrew Herdrich, Ramesh Illikkal, Ravi Iyer, Don Newell, Vineet Chadha, and Jaideep Moses. Rate-based QoS techniques for cache/memory in CMP platforms. In *ICS*, 2009.
- [40] Intel. First the tick, now the tock: Next generation Intel microarchitecure (Nehalem). *Intel Technical White Paper*, 2008.

- [41] Engin Ipek, Onur Mutlu, José Martínez, and Rich Caruana. Self-optimizing memory controllers: A reinforcement learning approach. In *ISCA*, 2008.
- [42] Canturk Isci and Margaret Martonosi. Identifying program power phase behavior using power vectors. In *WWC*, 2003.
- [43] Ravi Iyer. CQoS: A framework for enabling QoS in shared caches of CMP platforms. In *ICS*, 2004.
- [44] Ravi Iyer, Li Zhao, Fei Guo, Ramesh Illikkal, Srihari Makineni, Don Newell, Yan Solihin, Lisa Hsu, and Steve Reinhardt. QoS policies and architecture for cache/memory in CMP platforms. In SIGMETRICS, 2007.
- [45] Aamer Jaleel, William Hasenplaugh, Moinuddin Qureshi, Julien Sebot, Simon Steely, Jr., and Joel Emer. Adaptive insertion policies for managing shared caches. In *PACT*, 2008.
- [46] Aamer Jaleel, Kevin Theobald, Simon Steely, Jr., and Joel Emer. High performance cache replacement using re-reference interval prediction. In *ISCA*, 2010.
- [47] JEDEC. DDR3 SDRAM STANDARD. http://www.jedec.org/standards-documents/docs/jesd-79-3d, 2010.
- [48] JEDEC. DDR3 SDRAM STANDARD, 2010.
- [49] JEDEC. DDR4 SDRAM STANDARD, 2012.
- [50] Min Kyu Jeong, Doe Hyun Yoon, Dam Sunwoo, Mike Sullivan, Ikhwan Lee, and Mattan Erez. Balancing DRAM locality and parallelism in shared memory CMP systems. In *HPCA*, 2012.
- [51] Teresa Johnson, Daniel Connors, Matthew Merten, and Wen-mei Hwu. Run-time cache bypassing. *IEEE Transactions on Computers*, December 1999.

- [52] Magnus Karlsson, Christos Karamanolis, and Xiaoyun Zhu. Triage: Performance differentiation for storage systems using adaptive control. *Transactions on Storage*, November 2005.
- [53] Dimitris Kaseridis, Jeffrey Stuecheli, and Lizy Kurian John. Minimalist open-page: A DRAM page-mode scheduling policy for the many-core era. In *MICRO*, 2011.
- [54] Harshad Kasture and Daniel Sanchez. Ubik: Efficient cache sharing with strict qos for latency-critical workloads. In *ASPLOS*, 2014.
- [55] Onur Kayiran, Nachiappan Chidambaram Nachiappan, Adwait Jog, Rachata Ausavarungnirun, Mahmut Kandemir, Gabriel Loh, Onur Mutlu, and Chita Das. Managing GPU concurrency in heterogeneous architectures. In MICRO, 2014.
- [56] Georgios Keramidas, Pavlos Petoumenos, and Stefanos Kaxiras. Cache replacement based on reuse-distance prediction. In *ICCD*, 2007.
- [57] Hyoseung Kim, Dionisio de Niz, Bjorn Andersson, Mark Klein, Onur Mutlu, and Raj Rajkumar. Bounding memory interference delay in cots-based multi-core systems. In RTAS, 2014.
- [58] Jae Kim and Andrew Chien. Rotating combined queueing (rcq): Bandwidth and latency guarantees in low-cost, high-performance networks. In *ISCA*, 1996.
- [59] Seongbeom Kim, Dhruba Chandra, and Yan Solihin. Fair cache sharing and partitioning in a chip multiprocessor architecture. In *PACT*, 2004.
- [60] Yoongu Kim, Dongsu Han, Onur Mutlu, and Mor Harchol-Balter. ATLAS: A scalable and high-performance scheduling algorithm for multiple memory controllers. In *HPCA*, 2010.
- [61] Yoongu Kim, Michael Papamichael, Onur Mutlu, and Mor Harchol-Balter. Thread Cluster Memory Scheduling: Exploiting Differences in Memory Access Behavior. In MICRO, 2010.

- [62] Yoongu Kim, Vivek Seshadri, Donghyuk Lee, Jamie Liu, and Onur Mutlu. A case for exploiting subarray-level parallelism (SALP) in DRAM. In *ISCA*, 2012.
- [63] Chang Joo Lee, Onur Mutlu, Veynu Narasiman, and Yale Patt. Prefetch-aware dram controllers. In *MICRO*, 2008.
- [64] Chang Joo Lee, Veynu Narasiman, Eiman Ebrahimi, Onur Mutlu, and Yale Patt. Dramaware last-level cache writeback: Reducing write-caused interference in memory systems. TR-HPS-2010-002, April 2010.
- [65] Chang Joo Lee, Veynu Narasiman, Onur Mutlu, and Yale N. Patt. Improving memory bank-level parallelism in the presence of prefetching. In *MICRO*, 2009.
- [66] Donghyuk Lee, Yoongu Kim, Vivek Seshadri, Jamie Liu, Lavanya Subramanian, and Onur Mutlu. Tiered-latency DRAM: A low latency and low cost DRAM architecture. HPCA, 2013.
- [67] Donghyuk Lee, Kim Yoongu, Gennady Pekhimenko, Samira Khan, Vivek Seshadri, Kevin Chang, and Onur Mutlu. Adaptive-latency DRAM: Optimizing DRAM timing for the common-case. In *HPCA*, 2015.
- [68] Jae Lee, Man Cheuk Ng, and Krste Asanovic. Globally-synchronized frames for guaranteed quality-of-service in on-chip networks. In *ISCA*, 2008.
- [69] Yang Li, Jongmoo Choi, Jin Sun, Saugata Ghose, Hui Wang, Justin Meza, Jinglei Ren, and Onur Mutlu. Managing hybrid main memories with a page-utility driven performance model. 2015, arXiv:1507.03303.
- [70] Jamie Liu, Ben Jaiyen, Richard Veras, and Onur Mutlu. Raidr: Retention-aware intelligent dram refresh. In *ISCA*, 2012.

- [71] Lei Liu, Zehan Cui, Mingjie Xing, Yungang Bao, Mingyu Chen, and Chengyong Wu. A software memory partition approach for eliminating bank-level interference in multicore systems. In *PACT*, 2012.
- [72] Ming Liu and Tao Li. Optimizing virtual machine consolidation performance on numa server architecture for cloud workloads. In *ISCA*, 2014.
- [73] Chi-Keung Luk, Robert Cohn, Robert Muth, Harish Patil, Artur Klauser, Geoff Lowney, Steven Wallace, Vijay Janapa Reddi, and Kim Hazelwood. Pin: Building customized program analysis tools with dynamic instrumentation. In *PLDI*, 2005.
- [74] Christopher Lumb, Arif Merchant, and Guillermo Alvarez. Virtual storage devices with performance guarantees. In *FAST*, 2003.
- [75] Kun Luo, Jayanth Gummaraju, and Manoj Franklin. Balancing thoughput and fairness in SMT processors. In *ISPASS*, 2001.
- [76] Carlos Luque, Miquel Moreto, Francisco J. Cazorla, Roberto Gioiosa, Alper Buyukto-sunoglu, and Mateo Valero. CPU accounting in CMP processors. *IEEE CAL*, 2009.
- [77] Jason Mars, Lingjia Tang, Robert Hundt, Kevin Skadron, and Mary Lou Soffa. Bubble-Up: Increasing utilization in modern warehouse scale computers via sensible co-locations. In MICRO, 2011.
- [78] Justin Meza, Yixin Luo, Samira Khan, Jishen Zhao, Yuan Xie, and Onur Mutlu. A case for efficient hardware-software cooperative management of storage and memory. In WEED, 2013.
- [79] Micron. 4Gb DDR3 SDRAM.
- [80] Micron. Verilog: DDR3 SDRAM Verilog model.
- [81] Anastasio Molano, Kanaka Juvva, and Raj Rajkumar. Real-time filesystems. guaranteeing timing constraints for disk accesses in rt-mach. In *RTSS*, 1997.

- [82] Thomas Moscibroda and Onur Mutlu. Memory performance attacks: Denial of memory service in multi-core systems. In *USENIX Security*, 2007.
- [83] Thomas Moscibroda and Onur Mutlu. Distributed order scheduling and its application to multi-core DRAM controllers. In *PODC*, 2008.
- [84] Sai Prashanth Muralidhara, Lavanya Subramanian, Onur Mutlu, Mahmut Kandemir, and Thomas Moscibroda. Reducing memory interference in multicore systems via applicationaware memory channel partitioning. In *MICRO*, 2011.
- [85] Onur Mutlu, Justin Meza, and Lavanya Subramanian. The main memory system: Challenges and opportunities. *Communications of the KIISE*, 2015.
- [86] Onur Mutlu and Thomas Moscibroda. Stall-time fair memory access scheduling for chip multiprocessors. In *MICRO*, 2007.
- [87] Onur Mutlu and Thomas Moscibroda. Parallelism-aware batch scheduling: Enhancing both performance and fairness of shared DRAM systems. In *ISCA*, 2008.
- [88] Onur Mutlu and Lavanya Subramanian. Research problems and opportunities in memory systems. *Superfri*, 2015.
- [89] Kyle Nesbit, Nidhi Aggarwal, James Laudon, and James Smith. Fair queuing memory systems. In *MICRO*, 2006.
- [90] George Nychis, Chris Fallin, Thomas Moscibroda, and Onur Mutlu. Next generation onchip networks: What kind of congestion control do we need? In *HotNets*, 2010.
- [91] George Nychis, Chris Fallin, Thomas Moscibroda, and Onur Mutlu. On-chip networks from a networking perspective: Congestion and scalability in many-core interconnects. In *SIGCOMM*, 2012.

- [92] Harish Patil, Robert Cohn, Mark Charney, Rajiv Kapoor, Andrew Sun, and Anand Karunanidhi. Pinpointing representative portions of large Intel Itanium programs with dynamic instrumentation. In *MICRO*, 2004.
- [93] David Petrou, John Milford, and Garth Gibson. Implementing lottery scheduling: Matching the specializations in traditional schedulers. In *USENIX ATEC*, 1999.
- [94] Thomas Piquet, Olivier Rochecouste, and André Seznec. Exploiting single-usage for effective memory management. In *ACSAC*, 2007.
- [95] Moinuddin Qureshi and Yale Patt. Utility-based cache partitioning: A low-overhead, high-performance, runtime mechanism to partition shared caches. In *MICRO*, 2006.
- [96] Jia Rao, Kun Wang, Xiaobo Zhou, and Cheng-Zhong Xu. Optimizing virtual machine scheduling in numa multicore systems. In *HPCA*, 2013.
- [97] Scott Rixner, William Dally, Ujval Kapasi, Peter Mattson, and John Owens. Memory access scheduling. In *ISCA*, 2000.
- [98] Paul Rosenfeld, Elliott Cooper-Balis, and Bruce Jacob. DRAMSim2: A cycle accurate memory system simulator. *IEEE Computer Architecture Letters*, January 2011.
- [99] Daniel Sanchez and Christos Kozyrakis. The ZCache: Decoupling ways and associativity. In *MICRO*, 2010.
- [100] Vivek Seshadri, Abhishek Bhowmick, Onur Mutlu, Phillip B. Gibbons, Michael A. Kozuch, and Todd C. Mowry. The dirty-block index. In *ISCA*, 2014.
- [101] Vivek Seshadri, Onur Mutlu, Michael Kozuch, and Todd Mowry. The evicted-address filter: A unified mechanism to address both cache pollution and thrashing. In *PACT*, 2012.
- [102] Prashant Shenoy and Harrick Vin. Cello: A disk scheduling framework for next generation operating systems. Technical Report CS-TR-97-27, University of Texas at Austin, 1998.

- [103] Timothy Sherwood, Erez Perelman, Greg Hamerly, and Brad Calder. Automatically characterizing large scale program behavior. In *ASPLOS*, 2002.
- [104] Allan Snavely and Dean Tullsen. Symbiotic jobscheduling for a simultaneous multithreaded processor. In *ASPLOS*, 2000.
- [105] Ion Stoica, Scott Shenker, and Hui Zhang. Core-stateless fair queueing: A scalable architecture to approximate fair bandwidth allocations in high-speed networks. *IEEE/ACM Transactions on Networking*, February 2003.
- [106] Harold Stone, John Turek, and Joel Wolf. Optimal partitioning of cache memory. *IEEE Transactions on Computers*, September 1992.
- [107] Jeffrey Stuecheli, Dimitris Kaseridis, David Daly, Hillery C. Hunter, and Lizy K. John. The virtual write queue: coordinating dram and last-level cache policies. In *ISCA*, 2010.
- [108] Lavanya Subramanian, Donghyuk Lee, Vivek Seshadri, Harsha Rastogi, and Onur Mutlu. The blacklisting memory scheduler: Achieving high performance and fairness at low cost. In *ICCD*, 2014.
- [109] Lavanya Subramanian, Donghyuk Lee, Vivek Seshadri, Harsha Rastogi, and Onur Mutlu. The blacklisting memory scheduler: Balancing performance, fairness and complexity. 2015, arXiv:abs/1504.00390.
- [110] Lavanya Subramanian, Vivek Seshadri, Arnab Ghosh, Samira Khan, and Onur Mutlu. The application slowdown model: Quantifying and controlling the impact of inter-application interference at shared caches and main memory. *SAFARI Technical Report*, 2015.
- [111] Lavanya Subramanian, Vivek Seshadri, Yoongu Kim, Ben Jaiyen, and Onur Mutlu. MISE: Providing performance predictability and improving fairness in shared main memory systems. In *HPCA*, 2013.

- [112] Lingjia Tang, Jason Mars, Neil Vachharajani, Robert Hundt, and Mary Lou Soffa. The impact of memory subsystem resource sharing on datacenter applications. In *ISCA*, 2011.
- [113] Mithuna Thottethodi, Alvin Lebeck, and Shubhendu Mukherjee. Self-tuned congestion control for multiprocessor networks. In *HPCA*, 2001.
- [114] Hiroyuki Usui, Lavanya Subramanian, Kevin Chang, and Onur Mutlu. SQUASH: Simple qos-aware high-performance memory scheduler for heterogeneous systems with hardware accelerators. *SAFARI Technical Report No. 2015-003*, March 2015.
- [115] Hans Vandierendonck and Andre Seznec. Fairness metrics for multi-threaded processors. *IEEE Computer Architecture Letters*, February 2011.
- [116] Matthew Wachs, Michael Abd-El-Malek, Eno Thereska, and Gregory R. Ganger. Argon: performance insulation for shared storage servers. In *FAST*, 2007.
- [117] Carl Waldspurger and William Weihl. Lottery scheduling: Flexible proportional-share resource management. In *OSDI*, 1994.
- [118] Hui Wang, Canturk Isci, Lavanya Subramanian, Jongmoo Choi, Depei Qian, and Onur Mutlu. A-DRM: Architecture-aware distributed resource management of virtualized clusters. In VEE, 2015.
- [119] Xiaodong Wang and Jose Martinez. XChange: Scalable dynamic multi-resource allocation in multicore architectures. In *HPCA*, 2015.
- [120] Theodore M. Wong, Richard A. Golding, Caixue Lin, and Ralph A. Becker-Szendy. Zygaria: Storage performance as a managed resource. In *RTAS*, 2006.
- [121] Carole-Jean Wu, Aamer Jaleel, Will Hasenplaugh, Margaret Martonosi, Simon Steely Jr., and Joel Emer. SHIP: Signature-based hit predictor for high performance caching. In *MI-CRO*, 2011.

- [122] Mingli Xie, Dong Tong, Kan Huang, and Xu Cheng. Improving system throughput and fairness simultaneously in shared memory CMP systems via dynamic bank partitioning. In *HPCA*, 2014.
- [123] Hailong Yang, Alex Breslow, Jason Mars, and Lingjia Tang. Bubble-flux: Precise online qos management for increased utilization in warehouse scale computers. In *ISCA*, 2013.
- [124] George Yuan, Ali Bakhoda, and Tor Aamodt. Complexity effective memory access scheduling for many-core accelerator architectures. In *MICRO*, 2009.
- [125] Lixia Zhang. Virtual clock: A new traffic control algorithm for packet switching networks. In *SIGCOMM*, 1990.
- [126] Jishen Zhao, Onur Mutlu, and Yuan Xie. FIRM: Fair and high-performance memory control for persistent memory systems. In *MICRO*, 2014.
- [127] Hongzhong Zheng, Jiang Lin, Zhao Zhang, Eugene Gorbatov, Howard David, and Zhichun Zhu. Mini-rank: Adaptive DRAM architecture for improving memory power efficiency. In MICRO, 2008.
- [128] Sergey Zhuravlev, Sergey Blagodurov, and Alexandra Fedorova. Addressing shared resource contention in multicore processors via scheduling. In *ASPLOS*, 2010.
- [129] William Zuravleff and Timothy Robinson. Controller for a synchronous DRAM that maximizes throughput by allowing memory requests and commands to be issued out of order. Patent 5630096, 1997.